Search for Higgs boson production in oppositely charged dilepton and missing energy events in $p\bar{p}$ collisions at $\sqrt{s} = 1.96$ TeV

V. M. Abazov,³² B. Abbott,⁶⁹ B. S. Acharya,²⁶ M. Adams,⁴⁶ T. Adams,⁴⁴ G. D. Alexeev,³² G. Alkhazov,³⁶ A. Alton,^{58,*} G. Alverson,⁵⁷ A. Askew,⁴⁴ S. Atkins,⁵⁵ K. Augsten,⁷ C. Avila,⁵ F. Badaud,¹⁰ L. Bagby,⁴⁵ B. Baldin,⁴⁵ D. V. Bandurin,⁴⁴ C. Alverson, A. Askew, S. Atkins, K. Augsteil, C. Avita, F. Badadd, E. Bagoy, B. Baldill, D. V. Baldulli, S. Banerjee,²⁶ E. Barberis,⁵⁷ P. Baringer,⁵³ J. F. Bartlett,⁴⁵ U. Bassler,¹⁵ V. Bazterra,⁴⁶ A. Bean,⁵³ M. Begalli,²
L. Bellantoni,⁴⁵ S. B. Beri,²⁴ G. Bernardi,¹⁴ R. Bernhard,¹⁹ I. Bertram,³⁹ M. Besançon,¹⁵ R. Beuselinck,⁴⁰ P. C. Bhat,⁴⁵ S. Bhatia,⁶⁰ V. Bhatnagar,²⁴ G. Blazey,⁴⁷ S. Blessing,⁴⁴ K. Bloom,⁶¹ A. Boehnlein,⁴⁵ D. Boline,⁶⁶ E. E. Boos,³⁴ G. Borissov,³⁹ T. Bose,⁵⁶ A. Brandt,⁷² O. Brandt,²⁰ R. Brock,⁵⁹ A. Bross,⁴⁵ D. Brown,¹⁴ J. Brown,¹⁴ X. B. Bu,⁴⁵ M. Buehler,⁴⁵ V. Buescher,²¹ V. Bunichev,³⁴ S. Burdin,^{39,†} C. P. Buszello,³⁸ E. Camacho-Pérez,²⁹ B. C. K. Casey,⁴⁵ H. Castilla-Valdez,²⁹ S. Caughron,⁵⁹ S. Chakrabarti,⁶⁶ D. Chakraborty,⁴⁷ K. M. Chan,⁵¹ A. Chandra,⁷⁴ E. Chapon,¹⁵ G. Chen,⁵³ S. Chevalier-Théry,¹⁵ D. K. Cho,⁷¹ S. W. Cho,²⁸ S. Choi,²⁸ B. Choudhary,²⁵ S. Cihangir,⁴⁵ D. Claes,⁶¹ J. Clutter,⁵³ M. Cooke,⁴⁵ W. E. Cooper,⁴⁵ M. Corcoran,⁷⁴ F. Couderc,¹⁵ M.-C. Cousinou,¹² A. Croc,¹⁵ D. Cutts,⁷¹ A. Das,⁴² G. Davies,⁴⁰ S. J. de Jong,^{30,31} E. De La Cruz-Burelo,²⁹ F. Déliot,¹⁵ R. Demina,⁶⁵ D. Denisov,⁴⁵ S. P. Denisov,³⁵ S. Desai,⁴⁵ C. Deterre,¹⁵ K. DeVaughan,⁶¹ H. T. Diehl,⁴⁵ M. Diesburg,⁴⁵ P. F. Ding,⁴¹ A. Dominguez,⁶¹ A. Dubey,²⁵ L. V. Dudko,³⁴ D. Duggan,⁶² A. Duperrin,¹² S. Dutt,²⁴ A. Dyshkant,⁴⁷ M. Eads,⁶¹ D. Edmunds,⁵⁹ J. Ellison,⁴³ V. D. Elvira,⁴⁵ Y. Enari,¹⁴ H. Evans,⁴⁹ A. Evdokimov,⁶⁷ V. N. Evdokimov,³⁵ G. Facini,⁵⁷ A. Fauré,¹⁵ L. Feng,⁴⁷ T. Ferbel,⁶⁵ F. Fiedler,²¹ F. Filthaut,^{30,31} W. Fisher,⁵⁹ H. E. Fisk,⁴⁵ M. Fortner,⁴⁷ H. Fox,³⁹ S. Fuess,⁴⁵ A. Garcia-Bellido,⁶⁵ J. A. García-González,²⁹ G. A. García-Guerra,^{29,‡} V. Gavrilov,³³ P. Gay,¹⁰ W. Geng,^{12,59} D. Gerbaudo,⁶³ C. E. Gerber,⁴⁶ Y. Gershtein,⁶² G. Ginther,^{45,65} G. Golovanov,³² A. Goussiou,⁷⁶ P. D. Grannis,⁶⁶ S. Greder,¹⁶ H. Greenlee,⁴⁵ G. Grenier,¹⁷ Ph. Gris,¹⁰ J.-F. Grivaz,¹³ A. Grohsjean,^{15,§} S. Grünendahl,⁴⁵ M. W. Grünewald,²⁷ T. Guillemin,¹³ G. Gutierrez,⁴⁵ P. Gutierrez,⁶⁹ S. Hagopian,⁴⁴ J. Haley,⁵⁷ L. Han,⁴ K. Harder,⁴¹ A. Harel,⁶⁵ J. M. Hauptman,⁵² J. Hays,⁴⁰ T. Head,⁴¹ T. Hebbeker,¹⁸ D. Hedin,⁴⁷ H. Hegab,⁷⁰ A. P. Heinson,⁴³ U. Heintz,⁷¹ C. Hensel,²⁰ I. Heredia-De La Cruz,²⁹ K. Herner,⁵⁸ G. Hesketh,^{41,¶} M. D. Hildreth,⁵¹ R. Hirosky,⁷⁵ T. Hoang,⁴⁴ J. D. Hobbs,⁶⁶ B. Hoeneisen,⁹ J. Hogan,⁷⁴ M. Hohlfeld,²¹ I. Howley,⁷² Z. Hubacek,^{7,15} V. Hynek,⁷ I. Iashvili,⁶⁴ Y. Ilchenko,⁷³ R. Illingworth,⁴⁵ A. S. Ito,⁴⁵ S. Jabeen,⁷¹ M. Jaffré,¹³ A. Jayasinghe,⁶⁹ M. S. Jeong,²⁸ R. Jesik,⁴⁰ K. Johns,⁴² E. Johnson,⁵⁹ M. Johnson,⁴⁵ A. Jonckheere,⁴⁵ P. Jonsson,⁴⁰ J. Joshi,⁴³ A. W. Jung,⁴⁵ A. Juste,³⁷ K. Kaadze,⁵⁴ E. Kajfasz,¹² D. Karmanov,³⁴ P. A. Kasper,⁴⁵ I. Katsanos,⁶¹ R. Kehoe,⁷³ S. Kermiche,¹² N. Khalatyan,⁴⁵ A. Khanov,⁷⁰ A. Kharchilava,⁶⁴ Y. N. Kharzheev,³² I. Kiselevich,³³ J. M. Kohli,²⁴ A. V. Kozelov,³⁵ J. Kraus,⁶⁰ S. Kulikov,³⁵ A. Kumar,⁶⁴ A. Kupco,⁸ T. Kurča,¹⁷ V. A. Kuzmin,³⁴ S. Lammers,⁴⁹ G. Landsberg,⁷¹ P. Lebrun,¹⁷ H. S. Lee,²⁸ S. W. Lee,⁵² W. M. Lee,⁴⁵ X. Lei,⁴² J. Lellouch,¹⁴ H. Li,¹¹ L. Li,⁴³ Q. Z. Li,⁴⁵ J. K. Lim,²⁸ D. Lincoln,⁴⁵ J. Linnemann,⁵⁹ V. V. Lipaev,³⁵ R. Lipton,⁴⁵ H. Liu,⁷³ Y. Liu,⁴ A. Lobodenko,³⁶ M. Lokajicek,⁸ R. Lopes de Sa,⁶⁶ H. J. Lubatti,⁷⁶ R. Luna-Garcia,^{29,**} A. L. Lyon,⁴⁵ A. K. A. Maciel,¹ R. Madar,¹⁵ R. Magaña-Villalba,²⁹ S. Malik,⁶¹ V. L. Malyshev,³² Y. Maravin,⁵⁴ J. Martínez-Ortega,²⁹ R. McCarthy,⁶⁶ C. L. McGivern,⁴¹ M. M. Meijer,^{30,31} A. Melnitchouk,⁶⁰ D. Menezes,⁴⁷ P. G. Mercadante,³ M. Merkin,³⁴ A. Meyer,¹⁸ J. Meyer,²⁰ F. Miconi,¹⁶ N. K. Mondal,²⁶ M. Mulhearn,⁷⁵ E. Nagy,¹² M. Naimuddin,²⁵ M. Narain,⁷¹ R. Nayyar,⁴² H. A. Neal,⁵⁸ J. P. Negret,⁵ P. Neustroev,³⁶ T. Nunnemann,²² J. Orduna,⁷⁴ N. Osman,¹² J. Osta,⁵¹ M. Padilla,⁴³ A. Pal,⁷² N. Parashar,⁵⁰ V. Parihar,⁷¹ S. K. Park,²⁸ R. Partridge,^{71,∥} N. Parua,⁴⁹ A. Patwa,⁶⁷ B. Penning,⁴⁵ M. Perfilov,³⁴ Y. Peters,⁴¹ K. Petridis,⁴¹ G. Petrillo,⁶⁵ P. Pétroff,¹³ M.-A. Pleier,⁶⁷ P. L. M. Podesta-Lerma,^{29,††} V. M. Podstavkov,⁴⁵ A. V. Popov,³⁵ M. Prewitt,⁷⁴ D. Price,⁴⁹ N. Prokopenko,³⁵ J. Qian,⁵⁸ A. Quadt,²⁰ B. Quinn,⁶⁰ M. S. Rangel,¹ K. Ranjan,²⁵ P. N. Ratoff,³⁹ I. Razumov,³⁵ P. Renkel,⁷³ I. Ripp-Baudot,¹⁶ F. Rizatdinova,⁷⁰ M. Rominsky,⁴⁵ A. Ross,³⁹ C. Royon,¹⁵ P. Rubinov,⁴⁵ R. Ruchti,⁵¹ G. Sajot,¹¹ P. Salcido,⁴⁷ A. Sánchez-Hernández,²⁹ M. P. Sanders,²² A. S. Santos,^{1,‡‡} G. Savage,⁴⁵ L. Sawyer,⁵⁵ T. Scanlon,⁴⁰ R. D. Schamberger,⁶⁶ Y. Scheglov,³⁶ H. Schellman,⁴⁸ S. Schlobohm,⁷⁶ C. Schwanenberger,⁴¹ R. Schwienhorst,⁵⁹ J. Sekaric,⁵³ H. Severini,⁶⁹ E. Shabalina,²⁰ V. Shary,¹⁵ S. Shaw,⁵⁹ A. A. Shchukin,³⁵ R. K. Shivpuri,²⁵ V. Simak,⁷ P. Skubic,⁶⁹ P. Slattery,⁶⁵ D. Smirnov,⁵¹ K. J. Smith,⁶⁴ G. R. Snow,⁶¹ J. Snow,⁶⁸ S. Snyder,⁶⁷ S. Söldner-Rembold,⁴¹ L. Sonnenschein,¹⁸ K. Soustruznik,⁶ J. Stark,¹¹ D. A. Stoyanova,³⁵ M. Strauss,⁶⁹ L. Suter,⁴¹ P. Svoisky,⁶⁹ M. Takahashi,⁴¹ M. Titov,¹⁵ V. V. Tokmenin,³² Y.-T. Tsai,⁶⁵ K. Tschann-Grimm,⁶⁶ D. Tsybychev,⁶⁶ B. Tuchming,¹⁵ C. Tully,⁶³ L. Uvarov,³⁶ S. Uvarov,³⁶ S. Uzunyan,⁴⁷ R. Van Kooten,⁴⁹ W. M. van Leeuwen,³⁰ N. Varelas,⁴⁶ E. W. Varnes,⁴² I. A. Vasilyev,³⁵ P. Verdier,¹⁷ A. Y. Verkheev,³² L. S. Vertogradov,³² M. Verzocchi,⁴⁵ M. Vesterinen,⁴¹ D. Vilanova,¹⁵ P. Vokac,⁷ H. D. Wahl,⁴⁴ M. H. L. S. Wang,⁴⁵ J. Warchol,⁵¹ G. Watts,⁷⁶ M. Wayne,⁵¹ J. Weichert,²¹ L. Welty-Rieger,⁴⁸ A. White,⁷² D. Wicke,²³ M. R. J. Williams,³⁹ G. W. Wilson,⁵³ M. Wobisch,⁵⁵ D. R. Wood,⁵⁷ T. R. Wyatt,⁴¹ Y. Xie,⁴⁵ R. Yamada,⁴⁵ S. Yang,⁴ W.-C. Yang,⁴¹ T. Yasuda,⁴⁵ Y. A. Yatsunenko,³² W. Ye,⁶⁶ Z. Ye,⁴⁵ H. Yin,⁴⁵ K. Yip,⁶⁷

S. W. Youn,⁴⁵ J. M. Yu,⁵⁸ J. Zennamo,⁶⁴ T. Zhao,⁷⁶ T. G. Zhao,⁴¹ B. Zhou,⁵⁸ J. Zhu,⁵⁸ M. Zielinski,⁶⁵ D. Zieminska,⁴⁹ and L. Zivkovic⁷¹

(The D0 Collaboration)

¹LAFEX, Centro Brasileiro de Pesquisas Físicas, Rio de Janeiro, Brazil ²Universidade do Estado do Rio de Janeiro, Rio de Janeiro, Brazil ³Universidade Federal do ABC, Santo André, Brazil ⁴University of Science and Technology of China, Hefei, People's Republic of China ⁵Universidad de los Andes, Bogotá, Colombia ⁶Charles University, Faculty of Mathematics and Physics, Center for Particle Physics, Prague, Czech Republic ⁷Czech Technical University in Prague, Prague, Czech Republic ⁸Center for Particle Physics, Institute of Physics, Academy of Sciences of the Czech Republic, Prague, Czech Republic ⁹Universidad San Francisco de Quito, Quito, Ecuador ¹⁰LPC, Université Blaise Pascal, CNRS/IN2P3, Clermont, France ¹¹LPSC, Université Joseph Fourier Grenoble 1, CNRS/IN2P3, Institut National Polytechnique de Grenoble, Grenoble, France ¹²CPPM, Aix-Marseille Université, CNRS/IN2P3, Marseille, France ¹³LAL, Université Paris-Sud, CNRS/IN2P3, Orsay, France ¹⁴LPNHE, Universités Paris VI and VII, CNRS/IN2P3, Paris, France ¹⁵CEA, Irfu, SPP, Saclay, France ¹⁶IPHC, Université de Strasbourg, CNRS/IN2P3, Strasbourg, France ¹⁷IPNL, Université Lyon 1, CNRS/IN2P3, Villeurbanne, France and Université de Lyon, Lyon, France ¹⁸III. Physikalisches Institut A, RWTH Aachen University, Aachen, Germany ¹⁹Physikalisches Institut, Universität Freiburg, Freiburg, Germany ²⁰II. Physikalisches Institut, Georg-August-Universität Göttingen, Göttingen, Germany ²¹Institut für Physik, Universität Mainz, Mainz, Germany ²²Ludwig-Maximilians-Universität München, München, Germany ²³Fachbereich Physik, Bergische Universität Wuppertal, Wuppertal, Germany ²⁴Panjab University, Chandigarh, India ²⁵Delhi University, Delhi, India ²⁶Tata Institute of Fundamental Research, Mumbai, India ²⁷University College Dublin, Dublin, Ireland ²⁸Korea Detector Laboratory, Korea University, Seoul, Korea ²⁹CINVESTAV, Mexico City, Mexico ³⁰Nikhef, Science Park, Amsterdam, Netherlands ³¹Radboud University Nijmegen, Nijmegen, Netherlands ³²Joint Institute for Nuclear Research, Dubna, Russia ³³Institute for Theoretical and Experimental Physics, Moscow, Russia ³⁴Moscow State University, Moscow, Russia ³⁵Institute for High Energy Physics, Protvino, Russia ³⁶Petersburg Nuclear Physics Institute, St. Petersburg, Russia ³⁷Institució Catalana de Recerca i Estudis Avançats (ICREA) and Institut de Física d'Altes Energies (IFAE), Barcelona, Spain ³⁸Uppsala University, Uppsala, Sweden ³⁹Lancaster University, Lancaster LA1 4YB, United Kingdom ⁴⁰Imperial College London, London SW7 2AZ, United Kingdom ⁴¹The University of Manchester, Manchester M13 9PL, United Kingdom ⁴²University of Arizona, Tucson, Arizona 85721, USA ⁴³University of California Riverside, Riverside, California 92521, USA ⁴⁴Florida State University. Tallahassee, Florida 32306, USA ⁴⁵Fermi National Accelerator Laboratory, Batavia, Illinois 60510, USA ⁴⁶University of Illinois at Chicago, Chicago, Illinois 60607, USA ⁴⁷Northern Illinois University, DeKalb, Illinois 60115, USA ⁴⁸Northwestern University, Evanston, Illinois 60208, USA ⁴⁹Indiana University, Bloomington, Indiana 47405, USA ⁵⁰Purdue University Calumet, Hammond, Indiana 46323, USA ⁵¹University of Notre Dame, Notre Dame, Indiana 46556, USA ⁵²Iowa State University, Ames, Iowa 50011, USA ⁵³University of Kansas, Lawrence, Kansas 66045, USA

⁵⁴Kansas State University, Manhattan, Kansas 66506, USA ⁵⁵Louisiana Tech University, Ruston, Louisiana 71272, USA ⁵⁶Boston University, Boston, Massachusetts 02215, USA ⁵⁷Northeastern University, Boston, Massachusetts 02115, USA ⁵⁸University of Michigan, Ann Arbor, Michigan 48109, USA ⁵⁹Michigan State University, East Lansing, Michigan 48824, USA ⁶⁰University of Mississippi, University, Mississippi 38677, USA ⁶¹University of Nebraska, Lincoln, Nebraska 68588, USA ⁶²Rutgers University, Piscataway, New Jersey 08855, USA ⁶³Princeton University, Princeton, New Jersey 08544, USA ⁶⁴State University of New York, Buffalo, New York 14260, USA ⁶⁵University of Rochester, Rochester, New York 14627, USA ⁶⁶State University of New York, Stony Brook, New York 11794, USA ⁶⁷Brookhaven National Laboratory, Upton, New York 11973, USA ⁶⁸Langston University, Langston, Oklahoma 73050, USA ⁶⁹University of Oklahoma, Norman, Oklahoma 73019, USA ⁷⁰Oklahoma State University, Stillwater, Oklahoma 74078, USA ⁷¹Brown University, Providence, Rhode Island 02912, USA ⁷²University of Texas, Arlington, Texas 76019, USA ⁷³Southern Methodist University, Dallas, Texas 75275, USA ⁷⁴Rice University, Houston, Texas 77005, USA ⁷⁵University of Virginia, Charlottesville, Virginia 22901, USA ⁷⁶University of Washington, Seattle, Washington 98195, USA (Received 5 July 2012; published 20 August 2012)

We present a search for the standard model Higgs boson using events with two oppositely charged leptons and large missing transverse energy as expected in $H \rightarrow WW$ decays. The events are selected from data corresponding to 8.6 fb⁻¹ of integrated luminosity in $p\bar{p}$ collisions at $\sqrt{s} = 1.96$ TeV collected with the D0 detector at the Fermilab Tevatron Collider. No significant excess above the standard model background expectation in the Higgs boson mass range this search is sensitive to is observed, and upper limits on the Higgs boson production cross section are derived.

DOI: 10.1103/PhysRevD.86.032010

PACS numbers: 14.80.Bn, 13.85.Qk, 13.85.Rm

I. INTRODUCTION

In the standard model (SM), the Higgs boson appears during the spontaneous breaking of the electroweak symmetry $SU(2) \times U(1)$ that is responsible for the generation of the masses of the W and Z bosons. Although the SM requires the existence of this neutral scalar particle, its mass (M_H) is a free parameter. Direct searches at the CERN e^+e^- collider (LEP) yield a lower limit of $M_H > 114.4$ GeV [1] at the 95% C.L. Precision electroweak data yields, including the latest W boson mass requirements from CDF [2] and D0 [3], constrain the mass of a SM Higgs boson to $M_H < 152$ GeV [4] at 95% C.L.

In this article, we present a search for the SM Higgs boson in final states containing two oppositely charged leptons ($\ell \ell' = e\mu$, ee, or $\mu \mu$, where small contributions from leptonic τ decays are also included) and missing transverse energy $(\not E_T)$, using 8.6 fb⁻¹ of $p\bar{p}$ collisions collected with the D0 detector [5] at the Fermilab Tevatron Collider. These three leptonic final states are combined to produce a result that supersedes our previously published search for Higgs boson production in the oppositely charged dilepton and missing transverse energy final state based on data corresponding to an integrated luminosity of 5.4 fb⁻¹ [6]. A similar search was published by the CDF Collaboration at the Tevatron using 4.8 fb^{-1} of integrated luminosity [7] and by the ATLAS and CMS Collaborations at the CERN Large Hadron Collider (LHC) using 4.7 fb⁻¹ and 4.6 fb⁻¹ of data, respectively [8,9]. Using up to 5.4 fb^{-1} of integrated luminosity, the combination of the results from the Tevatron led to the first exclusion using the $H \rightarrow WW$ decays, excluding the Higgs boson beyond the LEP limits, in the mass range from 162 to 166 GeV at the 95% C.L. [10]. Recently, both ATLAS and CMS Collaborations have individually combined all

^{*}With visitor from Augustana College, Sioux Falls, SD, USA

[†]With visitor from The University of Liverpool, Liverpool, UK

^{*}With visitor from UPIITA-IPN, Mexico City, Mexico

[§]With visitor from DESY, Hamburg, Germany

With visitor from SLAC, Menlo Park, CA, USA

[¶]With visitor from University College London, London, UK

^{**}With visitor from Centro de Investigacion en Computacion-IPN, Mexico City, Mexico

^{††}With visitor from ECFM, Universidad Autonoma de Sinaloa, Culiacán, Mexico

^{‡‡}With visitor from Universidade Estadual Paulista, São Paulo, Brazil

their searches, and the results from ATLAS have excluded a Higgs boson in the mass range from 111.4 to 116.6, 119.4 to 122.1, 129.2 to 541 GeV, while results from CMS excluded a Higgs boson in the range 127 to 600 GeV at the 95% C.L. [11,12].

The primary signal for opposite-charge dilepton signatures with considerable missing energy arises from production of Higgs bosons by gluon fusion $gg \rightarrow H$ with subsequent decay $H \rightarrow WW \rightarrow \ell \nu \ell' \nu'$. Additional contributions to this signature come from vector boson fusion, $qq' \rightarrow qq'H$, where the initial state partons radiate weak gauge bosons that then fuse to form a Higgs boson, and from production in association with a vector boson $qq' \rightarrow VH = (W/Z)H$. The dominant background contribution is from diboson production, in particular, contributions from nonresonant $p\bar{p} \rightarrow WW \rightarrow \ell \nu \ell' \nu'$ processes. Additionally, two types of instrumental backgrounds exist: (1) events with mismeasured $\not\!\!\!E_T$ in the Drell–Yan process $p\bar{p} \rightarrow Z/\gamma^* \rightarrow \ell^+ \ell^-$, which contribute particularly to the *ee* and $\mu\mu$ final states, and (2) events with jets misidentified as leptons and photons converting to electrons in Wboson or multijet production. Although such false identification is rare, the resulting backgrounds are sizable as the rates of W + jets and multijet production are significantly higher than that of Higgs boson production. Contributions in the $\mu\mu$ channel from falsely identified muons in W + jets events are relatively smaller.

The following article first discusses the simulation methods used to predict the yields from signal and SM background processes. This is then followed by a brief description of the D0 detector and of the algorithms used to reconstruct and identify the objects used in the analysis. The event selection and the multivariate techniques used to separate the signal from the background are then discussed. The different sources of systematics uncertainties are then presented, followed by the results of the search for the Higgs boson.

II. EVENT SIMULATION

Higgs boson signal samples are simulated using the PYTHIA [13] Monte Carlo (MC) event generator with the CTEQ6L1 parton distribution functions (PDFs) [14] for $115 \le M_H \le 200$ GeV in increments of 5 GeV. The normalization of these MC samples is obtained using the highest-order cross section calculation available for the corresponding production process. The cross section for the gluon fusion process is calculated at next-to-nextto-leading order (NNLO) in quantum chromodynamics with soft gluon resummation to next-to-next-to-leadinglog (NNLL) accuracy [15]. For WH, ZH, and vector boson fusion processes, cross section calculations at NNLO are used [16,17]. All signal cross sections are computed using the MSTW2008 PDF set [18]. The PDF uncertainties are assessed according to the recommendations given in Refs. [19,20]. The Higgs boson branching ratio predictions are from HDECAY [21]. The distribution of the transverse momentum (p_T) of the Higgs boson in the PYTHIAgenerated gluon fusion sample is reweighted to match the p_T as calculated by HQT, at NNLL and NNLO accuracy [22].

The dominant background processes for the search are Z/γ^* + jets, W + jets, diboson, $t\bar{t}$, and multijet production where jets can be misidentified as leptons. Electroweak single top quark production is not considered since its contribution is negligible. The W + jets and Z + jets backgrounds are modeled using ALPGEN [23], with showering and hadronization provided by PYTHIA. Diboson production processes (WW, WZ, and ZZ) are simulated using PYTHIA. The Z + jets and W + jets processes are normalized using the NNLO cross section calculations of Ref. [24], which uses the NLO CTEQ6.1 PDFs. The Z boson p_T distribution is weighted to match the distribution observed in data [25], taking into account its dependence on the number of reconstructed jets. The W boson p_T distribution is corrected to match the measured Z boson p_T spectrum [25] multiplied by the ratio of the W boson p_T to Z boson p_T distributions as predicted in NLO QCD [26]. For the search in the *ee* and $e\mu$ channels, the W + jets sample includes contributions from events in which a jet or a photon is misidentified as an electron. For $t\bar{t}$ production, approximate NNLO cross sections [27] are used, while the NLO production cross section values are used for WW, WZ, and ZZ processes [28]. For the irreducible background source, WW production, the p_T of the diboson system is modeled using the MC@NLO simulation [29]. All MC samples are processed through a GEANT simulation of the detector [30]. Recorded detector signals from randomly selected beam crossings with the same luminosity profile as data are added to the simulated detector signals of MC events in order to model effects of detector noise and additional $p\bar{p}$ interactions. The simulated background samples are subsequently normalized to the integrated luminosity.

III. DETECTOR AND OBJECT RECONSTRUCTION

The innermost part of the D0 detector [5] is composed of a central tracking system with a silicon microstrip tracker (SMT) and a central fiber tracker embedded within a 2 T solenoidal magnet. The tracking system is surrounded by a central preshower detector (CPS) and a liquid-argon and uranium calorimeter with electromagnetic (EM), fine, and coarse hadronic sections. A muon spectrometer resides beyond the calorimetry and is made of drift tubes, scintillation counters, and toroidal magnets. The D0 detector was upgraded in spring 2006 to include modifications to the trigger system [31] as well as an additional inner layer of silicon microstrip tracking installed near the beam pipe and referred to as layer 0 [32]. The data used for this analysis

Electrons are identified as clusters in the EM calorimeter and are required to spatially match a track reconstructed in the central tracking detector. The electron energy is measured from the calorimeter energy deposits within a cone of a radius $\mathcal{R} = \sqrt{(\Delta \eta)^2 + (\Delta \phi)^2} = 0.2$, in the four layers of the EM calorimeter and the first layer of the hadronic calorimeter, where η and ϕ are the pseudorapidity [33] and the azimuthal angle, respectively. Because of the different probabilities for jets and photons to be misidentified as electrons in the central (CC, $|\eta| < 1.1$) and the forward (EC, $|\eta| > 1.5$) calorimeter regions, different criteria are required for the electron clusters. The most important of these are the following: (1) calorimeter isolation f_{iso} less than 0.15 (CC) or less than 0.1 (EC), with $f_{iso} =$ $[E_{\text{tot}}(\mathcal{R} < 0.4) - E_{\text{EM}}(\mathcal{R} < 0.2)]/E_{\text{EM}}(\mathcal{R} < 0.2), \text{ where }$ $E_{\rm tot}$ is the total energy in the isolation cone of radius $\mathcal{R} = 0.4$ and $E_{\rm EM}$ is the EM energy in a cone of radius $\mathcal{R} = 0.2$; (2) an EM fraction $f_{\rm EM}$ larger than 0.9, where $f_{\rm EM}$ is the fraction of total energy deposited in the EM calorimeter, where the energies are measured within a cone of radius $\mathcal{R} = 0.2$; (3) a track isolation h_{iso} less than 3.5 GeV (CC) or less than $(-2.5 \times |\eta| + 7.0)$ GeV (EC), where h_{iso} is the scalar sum of the p_T of all tracks originating from the primary $p\bar{p}$ interaction vertex in an annulus $0.05 < \mathcal{R} < 0.4$ around the cluster; (4) a cluster shape consistent with that of an EM shower; (5) an eight-variable electron likelihood \mathcal{L}_8 that is required to be greater than 0.05, where \mathcal{L}_8 is constructed using the variables f_{iso} , f_{EM} , $h_{\rm iso}$, the ratio of the electron cluster energy to track momentum (E/p), the number of tracks within a cone of radius $\mathcal{R} = 0.4$, the track-cluster match probability computed from the spatial separation and the expected resolution, the track distance to the $p\bar{p}$ interaction vertex at closest approach, and covariance matrices that contain variables that relate the energy depositions between various layers of the calorimeter as well as the longitudinal and lateral shower development; and (6) an artificial neural network trained using information from the tracker, calorimeter, and CPS detector to further reject backgrounds from jets misidentified as electrons.

Muons are identified by the presence of at least one track segment, reconstructed in the muon spectrometer, that is spatially consistent with a track in the central detector. The momentum and charge are measured by the curvature of the central track. The muon candidate must pass quality requirements aimed at reducing background from cosmic rays and false matching between track segments in the central detector and the muon system. Muons are required to be isolated. The isolation variables are defined to be the scalar sum of the transverse energy in the calorimeter (ΣE_T^{calo}) within an annular cone $0.1 < \mathcal{R} < 0.4$ and the scalar sum of the transverse momenta (Σp_T^{trk}) of tracks within a cone $\mathcal{R} < 0.5$ around the muon candidate. In the

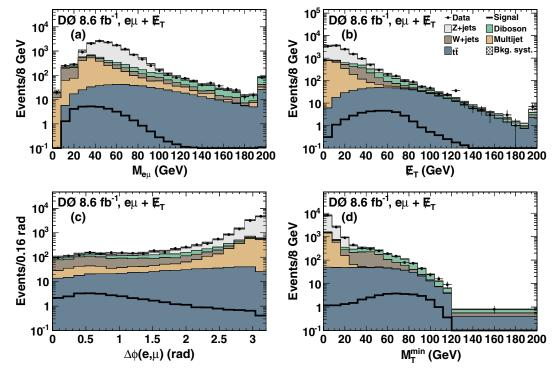
 $\mu \mu$ channel, the isolation variables for each muon must satisfy $\Sigma p_T^{\text{trk}} < 0.25 \times p_T^{\mu}$ and $\Sigma E_T^{\text{calo}} < 0.4 \times p_T^{\mu}$, p_T^{μ} being the momentum of the muon. Similarly in the $e\mu$ channel, the isolation variables must satisfy $\Sigma p_T^{\text{trk}} < 0.15 \times p_T^{\mu}$ and $\Sigma E_T^{\text{calo}} < 0.15 \times p_T^{\mu}$. For $e\mu$ and $\mu\mu$ channels, the momentum of the muon track, the momentum of the electron track, and the electron energy deposit in the calorimeter are not considered when calculating isolation variables for the other lepton. This prevents the presence of one lepton to spoil the isolation of the other lepton in events where the separation of leptons in (η, ϕ) space is smaller than $\mathcal{R} = 0.5$.

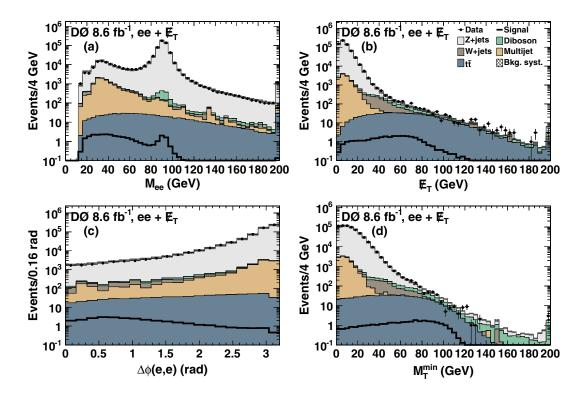
Jets are reconstructed from energy deposits in the calorimeter using an iterative midpoint cone algorithm with a cone radius of 0.5 [34]. All jets are required to have at least two associated tracks matched to the $p\bar{p}$ interaction vertex. The efficiency of this requirement is adjusted in the simulation to match that measured in data. Jets can be identified as likely containing b quarks (b tagged) if they pass a selection cut on the output of a multivariate (MVA) based *b*-tagging discriminant, trained to separate *b* jets from light jets [35]. The jet energies are calibrated using transverse momentum balance in γ + jet events [36]. To account for differences in the quark/gluon jet composition between the γ + jet events and the W/Z + jet events, the jet energies are further corrected in simulated events to match those measured in Z + jets data. Comparison of ALPGEN with other generators [37] and with the data [38] shows discrepancies in jet η and dijet angular separation. Therefore a data based correction allows for a better modeling of these quantities in the ALPGEN Z/γ^* + jets samples.

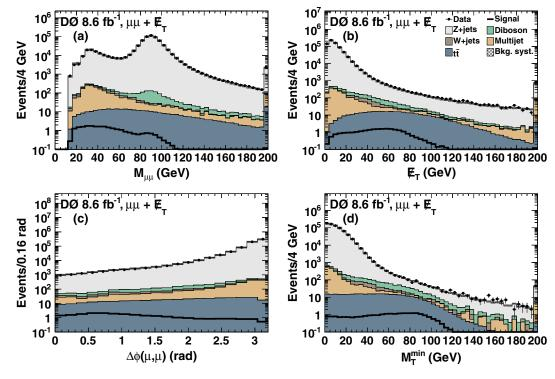
In order to increase acceptance, all events satisfying any trigger requirement from the complete suite of triggers used for data taking are considered. While most of the candidate events in the analysis are selected by single-lepton and dilepton triggers, a gain in efficiency of up to 20%, depending on the channel, is achieved by including events that pass lepton + jets and lepton + \not{E}_T triggers.

IV. EVENT SELECTION

Candidate events are selected by requiring at least two high- p_T oppositely charged leptons (e or μ) to originate from the same $p\bar{p}$ interaction vertex along the beam line (i.e., within $\Delta z = 2$ cm, where Δz is the distance between lepton tracks along the beam axis, measured at the distance of closest approach to this axis). Additional selections







are carried out in two steps, "preselection" and "final selection." The following section describes the selections imposed in each step and also outlines the additional kinematic and quality requirements for the search.

A. Preselection

In the $\mu\mu$ and *ee* channels, the two highest- p_T leptons are required to satisfy $p_T^{\ell 1} > 15$ GeV and $p_T^{\ell 2} > 10$ GeV, respectively, whereas in the $e\mu$ channel, $p_T^e > 15$ GeV and $p_T^{\mu} > 10$ GeV are required. Electrons are required to be within the acceptances of the EM calorimeter and tracking system ($|\eta| < 1.1$ or $1.5 < |\eta| < 2.5$), and muons are restricted to the fiducial coverage of the muon system $|\eta| < 2.0$. In the *ee* channel, events are rejected when both electrons are found in the EC calorimeter as this eliminates only a small contribution to the signal that has poor signal to background ratio. Additionally, in the *ee* and $\mu\mu$ final states, the dilepton invariant mass M_{ℓ,ℓ_2} is

TABLE I. Expected and observed numbers of events at preselection in the $e\mu$, ee, and $\mu\mu$ final states. The signal is for a Higgs boson mass of 165 GeV.

	Data	Total background	Signal	Z/γ^*	tī	$W + \gamma$ /jets	Dibosons	Multijet
еµ:	13 468	13 754	35	9275	541	1066	842	2031
0 jets	10942	11 171	20	8023	16	861	677	1594
1 jet	1849	1902	10	1088	1088 157		142	362
\geq 2jets	677	681	5	164	368	51	23	75
ee:	525 942	524 204	18	513 365	244	1091	730	8776
0 jets	473 311	472 195	9	463 751	9	840	425	7171
1 jet	42 480	41 795	5	40 2 34	64	175	151	1172
≥ 2 jets	10151	10214	4	9380	171	76	154	433
μμ:	724 131	727 456	26	723 726	353	397	1107	1872
0 jets	624 062	626 473	13	624116	10	316	594	1437
1 jet	85 349	85 856	7	85 069	90	68	280	348
\geq 2jets	14 720	15 127	6	14 541	253	13	233	87

required to be greater than 15 GeV. These criteria define the preselection stage of the analysis.

To correct for any possible mismodeling of the lepton reconstruction and trigger efficiencies, and to reduce the impact of the luminosity uncertainty, scale factors are applied to the MC samples at the preselection stage to match the data. The normalization factors are determined from Drell-Yan dominated samples within a dilepton mass window of $M_{\ell_1\ell_2} \in [80, 100]$ GeV for *ee*, $\mu\mu$ and $M_{\ell_1\ell_2} \in [57, 75]$ GeV for $e\mu$, and their differences from unity are smaller than the luminosity uncertainty. Figures 1–3 show a comparison between data and the background prediction for the distributions of the kinematic quantities for each of the dilepton final states after preselection requirements. In the dilepton mass distributions shown in Figs. 2(a) and 3(a), the peak in the signal expectation at M_Z originates from ZH associated production where the two observed leptons are from the Z boson decay. The differences in the widths of the resonance in the *ee* and $\mu\mu$ channels are due to detector resolution. The transverse mass is defined as

$$M_T(\ell, \not\!\!\!E_T) = \sqrt{2 \cdot p_T^\ell \cdot \not\!\!\!E_T \cdot [1 - \cos\Delta\phi(\ell, \not\!\!\!E_T)]},$$

and consequently the minimal transverse mass, M_T^{\min} , shown in Figs. 2(d) and 3(d), is the minimum of the two $M_T(\ell, \not\!\!\!E_T)$ defined for each lepton.

Jets are considered in this analysis only if they have $p_T > 20$ GeV and $|\eta| < 2.4$. The preselected samples are further subdivided by the number of jets present in the event. Dividing the analysis into different jet multiplicity bins significantly increases the sensitivity of this search as

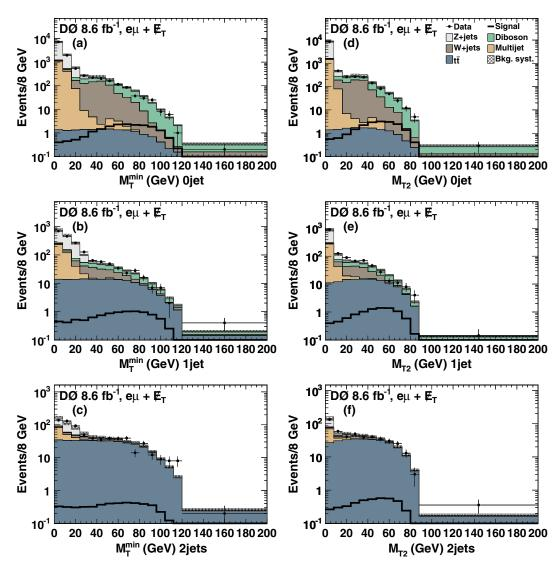


FIG. 4 (color online). M_T^{\min} distribution for the $e\mu$ channel in the (a) 0-jet bin, (b) 1-jet bin, and (c) \ge 2-jet bin. M_{T2} distribution for the $e\mu$ channel in the (d) 0-jet bin, (e) 1-jet bin, and (f) \ge 2-jet bin. The last bin also includes all events above the upper range of the histogram. The signal distribution shown corresponds to a Higgs boson mass of 165 GeV. The hatched bands show the total systematic uncertainty on the background prediction.

	Data	Total background	Signal	Z/γ^*	tī	$W + \gamma$ /jets	Dibosons	Multijet
$e^{\pm}\mu^{\mp}$:	1729	1806	30	94	335	766	584	29
0 jets	1117	1222	18	70	11	641	486	15
1 jet	335	307	8	19	98	94	87	10
\geq 2jets	277	277	4	5	226	31	11	4
ee:	1607	1644	14	466	200	658	288	33
0 jets	812	881	8	135	6	499	222	20
1 jet	430	408	4	181	54	114	52	7
\geq 2jets	365	355	2	150	140	45	14	6
$\mu\mu$:	1950	1997	18	1101	231	198	328	140
0 jets	645	720	10	227	4	155	236	98
1 jet	581	564	5	376	56	35	68	30
\geq 2jets	724	713	3	498	171	8	24	12

TABLE II. Expected and observed numbers of events after the final selection in the $e\mu$, ee, and $\mu\mu$ final states. The signal is for a Higgs boson mass of 165 GeV.

the signal and background composition change between each sample. In particular, $gg \rightarrow H \rightarrow WW$ signal processes populate primarily the 0 and 1 jet multiplicity bins, whereas contributions to higher multiplicity bins arise mainly from vector boson fusion production and associated VH processes that contain additional jets in the event. For the background, WW diboson production tends to dominate lower jet multiplicity bins while $t\bar{t}$ events generally contain two jets that are often b tagged. Subsequent analysis steps are carried out separately for events with zero jets, one jet, and two or more jets in order to optimally separate signal from backgrounds, resulting in a total of nine analysis channels (i.e., three dilepton final states with three jet multiplicity bins each). The jet multiplicity spectrum of the simulated Z/γ^* sample is corrected to match that of the data for each channel considered. These corrections are derived within the mass windows as described above and have the primary effect of improving the ALPGEN modeling of Z/γ^* + jets.

The number of events for each jet multiplicity bin at preselection can be found in Table I. In general, good agreement between data and the expected background contribution is observed. At this stage, the Z/γ^* contribution is the dominant background source.

B. Final selection

In the *ee* and $\mu\mu$ channels, a multivariate discriminant is used to remove the dominant Z/γ^* background present in the preselected data sample. The complete details are discussed later in this article.

As the Z/γ^* contribution is smaller in the $e\mu$ channel, kinematic selections are instead applied to suppress backgrounds after preselection. For the signal, the $\not\!\!\!E_T$ is not aligned with any of the leptons in the final state, while for the Z/γ^* background processes, the $\not\!\!\!E_T$ is mostly caused by inaccurate measurements of the energies of the leptons and tends to point in the direction of one of the two leptons. Observables that take into account both the absolute value and the direction of the \not{E}_T are M_T^{\min} and M_{T2} , where M_{T2} is an extension of the transverse mass for final states with two visible and two invisible particles [39]. It is obtained as the minimum of the M_T^{\min} between either lepton and neutrino pair using a minimization procedure, where the sum of the momenta of the neutrinos is varied under the constraint that the sum of the momenta of the lepton pair is the missing transverse energy in the event. The distributions of these two observables in the $e\mu$ channel after the preselection are shown in Fig. 4 for each jet multiplicity bin. The requirements $M_T^{\min} > 20$ GeV and $M_{T2} > 15$ GeV define the final selection for this channel. The number of events at this selection stage for the $e\mu$ state can be found in Table II.

V. INSTRUMENTAL BACKGROUNDS

A. Z and W boson production

A *W* boson decaying leptonically and associated with one or more jets or a photon may contribute to the background if a jet is misidentified as a lepton or a photon overlaps an isolated track or converts into an electronpositron pair. The contribution from these backgrounds is estimated using MC simulations, and corrections to the contributions of jets and photons misidentified as electrons are derived using data, as explained below.

An enriched sample of $W + \gamma/\text{jets}$ not overlapping with the signal is selected from events passing all the selection criteria except that the charges of the two leptons are required to be identical. This requirement assumes that the probability of misidentifying a lepton as a jet is independent of the lepton charge, and therefore, the like-charge dilepton sample can be used to estimate background corrections from misidentified leptons in the opposite-charge dilepton sample. Corrections are obtained separately for initial state radiation jets and photons (ISR_{γ/j}) and for final state radiation photons (FSR_{γ}) by splitting this control sample into high dilepton invariant mass $(M_{\ell_1\ell_2} > 40 \text{ GeV})$ and low dilepton invariant mass $(M_{\ell_1\ell_2} < 20 \text{ GeV})$ samples where the contributions of ISR_{γ/j} and FSR_{γ} are, respectively, dominant. These corrections are applied in the *ee* and *e* μ final states, whereas they are not required in the $\mu\mu$ final state due to the smaller $W + \gamma/\text{jets}$ contribution.

B. Multijet production

A high statistics sample of predominantly multijet events, where jets are misidentified as leptons, is obtained from data by inverting certain lepton selection criteria. All other preselection criteria are applied in order to model the kinematic distributions of the multijet background in the

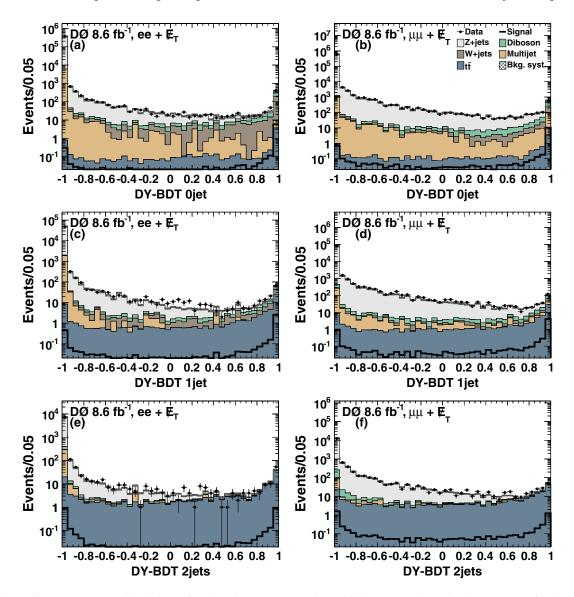


FIG. 5 (color online). DY-BDT discriminant for the 0-jet (top row), 1-jet (middle row), and ≥ 2 -jet (bottom row) for the *ee* [left (a), (c),(e)] and $\mu\mu$ [right (b),(d),(f)] final states. The discriminant shown is trained for a Higgs boson mass of 165 GeV. A final selection requirement is applied in the above distributions of 0.35, -0.6, and -0.85 for the *ee* final state and 0.9, 0, and -0.7 for the $\mu\mu$ final state, in the 0-jet, 1-jet, and ≥ 2 -jet bins, respectively. The hatched bands show the total systematic uncertainty on the background prediction.

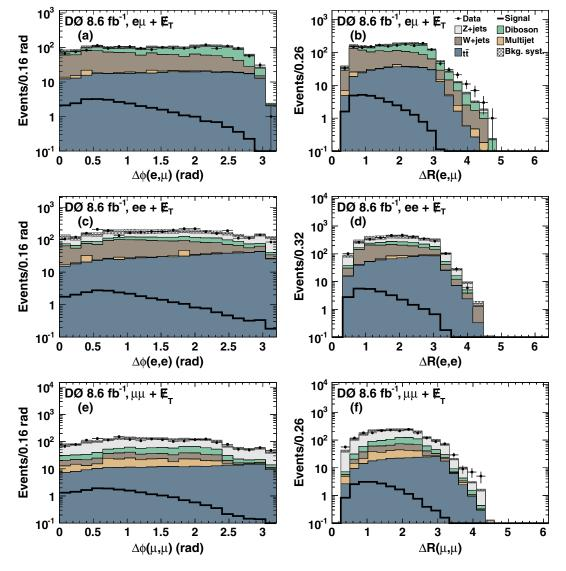
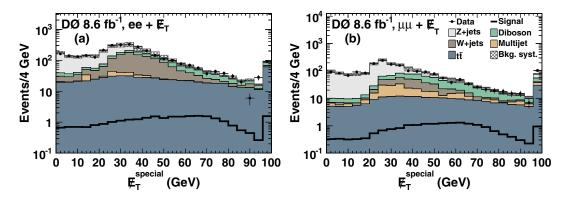


FIG. 6 (color online). The (left column) $\Delta \phi(\ell_1, \ell_2)$ and (right column) $\Delta R(\ell_1, \ell_2)$ for the $e\mu$ (a),(b), ee (c),(d), and $\mu\mu$ (e),(f) channel at the final selection stage. The signal distribution shown corresponds to a Higgs boson mass of 165 GeV. The hatched bands show the total systematic uncertainty on the background prediction.



V. M. ABAZOV et al.

signal region. In the $\mu\mu$ channel, the opposite-charge requirement for muons is reversed, and a correction for the presence of non-multijet events in the like-charge sample, estimated from simulation, is applied. For the $e\mu$ and ee channels, the eight-variable electron likelihood selection is reversed, and to normalize the multijet sample to the actual contribution in the signal region, the multijet sample is compared to events that pass all the signal selections except that a like-charge requirement is imposed. This method accounts for any kinematic bias introduced from reversing the electron likelihood requirement. Since the probability of a jet being misidentified as a lepton (P_{li}) is independent of charge, assuming that there is no correlation between the charges of the two misidentified leptons in multijet events, the like-charge sample has exactly the same normalization and kinematics as the actual multijet contribution. P_{lj} depends on the jet multiplicity, and therefore the multijet background is estimated separately for each jet multiplicity bin. The analysis further assumes contributions of non-multijet processes are negligible in the reversed lepton quality sample.

VI. MULTIVARIATE ANALYSIS

A multivariate technique is used to characterize events as originating from a Higgs boson signal or from background processes and to achieve maximum separation between them. A random forest of boosted decision trees (BDTs) [40] is used to construct a discriminant from kinematic variables, taking into account their correlations. The decision trees are trained separately in each of the nine analysis channels and for each Higgs boson mass hypothesis. To increase the statistics of the available simulated signal events, signal samples for neighboring mass hypotheses are used for the training of the multivariate discriminant. For example, the training of the discriminant for the 165 GeV mass hypothesis uses signal samples corresponding to a Higgs boson mass of 160, 165, and 170 GeV.

A. Multivariate discriminant against Z/γ^*

A BDT discriminant is used in the *ee* and $\mu\mu$ final states to reject the large Z/γ^* background while retaining a high signal efficiency. This random forest of BDTs will be

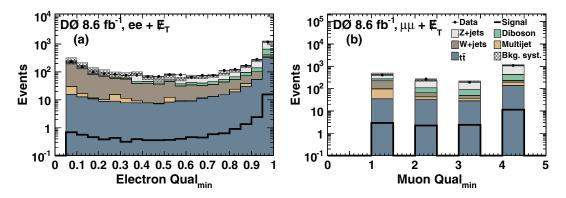


FIG. 8 (color online). The quality variable for (a) the *ee* channel and (b) the $\mu\mu$ channel at the final selection stage. The signal distribution shown corresponds to a Higgs boson mass of 165 GeV. The hatched bands show the total systematic uncertainty on the background prediction.

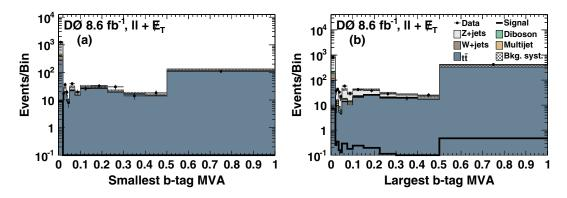


FIG. 9 (color online). The (a) smallest *b*-tagging MVA output and (b) largest *b*-tagging MVA output for the \geq 2-jet multiplicity bin, for all channels summed up at the final selection stage. The signal distribution shown corresponds to a Higgs boson mass of 165 GeV. The hatched bands show the total systematic uncertainty on the background prediction.

SEARCH FOR HIGGS BOSON PRODUCTION IN ...

referred to as DY-BDT. The DY-BDT is trained for each Higgs boson mass hypothesis and jet multiplicity bin, separately for the *ee* and $\mu\mu$ final states, to differentiate between the Z/γ^* background and all considered SM Higgs boson signal events.

The following input variables are used for the DY-BDT: (i) lepton p_T

- (ii) invariant mass of the leptons, $M_{\ell_1 \ell_2}$
- (iii) azimuthal opening angle between the two leptons, $\Delta \phi(\ell_1, \ell_2)$
- (iv) separation in η , ϕ space between the two leptons, $\Delta R(\ell_1, \ell_2) = \sqrt{(\eta_{\ell_1} - \eta_{\ell_2})^2 + (\phi_{\ell_1} - \phi_{\ell_2})^2}$
- (v) minimal transverse mass, M_T^{\min}
- (vi) extended transverse mass, M_{T2}

- (ix) transverse mass of the $\not\!\!\!E_T$ and the dilepton pair, $M_T(\ell_1 \ell_2, \not\!\!\!\!E_T)$

$$\mathbf{\not{\!\! E}}_{T}^{\text{special}} = \begin{cases} \mathbf{\not{\!\! E}}_{T}, & \text{if } \Delta \phi(\mathbf{\not{\!\! E}}_{T}, \zeta) > \pi/2 \\ \mathbf{\not{\!\! E}}_{T} \times \sin[\Delta \phi(\mathbf{\not{\!\! E}}_{T}, \zeta)], & \text{otherwise} \end{cases}$$

(xi) jet p_T

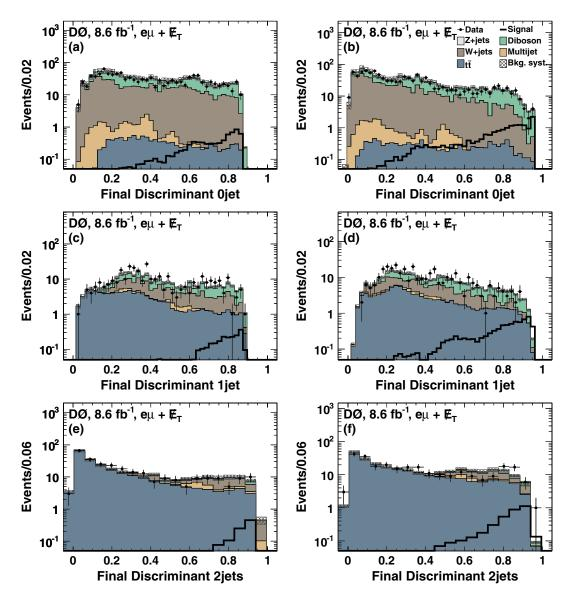


FIG. 10 (color online). Final BDT discriminant for the (top row) 0-jet, (middle row) 1-jet, and (bottom row) \geq 2-jet bins for the $e\mu$ final state for Higgs boson masses of 125 GeV [left (a),(c),(e)] and 165 GeV [right (b),(d),(f)]. The hatched bands show the total systematic uncertainty on the background prediction.

(xii) scaled missing transverse energy defined as

$$\mathbf{\not{\!\! E}}_T^{\text{scaled}} = \frac{\mathbf{\not{\!\! E}}_T}{\sqrt{\sum_{\text{jets}} [\Delta E^{\text{jet}} \cdot \sin \theta^{\text{jet}} \cdot \cos \Delta \phi(\text{jet}, \mathbf{\not{\!\! E}}_T)]^2}}$$

where ΔE^{jet} is a measure of jet energy resolution and is proportional to $\sqrt{E^{\text{jet}}}$; the fluctuation in the measurement of jet energy in the transverse plane can be approximated by the quantity $\Delta E^{\text{jet}} \cdot \sin \theta^{\text{jet}}$ [6]

- (xiii) azimuthal angle between the $\not\!\!\!E_T$ and the jets, $\Delta \phi(\not\!\!\!\!E_T, \text{ jet})$
- (xiv) absolute value of the pseudorapidity difference between the jets, $|\Delta \eta(j_1, j_2)|$, where j_1 and j_2 are the two highest- p_T jets in the event
- (xv) invariant mass of the two jets, $M(j_1, j_2)$.

Variables (i) and (ii) exploit the dilepton kinematics of the event. Variables (iii) and (iv) are related to the opening angle between the two leptons and provide discrimination against SM backgrounds that tend to exhibit back-to-back topologies. This is not the case for Higgs boson decays because of the spin correlation in the scalar decay where leptons tend to be aligned in the same direction.

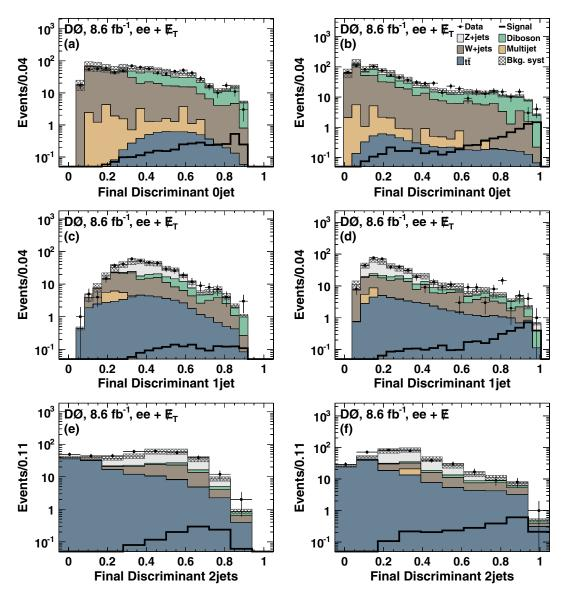


FIG. 11 (color online). Final BDT discriminant for the (top row) 0-jet, (middle row) 1-jet, and (bottom row) \geq 2-jet bins for the *ee* final state for Higgs boson masses of 125 GeV [left (a),(c),(e)] and 165 GeV [right (b),(d),(f)]. The hatched bands show the total systematic uncertainty on the background prediction.

in terms of jet multiplicities, variables (xii)–(xv) exploit the jet kinematics in the event.

To reject most of the Z/γ^* background after the preselection, events are required to appear in the signal-like region of the DY-BDT discriminant. This defines the final selection of the *ee* and $\mu\mu$ final states. The threshold varies for each Higgs boson mass hypothesis in each jet multiplicity bin and yields a Z/γ^* rejection factor of $O(10^{-5})$, $O(10^{-3})$, $O(10^{-2})$ for the 0-jet, 1-jet, 2-jet bins, respectively, for all dilepton channels and Higgs boson masses. The thresholds are chosen to obtain similar rejection factors of background events as the cut-based analysis employed in the previous publication [6]. The DY-BDT discriminants for a Higgs boson mass of 165 GeV are shown in Fig. 5. This figure demonstrates that a good separation is achieved between the Z/γ^* background and the majority of signal. However, it can be noticed that some signal events cannot be distinguished from the background and have a very low DY-BDT discriminant value. This is primarily due to some of the Higgs decay modes that have a signature similar to Z/γ^* background. The numbers of events at the final selection stage for the *ee* and $\mu\mu$ final states are shown in Table II.

B. Final multivariate discriminant

In the final selection step, the signal is separated from the remaining backgrounds using an additional random forest of BDTs. This final random forest of BDTs referred to as FD-BDT, is trained for each Higgs boson mass hypothesis and jet multiplicity bin, separately for the three

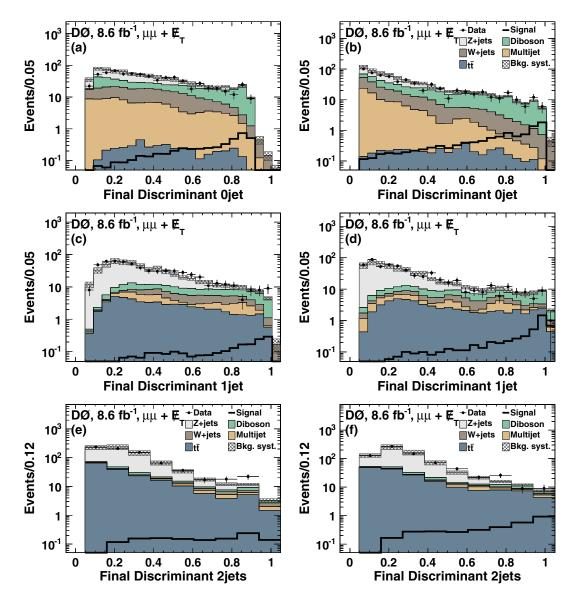


FIG. 12 (color online). Final BDT discriminant for the (top row) 0-jet, (middle row) 1-jet, and (bottom row) \ge 2-jet bins for the $\mu\mu$ final state for Higgs boson masses of 125 GeV [left (a),(c),(e)] and 165 GeV [right (b),(d),(f)]. The hatched bands show the total systematic uncertainty on the background prediction.

V.M. ABAZOV et al.

dilepton final states using signal and background samples, which satisfy the final selection criteria, to differentiate between all Higgs boson production processes and backgrounds. These decision trees use as inputs all the variables from the DY-BDT listed above with the addition of the following variables:

- (i) electron quality likelihood output, \mathcal{L}_8 ; for the dielectron channel the lower value of the two electron quality likelihood outputs is used
- (ii) a quality criterion based on the number of hits in the muon spectrometer characterized in four distinct categories; this parameter is referred to as "muon quality," and for the dimuon channel the lower quality of the two muons is used
- (iii) number of layer 0 hits in the SMT matched to each electron
- (iv) track isolation variable of each muon
- (v) the product of charge and pseudorapidity, for both leptons ℓ_1 and ℓ_2
- (vi) *b*-tag output: the output of a multivariate discriminant to separate jets originating from heavy flavor quarks (*b* and *c*) from those originating from light partons; for the channels with $N_{\text{jets}} \ge 2$, the smallest and largest *b*-tag outputs are used.

Some representative input distributions to the FD-BDT at the final selection stage with all jet multiplicity bins added in each distribution are shown in Figs. 6 and 7.

Representative distributions of the electron and muon quality variables, \mathcal{L}_8 and muon quality, are shown in Fig. 8. These along with other variables given in (iii) and (iv) gauge the quality of the reconstruction of the lepton and are crucial to discriminate between true leptons and jets misidentified as leptons originating from backgrounds like W + jets. The distribution for the product of charge and pseudorapidity, is symmetric in η for the signal; however, this is not true for the background processes with misidentified leptons.

The output from *b* tagging is used to separate the Higgs boson signal from $t\bar{t}$ production, which is an important background in the 1- and 2-jet multiplicity bins. An MVAbased *b* tagging [35] is employed in each of the dilepton final states to discriminate the signal, which comprises primarily light flavor quarks, against the heavy flavor jets arising from top quark decays. The distributions for smallest and largest *b*-tagging output in the $\ge 2 - jet$ multiplicity bin are shown in Fig. 9.

The distributions of the final BDT discriminant for each channel and Higgs boson masses of 125 GeV and 165 GeV are shown in Figs. 10–12.

VII. SYSTEMATIC UNCERTAINTIES

Systematic uncertainties are characterized for each final state, background, and signal processes. Uncertainties that modify only the normalization and uncertainties that

TABLE III. Elements of the uncertainty matrix of the scale (μ_R, μ_F) and PDF uncertainties on $\sigma(gg \rightarrow H)$ for the three jet multiplicity categories considered, where s_0, s_1 , and s_2 are the elements of the uncertainty matrix.

$\sigma\mu_R, \mu_F$	<i>s</i> ₀	<i>s</i> ₁	<i>s</i> ₂	PDF
0 jet	13.4%	-23.0%		7.6%
\geq 1jet	•••	35.0%	-12.7%	13.8%
\geq 2jets	•••	•••	33.0%	29.7%

change the shape of the final discriminant distribution are taken into account. Systematic uncertainties that contribute only to the normalization are the following: theoretical cross sections for diboson, 6%, and $t\bar{t}$ production, 7%; multijet normalization, 30%; overall normalization, 4%, which accounts for the uncertainty on the lepton trigger/ identification efficiency and the integrated luminosity; and a Z + jets jet-bin-dependent normalization (2–15)%.

Since the analysis is split into categories depending on the number of reconstructed jets, renormalization and factorization scale uncertainties on $\sigma(gg \rightarrow H)$ are estimated following the prescription described in Ref. [41]. By propagating the uncorrelated uncertainties of the NNLL inclusive [15,42], NLO \geq 1jet [20], and NLO \geq 2jets [43] cross sections to the exclusive $gg \rightarrow H + 0$ jet, \geq 1jet, and \geq 2jets rates, the uncertainty matrix shown in Table III is built. The PDF uncertainties for $\sigma(gg \rightarrow H)$, obtained using the prescription in Refs. [15,20], are also summarized in Table III. The uncertainties on the inclusive $\sigma(VH)$ and $\sigma(qqH)$ are taken as 6% and 5%, respectively.

Sources of systematic uncertainty that affect both the normalization and the shape of the final discriminant distribution are the following: jet energy scale (1-4)%

TABLE IV. Summary of systematic uncertainties (in percent) for source categories. The jet, *b* tagging, and PDF related uncertainties are quoted for all the backgrounds combined.

Source	Uncertainty (%)
Overall normalization	4.0
W + jets normalization	6.0-50.0
Diboson cross section	6.0
$t\bar{t}$ cross section	7.0
Multijet normalization	30.0
Z + jets jet-bin normalization	2.0-15.0
$gg \rightarrow H$ cross section	See Table III
VH cross section	6.0
qqH cross section	5.0
Jet energy scale	1.0-4.0
Jet resolution	1.0-3.0
Jet primary vertex association	1.0-2.0
<i>b</i> -tagging discriminant	1.0-2.0
PDF (background)	2.5

SEARCH FOR HIGGS BOSON PRODUCTION IN ...

TABLE V. Summary of the measurements of the $p\bar{p} \rightarrow W^+W^-$ cross section measurement (in picobarn) in all seven channels considered and their combination.

Channel	$\sigma(p\bar{p} \to W^+W^-)$
eμ	10.6 ± 0.6 (stat) ± 0.6 (syst)
ee	12.4 ± 1.2 (stat) ± 0.9 (syst)
$\mu\mu$	11.0 ± 0.9 (stat) ± 0.7 (syst)
Combined	$11.1 \pm 0.5 \text{ (stat) } \pm 0.6 \text{ (syst)}$

and jet energy resolution (1-3)%, determined by varying the parameters of the energy scale correction and the energy resolution function within 1 standard deviation (s.d.) of the uncertainty and repeating the analysis using the kinematics of the modified jets; jet association with the $p\bar{p}$ interaction vertex (1–2)%, obtained by varying the correction factor within its uncertainty; shape of the *b*-tagging discriminant associated with heavy flavor jets (3-5)%, determined by varying the correction factor of the *b*-tagging neural network output within its uncertainty; W + jets modeling (6–50)%, depending on jet multiplicity bin and final state, obtained by varying the correction factors described in Sec. V within their uncertainties. These uncertainties are presented in terms of the average fractional change across bins of the final discriminant distribution for all backgrounds and depend on the jet multiplicity.

Several systematic uncertainties are also included, which have a small (<1%) effect on the background model: modeling of diboson production in terms of $p_T(WW)$, determined by taking the fractional difference of the predicted final discriminant shape between MC@NLO and PYTHIA generators; modeling of diboson production in terms of the impact of the gluon fusion production process on the $\Delta\phi$ distribution between the leptons, determined by taking the fractional difference of the predicted final discriminant shape between MC@NLO and GG2WW [44] generators; and the p_T of the vector boson from W + jets and Z + jets production.

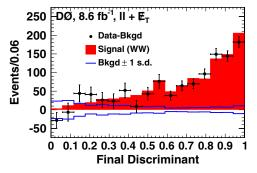


FIG. 13 (color online). The background-subtracted data distribution for the final discriminant, summed in bins with similar signal to background ratio, for the WW cross section measurement. The uncertainties shown on the background-subtracted data points are the square roots of the postfit background predictions in each bin, representing the expected statistical uncertainty on the data. Also shown is the ± 1 s.d. band on the total background after fitting.

A summary of the dominant systematic uncertainties is given in Table IV.

VIII. RESULTS

The methodology of this search is validated by an independent measurement of the $p\bar{p} \rightarrow W^+W^-$ cross section using the analysis procedure described in Sec. IV, considering WW events as the signal. This is motivated by the fact that WW production is the main contributor to the diboson entry in both Tables I and II compared to the expected yields from WZ and ZZ production backgrounds. Similar to the Higgs boson search, a dedicated BDT is constructed, but now it is trained to separate the WW production signal from other SM processes. For this BDT, we use the identical input variables, the same separation method in terms of jet multiplicity bins, and the same treatment of systematic uncertainties as in the Higgs boson search. The *ee* and $\mu\mu$ final states use only the 0 and 1 jet multiplicity bins while the $e\mu$ final state uses all

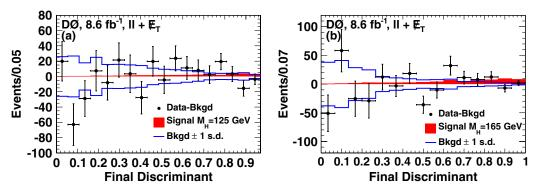


FIG. 14 (color online). The background-subtracted data distributions for the final discriminants, summed in bins with similar signal to background ratio, for (a) $M_H = 125$ GeV and (b) $M_H = 165$ GeV. The uncertainties shown on the background-subtracted data points are the square roots of the postfit background predictions in each bin, representing the expected statistical uncertainty on the data. Also shown is the ± 1 s.d. band on the total background after fitting.

PHYSICAL REVIEW D 86, 032010 (2012)

TABLE VI. Expected and observed upper limits at the 95% C.L. for $\sigma(p\bar{p} \rightarrow H + X)$ relative to the SM for the total combination and separately for the $e\mu$, ee, and $\mu\mu$ channels for different Higgs boson masses (M_H) .

M_H (GeV)	115	120	125	130	135	140	145	150	155	160	165	170	175	180	185	190	195	200
Exp. all:	8.00	5.37	3.81	3.02	2.43	2.09	1.77	1.53	1.28	0.92	0.85	1.05	1.27	1.49	1.88	2.48	2.87	3.32
Obs. all:	13.27	9.14	5.00	4.71	3.93	3.28	2.13	1.99	1.75	1.10	1.17	1.40	1.40	1.64	1.91	2.34	2.87	3.50
Exp. eµ	11.25	7.08	5.07	4.01	3.18	2.76	2.29	1.93	1.60	1.21	1.13	1.39	1.64	1.96	2.48	3.12	3.66	4.24
Obs. $e\mu$	13.86	8.50	5.12	4.62	4.01	2.61	1.96	1.68	1.47	1.10	1.27	1.38	1.60	1.68	2.28	2.52	2.84	3.39
Exp. ee	16.07	11.53	8.08	6.30	4.84	4.05	3.60	3.12	2.65	1.92	1.82	2.11	2.63	3.07	3.66	4.76	5.84	6.52
Obs. ee	19.37	13.93	10.08	9.12	6.31	6.65	4.78	4.95	4.52	2.61	2.88	3.35	3.16	4.82	4.55	7.12	8.26	9.24
Exp. $\mu\mu$	15.09	9.97	7.08	5.44	4.56	3.92	3.37	2.93	2.60	1.99	1.83	2.29	2.72	3.24	4.16	5.08	5.68	6.89
Obs. $\mu\mu$	25.84	18.83	9.93	8.34	7.01	7.11	5.37	4.45	3.88	2.99	2.31	3.22	3.79	4.19	5.16	5.78	7.98	8.42

three jet multiplicity bins yielding a total of seven analysis channels for the combination. The results obtained for the WW cross section in the individual final states and their combination are summarized in Table V. The measured value of 11.1 ± 0.8 pb is in good agreement with the SM prediction of 11.7 ± 0.8 pb [28]. The presence of a Higgs boson signal in the mass range $115 < M_H < 180$ GeV would bias the cross section measurement result by 5% at most. This maximum bias is reached for $M_H =$ 165 GeV, but at low masses ($M_H < 130$ GeV), the bias would be less than 2%.

Figures 13 and 14 show the expected WW and Higgs boson signals, respectively, for the combined decay channels in the analysis. In these distributions, the data are shown, ordered in bins of increasing values of the s/b

ratio, after the subtraction of the SM backgrounds. The background model is fit to the data, and the uncertainties on the background are those after the systematic uncertainties have been constrained by the fit.

The final multivariate discriminants of the SM Higgs boson search, shown in Figs. 10–12, demonstrate that the data are well described by the sum of the background predictions. In the absence of an excess in the number of observed events above the SM backgrounds, these BDT output distributions are used to set upper limits on the Higgs boson inclusive production cross section $\sigma(p\bar{p} \rightarrow H + X)$ assuming SM values for the branching ratios and for the relative cross sections of the various Higgs production mechanisms considered. The limits are calculated using a modified frequentist method with a

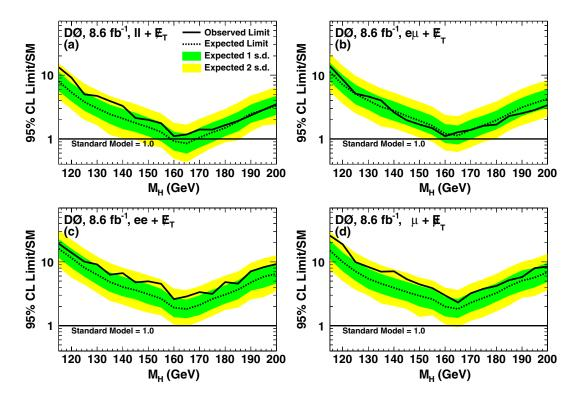


FIG. 15 (color online). Excluded cross section, $\sigma(p\bar{p} \rightarrow H + X)$, at the 95% C.L. in units of the SM cross section as a function of M_H using (a) all channels, (b) $e\mu$ channel, (c) ee channel, (d) $\mu\mu$ channel.

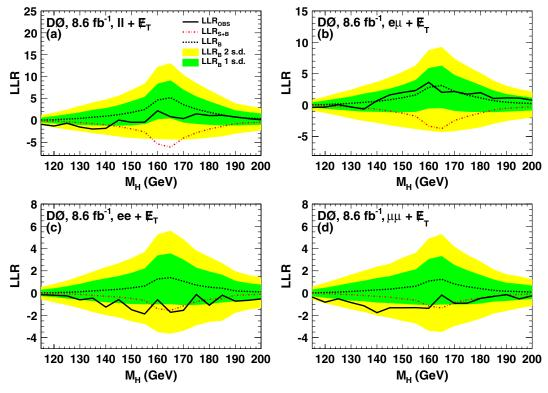


FIG. 16 (color online). The observed LLR (solid line) as a function of M_H using (a) all channels, (b) $e\mu$ channel, (c) ee channel, (d) $\mu\mu$ channel. Also shown are the expected LLR distributions for the background-only hypothesis (dashed line) and for the signal + background (dash-dotted line) hypothesis, with the dark grey and light grey bands indicating ±1 and ±2 s.d. fluctuations of the expected LLR distributions for the background-only hypothesis, respectively.

log-likelihood ratio (LLR) test statistic [45]. The value of CL_s is defined as $CL_s = CL_{s+b}/CL_b$, where CL_{s+b} and CL_b are the *p* values for the signal + background and background-only hypotheses, respectively. Expected limits are calculated from the background-only LLR distribution, whereas the observed limits are quoted with respect to the LLR values measured in data. They both are reported at the 95% C.L.

The multivariate discriminants corresponding to the nine individual channels are all used to obtain upper limits on the Higgs boson production cross section. Given the differences in the background contributions to each of the channels, the nine BDT output distributions are not combined in a single distribution for the limit extraction, but treated separately. The degrading effects of systematic uncertainties on the search sensitivity are minimized by fitting individual background contributions to the data by maximizing a profile likelihood function for the background-only and signal + background hypotheses separately, taking into account appropriately all correlations between the systematic uncertainties [46]. Table VI and Fig. 15 present expected and observed upper limits at the 95% C.L. for $\sigma(p\bar{p} \rightarrow H + X)$ relative to SM predictions for each Higgs boson mass considered.

The corresponding LLR distributions are shown in Fig. 16. Included in this plot are the median of the LLR

distributions for the background-only hypothesis (LLR_b) , the signal-plus-background hypothesis (LLR_{s+b}) , and the observed value for the data (LLR_{obs}). The shaded bands represent 1 and 2 s.d. departures for (LLR_b) centered on the median. The separation between the (LLR_b) and (LLR_{s+b}) distributions provides a measure of the discriminating power of the search. The current result indicates that the signal + background model can be separated from the background-only model by up to 1 s.d. over most Higgs boson masses between 115 to 200 GeV while the level of separation increases above 2 s.d. for Higgs boson masses between 160 to 170 GeV. The sensitivity of the search reaches an expected exclusion of $159 < M_H < 169$ GeV at 95% C.L. However, because of a slight excess in the data, an observed exclusion is not obtained.

IX. CONCLUSIONS

We have performed a search for SM Higgs boson production using final states with two oppositely charged leptons and large missing transverse energy in the $e\mu$, ee, and $\mu\mu$ channels. After imposing all selection criteria, no significant excess in data over expected SM backgrounds is observed. We set upper limits on Higgs boson production at the 95% C.L. The sensitivity of the search

V.M. ABAZOV et al.

reaches an expected exclusion of $159 < M_H < 169$ GeV. The best observed limit is obtained at 160 GeV, where it reaches 1.1 times the SM expectation. This channel is the single most sensitive channel when the $H \rightarrow WW$ branching ratio is dominant ($M_H > 135$ GeV), and for lower masses at $M_H = 125$ GeV, this search still has a similar sensitivity as a single major low mass channel (WH or ZH) with an expected limit of 3.8 times the SM expectation [47]. The results and the analysis techniques are validated through an independent measurement of the WWproduction cross section, which agrees with the NNLO calculation.

ACKNOWLEDGMENTS

We thank the staffs at Fermilab and collaborating institutions, and acknowledge support from the DOE and NSF (USA); CEA and CNRS/IN2P3 (France); MON, Rosatom, and RFBR (Russia); CNPq, FAPERJ, FAPESP, and FUNDUNESP (Brazil); DAE and DST (India); Colciencias (Colombia); CONACyT (Mexico); NRF (Korea); FOM (Netherlands); STFC and the Royal Society (United Kingdom); MSMT and GACR (Czech Republic); BMBF and DFG (Germany); SFI (Ireland); The Swedish Research Council (Sweden); and CAS and CNSF (China).

- [1] R. Barate et al., Phys. Lett. B 565, 61 (2003).
- [2] T. Aaltonen *et al.* (CDF Collaboration), Phys. Rev. Lett. 108, 151803 (2012).
- [3] V. M. Abazov *et al.* (D0 Collaboration), Phys. Rev. Lett. 108, 151804 (2012).
- [4] The LEP Electroweak Working group, "Status of March 2012," http://lepewwg.web.cern.ch/LEPEWWG.
- [5] V. M. Abazov *et al.* (D0 Collaboration), Nucl. Instrum. Methods Phys. Res., Sect. A 565, 463 (2006).
- [6] V. M. Abazov *et al.* (D0 Collaboration), Phys. Rev. Lett. 104, 061804 (2010).
- [7] T. Aaltonen *et al.* (CDF Collaboration), Phys. Rev. Lett. 104, 061803 (2010).
- [8] G. Aad *et al.* (ATLAS Collaboration), arXiv:1206.0756 [Phys. Lett. B (to be published)].
- [9] S. Chatrchyan *et al.* (CMS Collaboration), Phys. Lett. B **710**, 91 (2012).
- [10] T. Aaltonen *et al.* (CDF and D0 Collaborations), Phys. Rev. Lett. **104**, 061802 (2010).
- [11] G. Aad *et al.* (ATLAS Collaboration), Phys. Rev. D 86, 032003 (2012)].
- [12] S. Chatrchyan *et al.* (CMS Collaboration), Phys. Lett. B 710, 26 (2012).
- [13] T. Sjöstrand, S. Mrenna, and P. Skands, J. High Energy Phys. 05 (2006).026
- [14] J. Pumplin, D. R. Stump, J. Huston, H.-L. Lai, P. Nadolsky, and W.-K. Tung, J. High Energy Phys. 07 (2002) 012.
- [15] D. de Florian and M. Grazzini, Phys. Lett. B 674, 291 (2009).
- [16] J. Baglio and A. Djouadi, J. High Energy Phys. 10 (2010) 064.
- [17] P. Bolzoni, F. Maltoni, S. Moch, and M. Zaro, Phys. Rev. Lett. **105**, 011801 (2010).
- [18] A.D. Martin, W.J. Stirling, R.S. Thorne, and G. Watt, Eur. Phys. J. C 63, 189 (2009).
- [19] S. Alekhin *et al.* (PDF4LHC Working Group), arXiv:1101.0536; M. Botje *et al.* (PDF4LHC Working Group), arXiv:1101.0538.
- [20] C. Anastasiou, G. Dissertori, M. Grazzini, F. Stöckli, and B. R. Webber, J. High Energy Phys. 08 (2009) 099.

- [21] A. Djouadi, J. Kalinowski, and M. Spira, Comput. Phys. Commun. 108, 56 (1998).
- [22] G. Bozzi, S. Catani, D. de Florian, and M. Grazzini, Phys. Lett. B 564, 65 (2003); Nucl. Phys. B737, 73 (2006).
- [23] M. L. Mangano, F. Piccinini, A. D. Polosa, M. Moretti, and R. Pittau, J. High Energy Phys. 07 (2003) 001; we use version 2.11.
- [24] R. Hamberg, W. L. van Neerven, and T. Matsuura, Nucl. Phys. B359, 343 (1991); B644, 403(E) (2002).
- [25] V. M. Abazov *et al.* (D0 Collaboration), Phys. Rev. Lett. 100, 102002 (2008).
- [26] K. Melnikov and F. Petriello, Phys. Rev. D 74, 114017 (2006).
- [27] S. Moch and P. Uwer, Phys. Rev. D **78**, 034003 (2008); we use $\sigma(t\bar{t}) = 7.88$ pb.
- [28] J. M. Campbell and R. K. Ellis, Phys. Rev. D **60**, 113006 (1999); we use $\sigma(WW) = 11.66$ pb, $\sigma(WZ) = 3.45$ pb, and $\sigma(ZZ) = 1.37$ pb.
- [29] S. Frixione and B. R. Webber, J. High Energy Phys. 06 (2002) 029.
- [30] R. Brun and F. Carminati, CERN Program Library Long Writeup W5013, 1993 (unpublished).
- [31] M. Abolins *et al.*, Nucl. Instrum. Methods Phys. Res., Sect. A 584, 75 (2008).
- [32] R. Angstadt *et al.*, Nucl. Instrum. Methods Phys. Res., Sect. A **622**, 298 (2010).
- [33] The pseudorapidity is defined as $\eta = -\ln[\tan(\theta/2)]$, where θ is the polar angle relative to the proton beam direction.
- [34] G.C. Blazey et al., arXiv:hep-ex/0005012v2.
- [35] V. M. Abazov *et al.* (D0 Collaboration), Nucl. Instrum. Methods Phys. Res., Sect. A **620**, 490 (2010).
- [36] V. M. Abazov *et al.* (D0 Collaboration), Phys. Rev. D 85, 052006 (2012).
- [37] J. Alwall et al., Eur. Phys. J. C 53, 473 (2007).
- [38] V. M. Abazov *et al.* (D0 Collaboration), Phys. Lett. B 669, 278 (2008).
- [39] C.G. Lester and D.J. Summers, Phys. Lett. B 463, 99 (1999); H. Cheng and Z. Han, J. High Energy Phys. 12 (2008) 063.

SEARCH FOR HIGGS BOSON PRODUCTION IN ...

- [40] L. Breiman, J. Friedman, C. J. Stone, and R. A. Olshen, *Classification and Regression Trees* (Wadsworth, Belmont, CA, 1984); *Proceedings of the Thirteenth International Conference, Bari, Italy, 1996*, edited by L. Saitta (Morgan Kaufmann, San Francisco, 1996), p. 148.
- [41] I. W. Stewart and F. J. Tackmann, Phys. Rev. D 85, 034011 (2012).
- [42] C. Anastasiou, R. Boughezal, and F. Petriello, J. High Energy Phys. 04 (2009) 003
- [43] J. M. Campbell, R. K. Ellis, and C. Williams, Phys. Rev. D 81, 074023 (2010).
- [44] T. Binoth, M. Ciccolini, N. Kauer, and M. Krämer, J. High Energy Phys. 03 (2005) 065; J. High Energy Phys. 12 (2006) 046.
- [45] T. Junk, Nucl. Instrum. Methods Phys. Res., Sect. A 434, 435 (1999); A. Read, J. Phys. G 28, 2693 (2002).
- [46] W. Fisher, Report No. FERMILAB-TM-2386-E, 2006.
- [47] V. M. Abazov et al. (D0 Collaboration), arXiv:1207.0422.