

# Temporary Singularities and Axions: an analytic solution that challenges charge conservation

Jonathan Gratus<sup>1,2,\*</sup>, Paul Kinsler<sup>1,2,3,†</sup> and Martin W. McCall<sup>3,‡</sup>

<sup>1</sup> *Department of Physics, Lancaster University, Lancaster LA1 4YB, United Kingdom,*

<sup>2</sup> *The Cockcroft Institute, Sci-Tech Daresbury, Daresbury WA4 4AD, United Kingdom, and*

<sup>3</sup> *Department of Physics, Imperial College London,  
Prince Consort Road, London SW7 2AZ, United Kingdom.*

(Dated: August 6, 2020)

We construct an analytic solution to Maxwell’s equations that violates global charge conservation, by building on the possibilities demonstrated in [Foundations of Physics 49, 330 (2019)]. The construction is valid for a spacetime containing a temporary singularity and a Maxwellian electrodynamics containing a “topological” axion field. As such, it demonstrates that although “physics breaks down” at a singularity, the physical laws on the spacetime still impose constraints on what can happen. Further, the concepts of transformation optics can be applied to show that our specific mathematical solution has a much wider applicability.

## I. INTRODUCTION

Singularities play an interesting role in physics, and come in many different varieties, from the mathematically and philosophically challenging [1–3] to the more mundane [4–6]. As the place where “physics breaks down” in a black-hole, we have the sense that anything might happen at a singularity. This begs the question: are there things we might drop into a singularity that have fundamental properties that could be erased absolutely? Crossing the event horizon, for example, can lead to the baryon number of matter falling in to a black-hole not being conserved, even if its mass-energy still persists [7]. Alternatively, the reverse scenario is also intriguing: we may intuitively have a sense that since the laws of physics have broken down, anything might *emerge* from a singularity (see e.g. [8, Chapter 3]). Although perhaps most useful as a plot device for science fiction stories, should we as concerned physicists nevertheless check what conservation laws might no longer hold? But, if so, and given that immediately on leaving the singularity the laws of physics must then be followed, how could such artefacts manifest themselves?

In this article we consider the conservation of electric charge. In standard approaches to electromagnetism this is sacrosanct, whether for local charge conservation (i.e. the differential version), or for global charge conservation (the integral version). Although local charge conservation is experimentally observed, and is assumed here, this does not of itself guarantee global charge conservation, which instead arises via either of two mechanisms. These mechanisms are: from local charge conservation and the assumption that the region of spacetime is topo-

logically trivial, or from the assumption that the excitation fields  $\mathbf{D}$  and  $\mathbf{H}$  are real physical fields. In order to break global charge conservation it is necessary that both of these mechanisms no longer apply<sup>1</sup>, i.e. we need

an extension to Maxwell’s equations where  $\mathbf{D}$  and  $\mathbf{H}$  are not fundamental physical fields, but are merely gauge fields for the charge and current,

and

a topologically non-trivial spacetime  $\mathcal{M}$ , such as in this article, where we consider spacetimes with a temporary singularity.

In [9] we showed that a non trivial spacetime can in principle break global charge conservation, but without detailing a specific set of electromagnetic constitutive relations that might support this. In [10] a minimal extension to Maxwell’s equations was considered where  $\mathbf{D}$  and  $\mathbf{H}$  did not appear, and which provided an additional axionic term for Maxwell’s equations. Using this axionic term, we now give in this article an *explicit construction* of an electromagnetic field configuration which can lead to the breaking of global charge conservation.

The extension to Maxwell’s equations [10] considered the constitutive properties of a background medium on the basis that there may be an axion current  $\zeta$  that does not derive from an axion scalar field. In this article we posit that such an axion current can exist independently in the vacuum, instead of just being a property of some background medium; and that this axion has itself its own source  $Z_S$ . We call this axion current a topological

\* <https://orcid.org/0000-0003-1597-6084>;  
[j.gratus@lancaster.ac.uk](mailto:j.gratus@lancaster.ac.uk)

† <https://orcid.org/0000-0001-5744-8146>;  
[Dr.Paul.Kinsler@physics.org](mailto:Dr.Paul.Kinsler@physics.org)

‡ <https://orcid.org/0000-0003-0643-7169>;  
[m.mccall@imperial.ac.uk](mailto:m.mccall@imperial.ac.uk)

<sup>1</sup> If spacetime  $\mathcal{M}$  has a non-zero third de Rham cohomology  $H^3_{dR}(\mathcal{M}) \neq 0$ , then there exists a closed 3-form current  $J$  which is not exact, i.e.  $dJ = 0$  but  $J \neq d\mathcal{H}$  for any excitation 2-form field  $\mathcal{H}$ . Hence for 3-surfaces  $\mathcal{U}$  enclosing the temporary singularity  $\int_{\mathcal{U}} J \neq 0$ .

axion because it is distinct from a standard axion and because it has more interesting topological properties. In the context of electromagnetism, axions are already an established area of research [11, 12], usually arising in the context of an added coupling between the Maxwell fields and the field of an axion particle. Such coupled Maxwell-axion dynamics allow situations where a background axion field can influence the behaviour of electromagnetic fields. In the standard Maxwell theory, a *piecewise* constant axion field for a medium *is* detectable at boundaries [13] where the response can be equivalently cast as either a perfect electrical, or perfect magnetic conductor [14]. Axionic responses were apparently observed experimentally [15] via the magneto-electric effect in  $\text{Cr}_2\text{O}_3$ . More recently axionic responses have also been proposed [16] and observed [17] in topological insulators. Observations are, however, still controversial, with claims that evidence of violation of the so-called Post constraint [18] can be explained by an admittance that describes surface states [19]. In the domain of particle physics, axions have been proposed as candidates for dark matter [20], but as yet no particle axions have been observed. Given this context, any self-consistent axionic model, such as the one we propose here, remains a valid candidate for exploration.

In this article we give the explicit construction for the simplest non trivial spacetime, namely Minkowski spacetime with a point removed, which provides us with a both a singularity and a non-trivial topology. However, since the machinery of transformation optics [21–23] can be applied in a spacetime sense [24–26], we also show that this apparently heavily restricted solution is also valid in the more general case of a temporary singularity, as depicted in figure 1. This may include cases where a black hole forms and then subsequently evaporates [7, 27].

In section II we summarise the key points of a Maxwellian electrodynamics based on first-order operators [10] that dispenses with  $\mathbf{D}$  and  $\mathbf{H}$  and admits the topological axion field. In section III we define a temporary singularity and its future. Next, in Section IV we describe the key parts of the design of both the electromagnetic and the axionic fields, and then Section V construct the solution in a way that conforms to the theoretical constraints. Following this, in Section VI we show how a transformation optics style approach allows us to show that our solution is not specific to the simple spacetime manifold in which we construct it, but is also valid for more realistic spacetime metrics, potentially even for the case of a forming then evaporating black-hole. Finally, in Section VII we conclude.

## II. TOPOLOGICAL AXIONS

One loophole allowed by existence of a spacetime singularity is that Maxwell’s equations no longer need enforce global charge conservation [9]; as long as the electromagnetic excitation fields  $\mathbf{D}$  and  $\mathbf{H}$  are relegated to

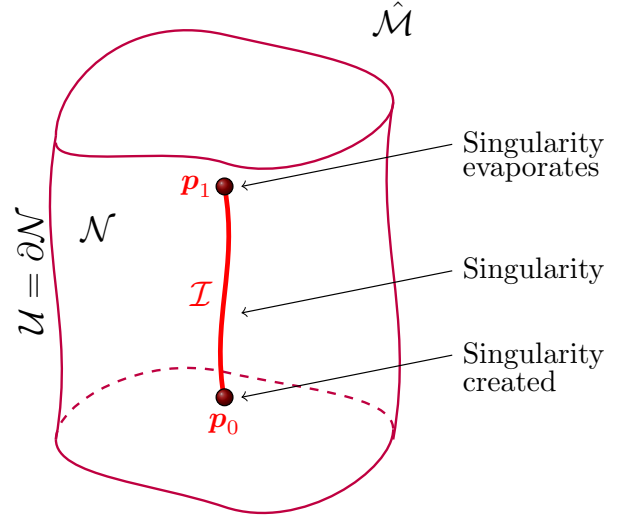


FIG. 1. Here we show a temporary singularity. The region of spacetime  $\mathcal{N}$  has a boundary  $\mathcal{U} = \partial\mathcal{N}$  that encloses a singularity with a finite duration. This might occur, for example, due to the formation at  $\mathbf{p}_0$  and subsequent evaporation at  $\mathbf{p}_1$  of a black-hole, which would first create and then remove a metric singularity in spacetime. The temporary singularity  $\mathcal{I}$  is not part of  $\hat{\mathcal{M}}$ .

become mere gauge fields for the current. Although this posed some intriguing possibilities, this initial proposal did not include any explicit examples of constitutive relations, material configurations, or field distributions. Nevertheless, in a subsequent work [10], we proposed a generalised type of constitutive relation, and we will now show that this allows scope for a solution that breaks global charge-conservation. The starting point was to write Maxwell’s equations as

$$dF = 0 \quad \text{and} \quad \Psi \langle F \rangle = J, \quad (1)$$

where<sup>2</sup>  $F \in \Gamma\Lambda^2\mathcal{M}$  is the electromagnetic 2-form,  $J \in \Gamma\Lambda^3\mathcal{M}$  is the current 3-form, and  $\Psi : \Gamma\Lambda^2\mathcal{M} \rightarrow \Gamma\Lambda^3\mathcal{M}$  is a non-tensorial “first order operator” that satisfies

$$\begin{aligned} \Psi \langle \alpha_1 + \alpha_2 \rangle &= \Psi \langle \alpha_1 \rangle + \Psi \langle \alpha_2 \rangle, \quad \Psi \langle \lambda \alpha \rangle = \lambda \Psi \langle \alpha \rangle, \\ \text{and} \quad \Psi \langle f^2 \alpha \rangle - 2f \Psi \langle f \alpha \rangle + f^2 \Psi \langle \alpha \rangle &= 0, \end{aligned} \quad (2)$$

for all  $\alpha, \alpha_1, \alpha_2 \in \Gamma\Lambda^2\mathcal{M}$ ,  $f \in \Gamma\Lambda^0\mathcal{M}$  and constants  $\lambda \in \mathbb{R}$ . The angle brackets  $\langle \dots \rangle$  are used to emphasise the non tensorial nature of the function  $\Psi$ . For our purposes here, we choose an “axionic” scheme and use a  $\Psi$  where we have replaced (1) by

$$dF = 0 \quad \text{and} \quad d \star (\kappa(F)) + \zeta_{\text{top}} \wedge F = J. \quad (3)$$

<sup>2</sup> Here  $\Gamma\Lambda^p\mathcal{M}$  is the set of sections of the bundle  $\Lambda^p\mathcal{M}$  of  $p$ -forms. I.e. the statement  $F \in \Gamma\Lambda^2\mathcal{M}$  means  $F$  is a 2-form field on  $\mathcal{M}$ . However we usually just say  $F$  is a 2-form, with the fact it is a field being implicit.

Here  $\kappa$  is the usual constitutive tensor for a medium, and  $\zeta_{\text{top}}$  is a 1-form field generating an additional axion-like interaction. In a vacuum (i.e. with a trivial  $\kappa$ ), we find that adding this axionic interaction adapts the combined Maxwell-Ampère-Gauss equation ( $\Psi \langle F \rangle = J$ ) into

$$d \star F + \zeta_{\text{top}} \wedge F = J. \quad (4)$$

In this formalism, the 2-form  $F$  is untwisted, while the  $\zeta_{\text{top}}$  and  $J$  are twisted. We denote the axion current  $\zeta_{\text{top}}$  a “topological” axion since it has topological consequences distinct from those axions typically used in models of axion–electromagnetism interaction. We can compare and contrast the  $\zeta_{\text{top}}$  model with the standard proposal for the nature of the (still hypothetical) axion particle. The standard axions are given by a twisted scalar field  $\phi_{\text{std}} \in \Gamma \Lambda^0 \mathcal{M}$ , and their coupling with the electromagnetic field in vacuum is given by

$$d \star F + d\phi_{\text{std}} \wedge F = J. \quad (5)$$

We could therefore obtain (4) by insisting that  $\zeta_{\text{std}}$  is exact, i.e.  $d\phi_{\text{std}} = \zeta_{\text{std}}$ . However, it is then no longer possible for a field  $Z_{\text{std}}$  to act as a *source* for topological axions, since this would imply  $Z_{\text{std}} = d\zeta_{\text{std}} = d^2\phi_{\text{std}} = 0$ . We show below that to break global charge conservation requires topological axions, for which  $Z_S = d\zeta_{\text{top}} \neq 0$ . This is consistent with local charge conservation provided they satisfy the constraint  $Z_S \wedge F = 0$ . The topological axions utilised here are therefore distinct from the standard axion hypothesis, wherein  $d\phi_{\text{std}} = \zeta_{\text{std}}$ . Nevertheless, since even standard axions have not been detected yet, a widening of axionic theory to include such topological axions is not ruled out by any experimental results to date.

### III. THE FUTURE REGION OF A TEMPORARY SINGULARITY

Before discussing how global charge conservation can be violated in a spacetime supporting topological axions, we would like to clarify some aspects of the singularity and its surrounding manifold that together provide the backcloth of our construction.

Specifying whether a spacetime has a temporary singularity is subtle since the singularity itself is not part of the spacetime. There are plethora of definitions regarding singularities and completeness [1, 2]. The approach taken here is to state that a spacetime  $\mathcal{M}$  has a **temporary singularity** if there exists a topological 3-sphere  $\mathcal{U} \subset \mathcal{M}$  which is *not* the boundary of a (compact) 4-dimensional ball. We see for example on figure 1 that  $\mathcal{U} = \partial \mathcal{N}$ , but  $\mathcal{N}$  is not a 4-dimensional ball as it has a hole in it. This 3-sphere  $\mathcal{U}$  separates  $\mathcal{M}$  into two regions which can be called the “inside” and “outside”. The inside region is the one that has the temporary singularity, and the outside region goes off to infinity, as depicted on the Penrose diagram [28] on figure 2. In what follows

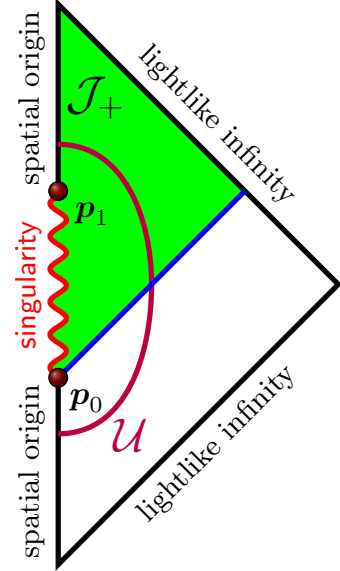


FIG. 2. Penrose diagram for a temporary timelike singularity, at the origin, between the points  $p_0$  and  $p_1$ . Since light rays travel at  $45^\circ$  on these diagrams, the future of the singularity (its “causal cone”) consists of both the light cone or null cone (blue line), and the green region within it. This Penrose diagram contains essentially the same information as the more general view given in figure 1, but with its lightlike infinity boundaries mapped nonlinearly down to a finite extent. With time passing vertically upwards, the radial distance extends horizontally rightwards, away from the time axis. The purple line denoted  $\mathcal{U}$  is a 3-sphere, and the region inside  $\mathcal{U}$  includes the singularity.

we assume there is precisely one temporary singularity, i.e. inside the 3-sphere  $\mathcal{U}$  there do not exist two or more 3-spheres inside each of which is a temporary singularity, although it is easy to extend the analysis. Also, if we were to consider the case of a temporary black hole, then in addition to containing a temporary singularity, the spacetime would also require the properties of the metric to be specified, i.e. the existence of an event horizon (see figure 3), and the metric becoming singular as the singularity is approached.

Of course there are many such 3-spheres which surround the temporary singularity and we exploit this to define the future  $\mathcal{J}_+$  of the singularity. We say that a point  $p \in \mathcal{J}_+$  if for all 3-spheres  $\mathcal{U}$  surrounding the singularity and with  $p$  outside  $\mathcal{U}$  then there exists a causal curve (timelike or lightlike) which passes from  $\mathcal{U}$  to  $p$ . Conversely, we say that  $p \notin \mathcal{J}_+$  if there exists a 3-sphere  $\mathcal{U}$  surrounding the singularity, with  $p$  on the outside of  $\mathcal{U}$ , which does not intersect the backward causal cone of  $p$ .

As an example, let  $\mathcal{M} = \mathbb{R}^4 \setminus \{0\}$  be Minkowski space excluding the origin, then

$$\mathcal{J}_+ = \left\{ (t, x, y, z) \mid t \geq \sqrt{x^2 + y^2 + z^2} \right\}. \quad (6)$$

represents the future of the excised origin as shown in

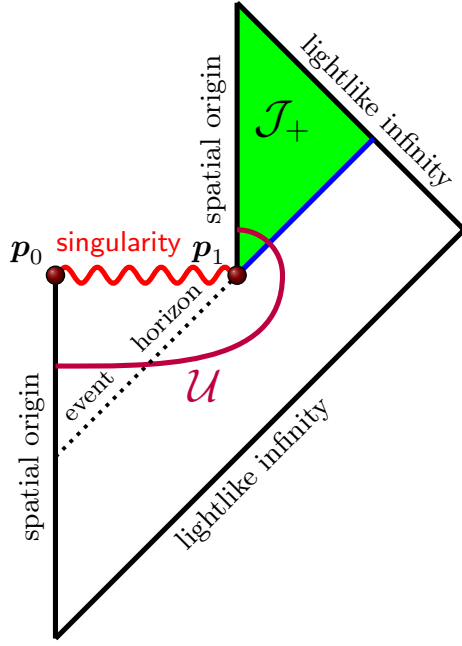


FIG. 3. Penrose diagram for a temporary spatial singularity, perhaps due to a forming then evaporating black-hole. Using the same conventions as figure 2, here the spacelike singularity is instead extended horizontally, thus creating the event horizon, and giving the correct causal structure. The purple line is a 3-sphere  $\mathcal{U}$ , and the region inside  $\mathcal{U}$  includes the singularity.

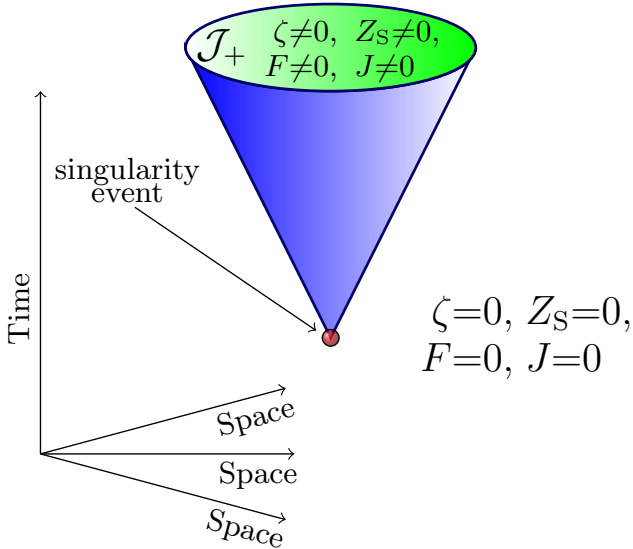


FIG. 4. A “singularity event” is excised from spacetime. The causal cone of this singularity is outlined by the light cone (blue) and its interior (green). The resulting non-trivial topology, in concert with the demotion of  $\mathbf{D}$  and  $\mathbf{H}$  to mere gauge fields, allows global charge conservation to be broken. Our analytic solution achieving this has that in the region inside the causal cone the fields vary in time and space, but that outside the causal cone they are everywhere zero.

figure 4. This example will be used in section V below to construct a combined electromagnetic and axion field configuration which breaks global charge conservation.

A more general example of a temporary singularity can be constructed by considering a spacetime  $\mathcal{M}_{\text{sup}}$  and then excluding a compact set  $\mathcal{I} \subset \mathcal{M}_{\text{sup}}$ , so that  $\mathcal{M} = \mathcal{M}_{\text{sup}} \setminus \mathcal{I}$ . Any 3-sphere surrounding  $\mathcal{I}$  is not the boundary of a compact 4-dimensional ball. An example of  $\mathcal{I}$  is a finite interval with end points  $p_0, p_1 \in \mathcal{I}$  as shown in Fig. 1. Let  $\mathcal{J}_+^{\text{sup}}(\mathcal{I}) \subset \mathcal{M}_{\text{sup}}$  be the future causal cone of  $\mathcal{I}$ . Then  $\mathcal{J}_+^{\text{sup}}(\mathcal{I}) \setminus \mathcal{I} \subset \mathcal{M}$  and

$$\mathcal{J}_+ = \mathcal{J}_+^{\text{sup}}(\mathcal{I}) \setminus \mathcal{I} \quad (7)$$

This is shown in appendix B. Thus the definition of  $\mathcal{J}_+$  coincides with the usual definition of the future causal cone for  $\mathcal{I}$ .

However, even this more general construction is still not the same as that for a temporary black hole. In section VI we will link the above examples using the techniques of transformation optics, in order to show that our conclusions based on a point singularity are in fact significantly more general.

#### IV. TECHNICAL INGREDIENTS FOR GLOBAL CHARGE CONSERVATION VIOLATION

We can now state precisely the technical ingredients leading to our solution that manifests non-conservation of global charge. Since we only consider topological axions, from now on we write the axion current  $\zeta_{\text{top}}$  as just  $\zeta$ . In order to break global charge conservation, we require a spacetime  $\mathcal{M}$  with a temporary singularity, with the future causal cone  $\mathcal{J}_+$  as described in section III, and the model of electromagnetism described in section II, with its topological axions, i.e.

- (i) An electromagnetic field  $F \in \Gamma\Lambda^2\mathcal{M}$  with support only in  $\mathcal{J}_+$ .
- (ii) An electric current  $J \in \Gamma\Lambda^3\mathcal{M}$  with support only in  $\mathcal{J}_+$ .
- (iii) An *axion* current  $\zeta \in \Gamma\Lambda^1\mathcal{M}$  with support only in  $\mathcal{J}_+$ ; and an *axion* source  $Z_S \in \Gamma\Lambda^2\mathcal{M}$ , which also has support only in  $\mathcal{J}_+$ .

The fields  $F$ , the electric current  $J$ , and the axion current  $\zeta$ , and axion source  $Z_S$  all satisfy the following criteria (a) to (d):

- (a) The vacuum Maxwell axion relations (4).
- (b) The monopole free condition

$$dF = 0. \quad (8)$$

(c) The local conservation of charge

$$dJ = 0. \quad (9)$$

(d) The axions have a source term given by

$$d\zeta = Z_S. \quad (10)$$

The final and most important criterion that we require (i) to (iii) satisfy is:

(e) the total charge is *not* globally conserved.

Obviously, *outside* the future causal cone  $\mathcal{J}_+$ , the current  $J = 0$ ; and for any spatial hypersurface  $\Sigma_-$  which does not intersect the  $\mathcal{J}_+$  we have

$$\int_{\Sigma_-} J = 0. \quad (11)$$

Therefore, to show that the last criterion (e) is satisfied we need that for a spatial hypersurface  $\Sigma_+$  which intersects  $\mathcal{J}_+$  we have

$$Q_+ = \int_{\Sigma_+} J \neq 0. \quad (12)$$

“Away from” the temporary singularity, i.e. if there is a topological 3-sphere which surrounds the temporary singularity, but which does not intersect  $\Sigma_+$  (the region under consideration), local charge conservation (9) implies global charge conservation. Hence  $Q_+$  is independent of  $\Sigma_+$  as long as  $\Sigma_+$  is away from the temporary singularity. Thus for any topological 3-sphere  $\mathcal{U}$  surrounding the temporary singularity we deduce (cf. figure 5)

$$Q_+ = \int_{\mathcal{U}} J. \quad (13)$$

The axion source  $Z_S$  is constrained by the electromagnetic field, and from (4), (8), (9) and (10) we have

$$Z_S \wedge F = 0. \quad (14)$$

One way to satisfy this constraint is to have an axion source entirely separate from the electromagnetic field, i.e. for the supports of  $Z_S$  and  $F$  to be disjoint. We might therefore think of  $Z_S$  as being somewhat analogous to a type-I superconductor that expels magnetic fields. However, this complete separation could be relaxed if we wished to give  $Z_S$  more freedom.

The 3+1 split of  $F$  and  $Z_S$  are given by

$$\begin{aligned} F &= -dt \wedge E + \star(dt \wedge B) \\ \text{and} \quad Z_S &= dt \wedge Z_{SE} + \star(dt \wedge Z_{SB}) \end{aligned} \quad (15)$$

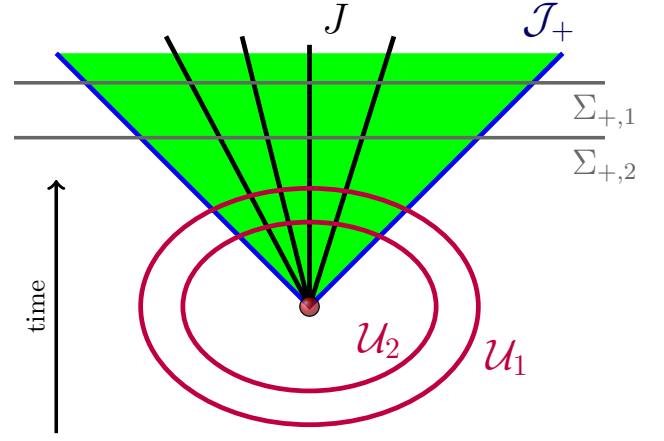


FIG. 5. Charge integral, as per (12) and (13); using the representation of forms as lines and surfaces given in appendix A. The conserved current  $J$  can be represented as worldlines (black), and the integral of the form over a hypersurface  $\Sigma_{+,i}$  is given by the number of lines that cross it – one may think of it as counting the number of charge at that time. Since there are no charges outside  $\mathcal{J}_+$  (bounded by blue lines) then clearly  $Q_+ = \int_{\mathcal{U}_1} J = \int_{\mathcal{U}_2} J = \int_{\Sigma_{+,1}} J = \int_{\Sigma_{+,2}} J$ .

then (14) becomes

$$g(E, Z_{SB}) + g(B, Z_{SE}) = 0 \quad (16)$$

where  $g$  is the spacetime metric<sup>3</sup>.

## V. CONSTRUCTION OF $F$ AND $\zeta$

We now proceed to define explicit forms for  $F$  and  $\zeta$  that satisfy criteria (a)–(e) above. In what follows, for convenience we specify particular sizes –  $\frac{3}{10}$ ,  $\frac{5}{10}$ , and so on – but any other convenient sizing that matches the requirements is equally useful.

Note that outside the causal cone  $\mathcal{J}_+$ ,  $F$  and  $\zeta$  are both zero, and to ensure the solution remains well behaved we construct them using bump functions. For this construction,  $\mathcal{M}$  is Minkowski spacetime excluding the origin and  $\mathcal{J}_+$  is given by (6). We will use three bump functions, denoted  $f_1(r)$ ,  $f_2(z)$ , and  $f_3(\rho)$ . They are smooth, non-negative functions of the type shown in figure 6 where

$$f_1(r) = \begin{cases} 1 & r < \frac{3}{10}, \\ \text{strictly decreasing} & \frac{3}{10} < r < \frac{5}{10}, \\ 0 & r > \frac{5}{10}, \end{cases} \quad (17)$$

<sup>3</sup> If we further assume that  $A \wedge Z_S = 0$ , where  $A$  is the electromagnetic potential, then (4) follows by varying the action

$$S[A] = \int (\frac{1}{2} dA \wedge \star dA - A \wedge J + \frac{1}{2} A \wedge \zeta \wedge dA)$$

with respect to  $A$ , where  $F = dA$ . In the action above the first term gives  $d \star F$ , the second  $-J$ , and the third  $\zeta \wedge F - A \wedge Z_S = \zeta \wedge F$ . However the constraint  $A \wedge Z_S = 0$  is harder to derive from an action.



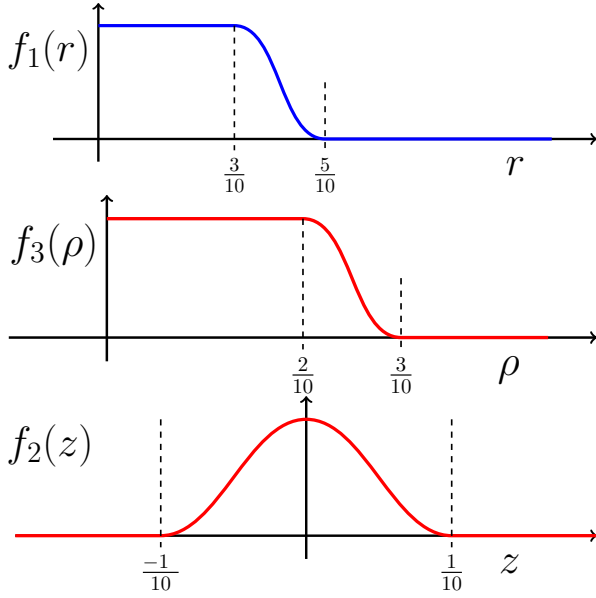


FIG. 6. The three smooth “bump functions” used to construct our axisymmetric field solutions. There is one bump function defined for each of the radial  $r$  coordinate, the longitudinal  $z$ , and the “torus-radial”  $\rho$ : i.e.  $f_1(r)$ ,  $f_2(z)$ , and  $f_3(\rho)$ .

and

$$f_2(z) = \begin{cases} \text{positive for} & |z| < \frac{1}{10}, \\ 0 & \text{for } |z| > \frac{1}{10}, \end{cases} \quad (18)$$

and

$$f_3(\rho) = \begin{cases} 1 & \rho < \frac{2}{10}, \\ \text{strictly decreasing} & \frac{2}{10} < \rho < \frac{3}{10}, \\ 0 & \rho > \frac{3}{10}. \end{cases} \quad (19)$$

First, we construct the axion part  $\zeta$  in cylindrical polars  $(t, r, \theta, z)$ , and with  $t > 0$  let

$$\zeta = f_1\left(\frac{r}{t}\right) f_2\left(\frac{z}{t}\right) d\left(\frac{z}{t}\right), \quad (20)$$

so that

$$Z_S = d\zeta = f_1'\left(\frac{r}{t}\right) f_2\left(\frac{z}{t}\right) d\left(\frac{r}{t}\right) \wedge d\left(\frac{z}{t}\right), \quad (21)$$

where from (21) the support of  $Z_S$  is in the region when  $|z/t| \leq \frac{1}{10}$  and  $\frac{3}{10} \leq r/t \leq \frac{5}{10}$ .

Second, we let the electromagnetic potential  $A$ , which will define  $F$ , be given by

$$A = f_3\left(\frac{\rho}{t}\right) d\theta, \quad (22)$$

where

$$\rho^2 = z^2 + \left(r - \frac{4}{10}\right)^2. \quad (23)$$

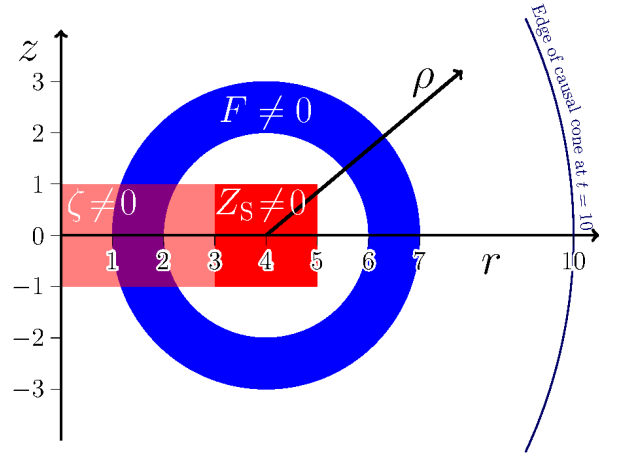


FIG. 7. The support of the electromagnetic field  $F$  (blue annulus), the axion current  $\zeta$  (light red and dark red blocks), and the axion source  $Z_S$  (dark red block), at the moment when  $t = 10$ . The region where  $\zeta \wedge F \neq 0$  is given by the intersection of the blue and light red regions. The figure is rotated about the  $z$ -axis, as seen in figure 12. This means that the support of  $F$  (blue) becomes a solid hollow torus (as in figures 10 and 11); the support of  $Z_S$  (dark red) becomes a solid torus with a square cross section (as in figures 8 and 11); and the support of  $\zeta$  (light and dark red) becomes a thick disc (as in figure 9).

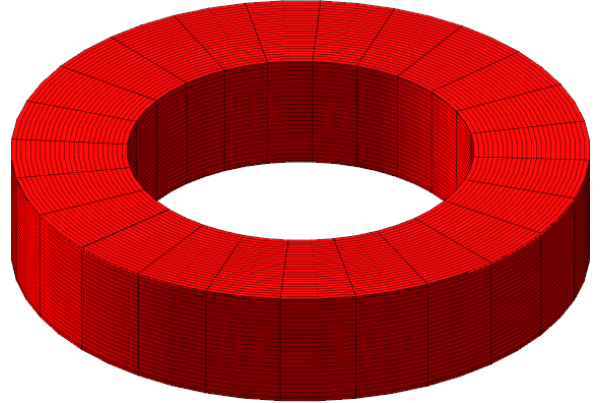


FIG. 8. The support of the axion source  $Z_S$  (dark red), at  $t = 10$ , as a 3d plot.

so that

$$\begin{aligned} F = dA &= f_3'\left(\frac{\rho}{t}\right) d\left(\frac{\rho}{t}\right) \wedge d\theta \\ &= f_3'\left(\frac{\rho}{t}\right) \frac{1}{t^2} (t d\rho \wedge d\theta - \rho dt \wedge d\theta) \\ &= f_3'\left(\frac{\rho}{t}\right) \frac{1}{t^2 \rho} [tz dz \wedge d\theta + t(r - \frac{4}{10}) dr \wedge d\theta - \rho^2 dt \wedge d\theta] \end{aligned} \quad (24)$$

From (24) we see that the support of  $F$  is when  $f_3'(\rho/t) \neq 0$ , i.e. when  $\frac{2}{10} \leq \rho/t \leq \frac{3}{10}$ .

The specifications (20) and (22) mean that for  $r^2 + z^2 > t^2$ , both  $F = 0$  and  $\zeta = 0$ ; thus the support of these lie inside the causal cone  $\mathcal{J}_+$ . Further, the

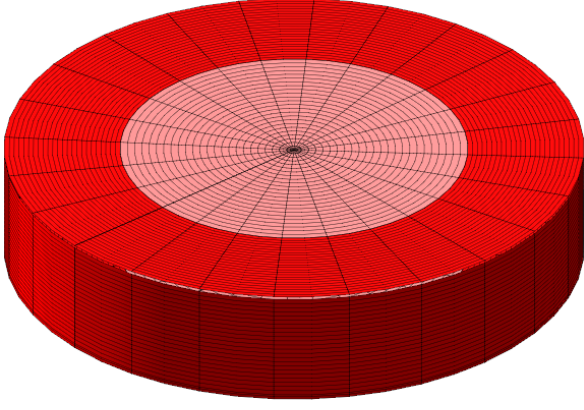


FIG. 9. The support of the axion current  $\zeta$  (both light red and dark red parts) and the axion source  $Z_S$  (dark red only), at  $t = 10$ , as a 3d plot.

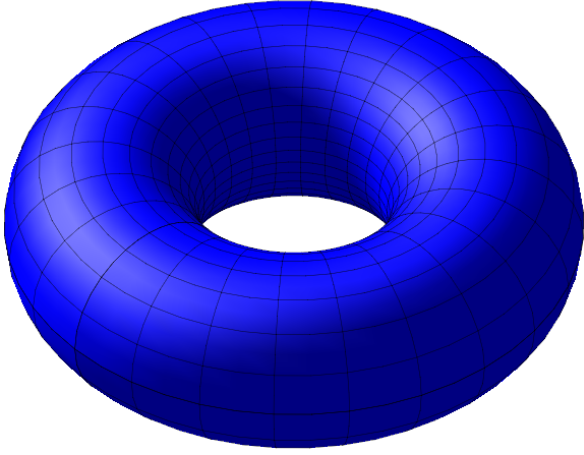


FIG. 10. The support of the electromagnetic field  $F$  (blue), at  $t = 10$ , as a 3d plot. According to its definition in (24), and as can be seen from figure 11, this is not solid, but is a torus-shaped thick but hollow shell.

supports of  $Z_S$  and  $F$  are disjoint, which means that (14) is satisfied.

The various fields are illustrated in figure 7 which delineates the support of each field at  $t = 10$ .

These can be seen pictorially in figure 7, as well in the 3-dimensional versions of figures 8–11. A cut at time  $t = 10$  and  $z = 0$  is shown in figure 12. It is also possible to represent the forms  $F$ ,  $Z_S$ ,  $\zeta$ ,  $\zeta \wedge F$  as dots, lines and surfaces [29], as described in the Appendix and shown on figure 17.

To visualise this electromagnetic construction, it is helpful to consider the different support regions at a single moment in time  $t$ . Following the conventions in figure 7, they form the following shapes:

- The region where the axion source  $Z_S \neq 0$  forms a solid torus with a square cross section, as shown in dark red in figures 8 and 11.

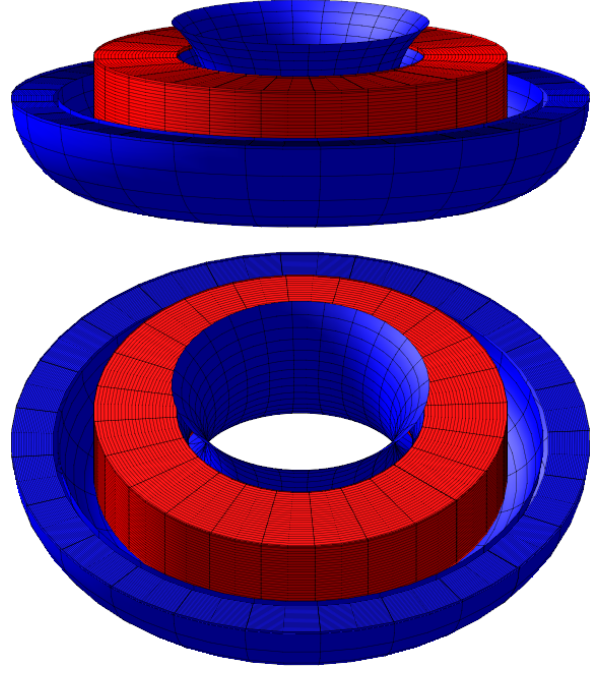


FIG. 11. The combined support of the axion source  $Z_S$  (red) and a cut of the support of the electromagnetic field  $F$  (blue), shown in two views.

- The region where the axion current  $\zeta \neq 0$  forms a thick disk, which is bounded and includes the region where  $Z_S \neq 0$ , as shown in figures 9.
- The region where the electromagnetic field  $F \neq 0$  forms a hollow torus with thick surfaces, as shown in blue on figures 10 and 11.

### Charge

Since the total charge present before the singularity is exactly zero, any finite amount afterwards indicates that global charge conservation has been violated – despite the eminently reasonable starting points (i) to (iii) and criteria (a) to (d).

The total charge  $Q_+$  in any time slice after the singularity, given by

$$Q_+ = \int_{\mathbb{R}^3} (d \star F + \zeta \wedge F) = Q_{\text{EM}} + Q_{\text{ax}}, \quad (25)$$

where  $Q_{\text{EM}} = \int_{\mathbb{R}^3} d \star F$  and  $Q_{\text{ax}} = \int_{\mathbb{R}^3} \zeta \wedge F$ . First, let us consider the contribution  $Q_{\text{EM}}$ . Such a contribution would appear as a current in the blue region of Fig. 7, and the result could easily be calculated. However, we can instead simply observe that for any fixed  $t$  time slice, wherein  $F$  has compact support, that

$$Q_{\text{EM}} = \int_{\mathbb{R}^3} d \star F = \int_{\text{Boundary}} \star F = 0. \quad (26)$$

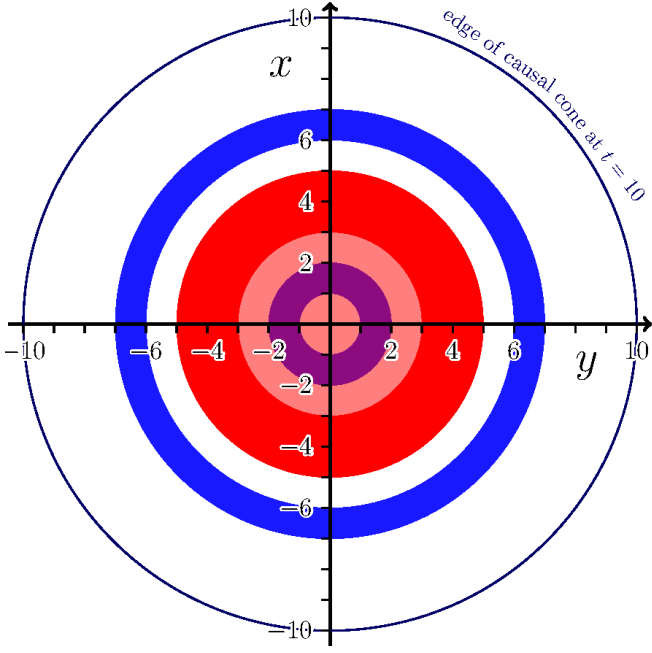


FIG. 12. An alternative view of the supports of the electromagnetic field  $F$  (blue), the axion current  $\zeta$  (light and dark red), and the axion source  $Z_S$  (dark red), at the moment when  $t = 10$  on the slice  $z = 0$ .

This now leaves us to calculate the contribution due to axionic currents,  $Q_+ = Q_{\text{ax}} = \int_{\mathbb{R}^3} \zeta \wedge F$ . The fact that  $\zeta \wedge F$  is closed (i.e.  $d\zeta \wedge F = 0$ ) implies local charge conservation. However, since  $\zeta \wedge F$  is not exact (it cannot be written as the exterior derivative of a two-form) the above argument using Stokes' theorem leading to  $Q_{\text{EM}} = 0$  does not apply here. In fact, for our constructed  $\zeta$  and  $F$ , we now show that  $Q_{\text{ax}} \neq 0$ .

Now note that the intersection of the supports of  $F$  and  $\zeta$  is when

$$|z| \leq \frac{1}{10}t, \quad r \leq \frac{5}{10}t, \quad \left(\frac{2}{10}t\right)^2 \leq z^2 + \left(r - \frac{4}{10}t\right)^2 \leq \left(\frac{3}{10}t\right)^2.$$

This implies  $r < \frac{3}{10}t$ , so that

$$\zeta = f_2\left(\frac{z}{t}\right) d\left(\frac{z}{t}\right). \quad (27)$$

Thus

$$\begin{aligned} \zeta \wedge F &= \frac{1}{t} f_2\left(\frac{z}{t}\right) dz \wedge f_3'\left(\frac{\rho}{t}\right) \frac{1}{t^2 \rho} \times \\ &\quad [t z dz \wedge d\theta + t \left(r - \frac{4}{10}\right) dr \wedge d\theta - \rho dt \wedge d\theta] \\ &= \frac{1}{t^3 \rho} f_2\left(\frac{z}{t}\right) f_3'\left(\frac{\rho}{t}\right) \times \\ &\quad \left[t \left(r - \frac{4}{10}\right) dz \wedge dr \wedge d\theta - \rho dz \wedge dt \wedge d\theta\right]. \end{aligned}$$

Integrating for some specified time  $t > 0$  gives the axion

contribution to the total charge  $Q_+$ :

$$\begin{aligned} Q_+ &= \int_{\theta=0}^{2\pi} \int_{z=-\frac{1}{10}}^{\frac{1}{10}} \int_{r=\frac{1}{10}}^{\frac{3}{10}} \frac{\left(r - \frac{4}{10}\right)}{t^2 \rho} f_2\left(\frac{z}{t}\right) f_3'\left(\frac{\rho}{t}\right) dz \wedge dr \wedge d\theta \\ &= 2\pi \int_{z=-\frac{1}{10}}^{\frac{1}{10}} \int_{r=\frac{1}{10}}^{\frac{3}{10}} \frac{\left(r - \frac{4}{10}\right)}{\rho} f_2(z) f_3'(\rho) dz \wedge dr \\ &= 2\pi \int_{z=-\frac{1}{10}}^{\frac{1}{10}} \int_{r=\frac{1}{10}}^{\frac{3}{10}} \frac{\left(r - \frac{4}{10}\right)}{\sqrt{z^2 + \left(r - \frac{4}{10}\right)^2}} f_2(z) \times \\ &\quad f_3'\left(\sqrt{z^2 + \left(r - \frac{4}{10}\right)^2}\right) dz \wedge dr. \end{aligned}$$

This is clearly independent of  $t$  and so is a conserved quantity for  $t > 0$ . Now we can see that it is possible for  $Q_+ \neq 0$ ; by inspection of the integrand we have  $r - \frac{4}{10} < 0$ ,  $f_2(z) > 0$  and  $f_3'(\rho) < 0$  hence  $Q_+ \neq 0$ . The non-zero charge originates from both the effusion of  $F$  and  $\zeta$  from the singularity, and the fact that  $\zeta$  is not exact.

As a result, our claim, which would normally be extremely contentious, is that total charge is not globally conserved, i.e. our criterion (e) can be met – at least in the context of the electromagnetic model presented here. Our conclusion is that electromagnetic models do not necessarily enforce charge conservation; and this can be said not merely as an abstract claim [9], but one grounded in the extant mathematical solution we present here. It remains possible, however, that global charge conservation could be enforced by other physical mechanisms.

### Visualisation

Although we have specified the mathematical construction of our non-conserving solution, it is worthwhile describing in more visual terms what such a construction would look like.

This is, in fact, relatively easy. We have already seen the toroidal structure of the axion sources and field patterns required in figures 8–11, but only at a single instance in time. Turning this into a dynamic picture now requires us only to observe that the arguments of the bump functions used in (20) and (22) all contain the factor  $r/t$ . Thus any point notionally fixed on the axion source distribution must hold  $r/t$  constant; as time passes and  $t$  increases,  $r$  also gets larger. The toroidal construction therefore expands, sized in fixed proportion to the spatial cross-section of the future causal cone of the singularity.

Although we have constructed our solution as if the combined axionic and electromagnetic fields were *emerging* from the singularity, it is easily recast in a time-reversed form where the construction is instead shrinking and vanishing *into* the singularity.

In appendix A we see how to visualise the fields  $Z_S$ ,  $\zeta$ , and  $F$  as submanifolds.



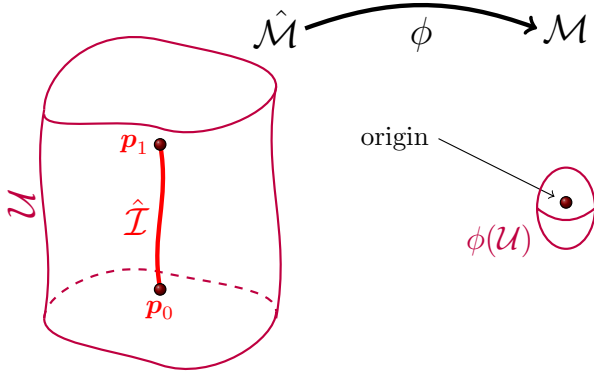


FIG. 13. The diffeomorphism  $\phi : \hat{\mathcal{M}} \rightarrow \mathcal{M}$  which maps a topological 3-sphere  $\mathcal{U}$  surrounding the temporary singularity to a topological 3-sphere  $\phi(\mathcal{U})$  surrounding the origin.

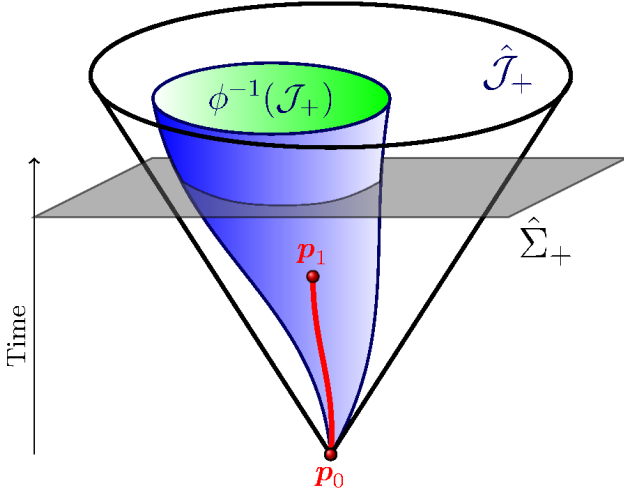


FIG. 14. The domains in the morphed spacetime  $\hat{\mathcal{M}}$ . The distorted blue cone  $\phi^{-1}(\mathcal{J}_+)$  is the causal cone pre-image of the causal cone  $\mathcal{J}_+ \subset \mathcal{M}$ . This lies inside the future causal cone  $\hat{\mathcal{J}}_+$  of the temporary singularity, which is shown as an outlined white cone. The temporary singularity, which is not part of  $\hat{\mathcal{M}}$ , is indicated by the red curve between  $p_0$  and  $p_1$ . Here,  $\hat{\Sigma}_+$  is an arbitrary hypersurface intersecting  $\hat{\mathcal{J}}_+$  away from the singularity.

## VI. A TEMPORARY SINGULARITY AND TRANSFORMATION ELECTROMAGNETISM

We would now like to extend the results of the previous sections, which treated a point-like singularity, to allow for a singularity that lives for a finite time.

Let  $\hat{\mathcal{M}}$  with metric  $\hat{g}$  be a spacetime which represents a temporary singularity as shown in Fig. 1. We assume we can that a diffeomorphism  $\phi : \hat{\mathcal{M}} \rightarrow \mathcal{M}$  can be constructed

- (α) Any topological 3-sphere which surrounds the temporary singularity in  $\hat{\mathcal{M}}$  is mapped to a topological 3-sphere which surrounds the instantaneous singularity in  $\mathcal{M}$ ; see figure 13.

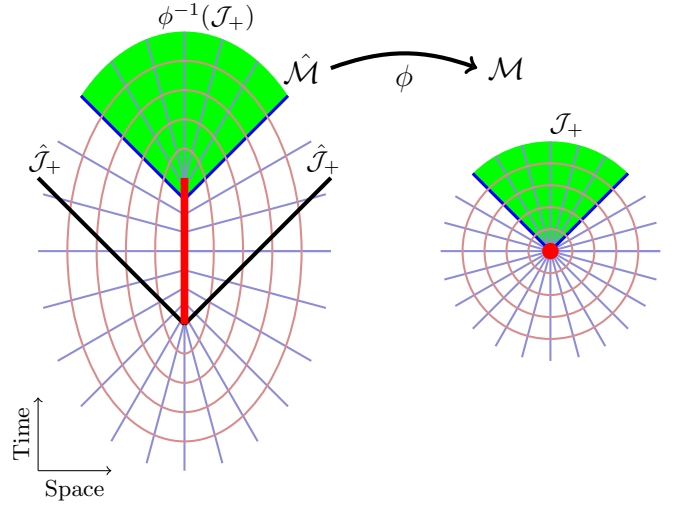


FIG. 15. The diffeomorphism  $\phi$ , given by (28) which leads to a timelike singularity indicated by the red line. Here  $\hat{\mathcal{J}}_+$  is bounded by the thick black lines whereas  $\phi^{-1}(\mathcal{J}_+)$  is given by the green segment. The thick black lines are parallel to the boundary of the  $\phi^{-1}(\mathcal{J}_+)$ . The blue-gray lines in  $\hat{\mathcal{M}}$  are mapped to the radial lines on  $\mathcal{M}$ , likewise the light red in  $\hat{\mathcal{M}}$  are mapped to circles on  $\mathcal{M}$ . It is crucial to note that whilst  $\phi$  maps  $\hat{\mathcal{M}}$  to  $\mathcal{M}$ , the timelike line singularity is not contained within  $\hat{\mathcal{M}}$ , nor is the point singularity contained within  $\mathcal{M}$ , and so the mapping remains consistent with  $\phi$  being a diffeomorphism.

- (β) The pre-image  $\phi^{-1}(\mathcal{J}_+)$  of the forward causal cone of the origin in  $\mathcal{M}$  is enclosed within the forward causal cone  $\hat{\mathcal{J}}_+$  of the temporary singularity; see figure 14.

An example of such a diffeomorphism is given when  $\mathcal{M}$  is Minkowski spacetime excluding the origin, and  $\hat{\mathcal{M}}$  is Minkowski spacetime excluding the line  $\hat{\mathcal{I}} = \{(\hat{t}, 0, 0, 0), -1 \leq \hat{t} \leq 1\}$ . The interval  $\hat{\mathcal{I}}$  would be timelike in Minkowski spacetime, and the diffeomorphism  $\phi : \hat{\mathcal{M}} \rightarrow \mathcal{M}$  is given implicitly by

$$\begin{aligned} \hat{t} &= t \left[ 1 + (t^2 + x^2 + y^2 + z^2)^{-1/2} \right], & \hat{x} &= x, \\ \hat{y} &= y & \text{and} & \hat{z} = z, \end{aligned} \quad (28)$$

as depicted in figure 15. This diffeomorphism demonstrates that even though we cannot use a diffeomorphism to map a point into a line, we can nevertheless map the region around a point, into a region around a line.

An example with a spacelike temporary singularity by  $\hat{\mathcal{M}} = \mathbb{R}^4 \setminus \hat{\mathcal{I}}, \hat{\mathcal{I}} = \{(0, \hat{x}, 0, 0), -1 \leq \hat{x} \leq 1\}$  is  $\phi : \hat{\mathcal{M}} \rightarrow \mathcal{M}$  given implicitly by

$$\begin{aligned} \hat{t} &= t, & \hat{x} &= x \left[ 1 + (t^2 + x^2 + y^2 + z^2)^{-1/2} \right], \\ \hat{y} &= y & \text{and} & \hat{z} = z, \end{aligned} \quad (29)$$

as depicted in figure 16.

In the general case, with  $\phi$  satisfying (α) and (β) above, let  $\hat{\star}$  be the Hodge dual in  $\hat{\mathcal{M}}$  corresponding to the metric

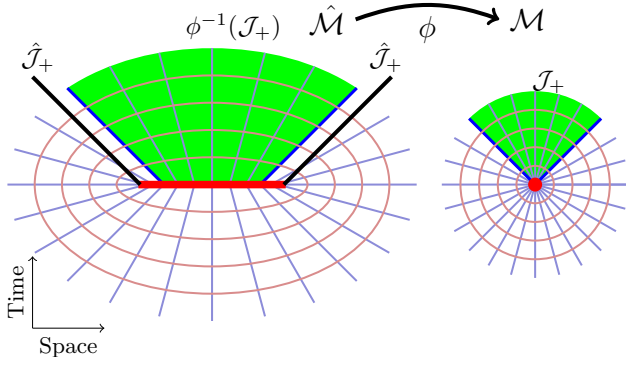


FIG. 16. The diffeomorphism  $\phi$ , given by (29), which leads to a spacelike singularity, given by the red line. The conventions are as in figure 15.

$\hat{g}$ , and let  $\hat{F} \in \Gamma\Lambda^2\hat{\mathcal{M}}$ ,  $\hat{\zeta} \in \Gamma\Lambda^1\hat{\mathcal{M}}$ ,  $\hat{Z}_S \in \Gamma\Lambda^2\hat{\mathcal{M}}$  and  $\hat{J} \in \Gamma\Lambda^3\hat{\mathcal{M}}$  be the corresponding fields/sources on  $\hat{\mathcal{M}}$  given respectively by

$$\begin{aligned} \hat{F} &= \phi^* F, \quad \hat{\zeta} = \phi^* \zeta, \quad \hat{Z}_S = \phi^* Z_S \\ \text{and} \quad \hat{J} &= \phi^* J + d(\hat{\star} \phi^* F - \phi^* \star F) \end{aligned} \quad (30)$$

where  $\phi^* : \Gamma\Lambda^2\hat{\mathcal{M}} \rightarrow \Gamma\Lambda^2\hat{\mathcal{M}}$  is the pullback of  $\phi$ , which, we note, commutes with the exterior derivative [30]. The latter two terms on the right hand side of the equation for  $\hat{J}$  ensure that  $\hat{F}$ ,  $\hat{\zeta}$ , and  $\hat{J}$  satisfy an equation analogous to (4). In fact, all the induced fields satisfy equations analogous to (4), (8), (9), (10), and (14), i.e.

$$\begin{aligned} d\hat{\star}\hat{F} + \hat{\zeta} \wedge \hat{F} &= \hat{J}, \quad d\hat{F} = 0, \quad d\hat{J} = 0, \\ d\hat{\zeta} &= \hat{Z}_S \quad \text{and} \quad \hat{Z}_S \wedge \hat{F} = 0. \end{aligned} \quad (31)$$

Let  $\hat{\Sigma}_+$  be a spacelike hypersurface which intersects  $\hat{J}_+$  and is away from the temporary singularity. Then, from (13) and the fact that integrals are preserved under diffeomorphism, we have

$$\begin{aligned} \hat{Q}_+ &= \int_{\hat{\Sigma}_+} \hat{J} = \int_{\hat{\mathcal{U}}} \hat{J} = \int_{\hat{\mathcal{U}}} [\phi^* J + d(\hat{\star} \phi^* F - \phi^* \star F)] \\ &= \int_{\hat{\mathcal{U}}} \phi^* J + \int_{\partial\hat{\mathcal{U}}} (\hat{\star} \phi^* F - \phi^* \star F) = \int_{\hat{\mathcal{U}}} \phi^* J \\ &= \int_{\mathcal{U}} J = Q_+ \neq 0. \end{aligned} \quad (32)$$

where  $\hat{\mathcal{U}}$  is a topological 3-sphere which surrounds the singularity and  $\mathcal{U} = \phi(\hat{\mathcal{U}})$ .

Again we have satisfied (i)–(iii) and (a)–(e) and we conclude that the global charge is not conserved in the more general spacetime  $\hat{\mathcal{M}}$ .

## VII. CONCLUSION

In this article, we have investigated the behaviour of charge conservation, a usually sacrosanct principle of standard electromagnetism. It has already been shown that it is possible to break global charge conservation whilst preserving local charge conservation [9], and this was done by considering an extension of Maxwell's equations where the excitation fields  $\mathbf{D}$  and  $\mathbf{H}$  are no longer physical fields, and placing this in a spacetime containing a temporary singularity. This situation is in common with other consequences of singularities, where it is said that since “physics breaks down”, anything might occur as a result. However, bearing in mind the H.G. Wells quote: “If anything is possible, then nothing is interesting”, we were motivated to find examples that constrain this inchoate sense of the possibilities.

Here we have substantiated a situation where a Maxwellian electromagnetism with an axionic coupling in a topologically non-trivial spacetime fails to conserve global charge, by mathematically specifying the required space and time dependence of the relevant fields. In this construction there are no fields before the advent of the singularity, and the axions and charge emerge from it; the scheme can even be time reversed so as to destroy correctly configured and collapsing arrangements of axions and charge. Attempts to recover global charge conservation by accounting for the axionic charge “in” the singularity (before it emerges into the universe) are bound to fail as we have deliberately restricted attention to situations where the singularity lives for a finite time. Further, our specification can be transformed by diffeomorphism to apply also to a range of related scenarios, including that for singularity that lives for a finite time. In doing this we have also demonstrated that although in a general sense anything might happen at a singularity, in practise *anything* will not. This is because the spacetime surrounding the singularity is subject to physical law, which constrains the means by which the “anything” can happen.

It is, however, certainly arguable that the form of the solutions is somewhat contrived, i.e. that no such field configuration will form randomly or be created naturally. However, in the spirit of Morris and Thorne's famous paper on wormholes [31] we can ask “What constraints do the laws of physics place on the activities of an arbitrarily advanced civilization?” Suppose an advanced civilization feels it is necessary to adjust the total charge of the universe, having predicted – or perhaps manufactured – the arrival of a temporary singularity. They will then be able to construct the fields  $F$ ,  $\zeta_{\text{top}}$  and  $Z_S$  in such a way that they will all vanish, along with axionically driven charge ( $Q_- = \int_{\Sigma_-} \zeta \wedge F$ ), into singularity.

Our conclusion appears to be at once startling and undeniable: global charge conservation cannot be guaranteed in the presence of axionic electromagnetic interaction.

- 
- [1] E. Curiel,  
The analysis of singular spacetimes,  
*Philosophy of Science* **66**, S119 (1999),  
also see  
[plato.stanford.edu/entries/spacetime-singularities](https://plato.stanford.edu/entries/spacetime-singularities).
- [2] J. Earman,  
Tolerance for spacetime singularities,  
*Foundations of Physics* **26**, 623 (1996).
- [3] M. A. Scheel and K. S. Thorne,  
Geometrodynamics: the nonlinear dynamics of curved spacetime,  
*Phys.-Usp.* **57**, 342 (2014).
- [4] A. D. Alawneh and R. P. Kanwal,  
Singularity methods in mathematical physics,  
*SIAM Review* **19**, 437 (1977).
- [5] N. R. Heckenberg, R. McDuff, C. P. Smith, and A. G. White,  
Generation of optical phase singularities by computer-generated holograms,  
*Opt. Lett.* **17**, 221 (1992).
- [6] S. A. R. Horsley, I. R. Hooper, R. C. Mitchell-Thomas, and O. Quevedo-Teruel,  
Removing singular refractive indices with sculpted surfaces,  
*Sci. Rep.* **4**, 4876 (2014).
- [7] S. Coleman and S. Hughes,  
Black holes, wormholes, and the disappearance of global charge,  
*Physics Lett. A* **309**, 246 (1993).
- [8] J. Earman,  
*Bangs, Crunches, Whimpers, and Shrieks: Singularities and Acausalities in Relativistic Spacetimes*  
(Oxford University Press, 1995).
- [9] J. Gratus, P. Kinsler, and M. W. McCall,  
Evaporating black-holes, wormholes, and vacuum polarisation: must they always conserve charge?,  
*Found. Phys.* **49**, 330 (2019).
- [10] J. Gratus, M. W. McCall, and P. Kinsler,  
Electromagnetism, axions, and topology: a first-order operator approach to constitutive responses provides greater freedom,  
*Phys. Rev. A* **101**, 043804 (2020).
- [11] M. E. Tobar, B. T. McAllister, and M. Goryachev,  
Modified axion electrodynamics as impressed electromagnetic sources through oscillating background polarization and magnetization,  
*Physics of the Dark Universe* **26**, 100339 (2019).
- [12] L. Visinelli,  
Axion-electromagnetic waves,  
*Mod. Phys. Lett. A* **28**, 1350162 (2013).
- [13] Y. N. Obukhov and F. W. Hehl,  
Measuring a piecewise constant axion field in classical electrodynamics,  
*Phys. Lett. A* **341**, 357 (2005).
- [14] I. Lindell and A. Sihvola,  
Soft-and-hard/DB boundary conditions defined by a skewon-axion medium,  
*IEEE Transactions on Antennas and Propagation* **61**, 768 (2013).
- [15] F. W. Hehl, Y. N. Obukhov, J.-P. Rivera, and H. Schmid,  
Relativistic analysis of magnetoelectric crystals: Extracting a new 4-dimensional P odd and T odd pseudoscalar from  $\text{Cr}_2\text{O}_3$  data,  
*Physics Lett. A* **372**, 1141 (2008).
- [16] R. Li, J. Wang, X.-L. Qi, and S.-C. Zhang,  
Dynamical axion field in topological magnetic insulators,  
*Nat. Phys.* **6**, 284 (2010).
- [17] L. Wu, M. Salehi, N. Koirala, J. Moon, and S. Oh,  
Quantized Faraday and Kerr rotation and axion electrodynamics of a 3D topological insulator,  
*Science* **354**, 1124 (2016).
- [18] E. J. Post,  
*Formal Structure of Electromagnetics*  
(Dover Publications, Mineola, N.Y., 1997).
- [19] A. Lakhtakia and T. G. Mackay,  
Axions, surface states, and the Post constraint in electromagnetics,  
*Proceedings of SPIE* **9558**, 95580C (2015).
- [20] J. L. Feng,  
Dark matter candidates from particle physics and methods of detection,  
*Annu. Rev. Astron. Astrophys.* **48**, 495 (2010).
- [21] L. S. Dolin,  
To the possibility of comparison of three-dimensional electromagnetic systems with non-uniform anisotropic filling,  
*Izv. Vyssh. Uchebn. Zaved. Radiofizika* **4**, 964 (1961).
- [22] J. B. Pendry, D. Schurig, and D. R. Smith,  
Controlling electromagnetic fields,  
*Science* **312**, 1780 (2006).
- [23] M. McCall, J. B. Pendry, V. Galdi, Y. Lai, S. A. R. Horsley, J. Li, J. Zhu, R. C. Mitchell-Thomas, O. Quevedo-Teruel, P. Tassin, V. Ginis, E. Martini, G. Minatti, S. Maci, M. Ebrahimpouri, Y. Hao, P. Kinsler, J. Gratus, J. M. Lukens, A. M. Weiner, U. Leonhardt, I. I. Smolyaninov, V. N. Smolyaninova, R. T. Thompson, M. Wegener, M. Kadic, and S. A. Cummer,  
Roadmap on transformation optics,  
*J. Opt.* **20**, 063001 (2018).
- [24] M. W. McCall, A. Favaro, P. Kinsler, and A. Boardman,  
A spacetime cloak, or a history editor,  
*J. Opt.* **13**, 024003 (2011).
- [25] P. Kinsler and M. W. McCall,  
The futures of transformations and metamaterials,  
*Photon. Nanostruct. Fundam. Appl.* **15**, 10 (2015).
- [26] J. Gratus, P. Kinsler, M. W. McCall, R. T. Thompson,  
On spacetime transformation optics: temporal and spatial dispersion,  
*New J. Phys.* **18**, 123010 (2016).
- [27] S. Abdolrahimi, D. N. Page, and C. Tzounis,  
Ingoing Eddington-Finkelstein metric of an evaporating black hole,  
*Phys. Rev. D* **100**, 124038 (2019).
- [28] C. W. Misner, K. S. Thorne, and J. A. Wheeler,  
*Gravitation*  
(W. H. Freeman, San Francisco, 1973).
- [29] J. Gratus,  
A pictorial introduction to differential geometry, leading to Maxwell's equations as three pictures,  
[ArXiv:1709.08492](https://arxiv.org/abs/1709.08492) (2017).
- [30] J. Baez and J. P. Muniain,  
*Gauge Fields, Knots and Gravity*

Form	Degree	Parity	Submanifold on timeslice	Colour
$F$	2	untwisted	1d circles in $(r, z)$ plane	blue
$\zeta$	1	twisted	2d disc in $(r, \theta)$ plane	light red
$Z_S$	2	twisted	1d circles in $(r, \theta)$ plane	dark red
$F \wedge \zeta$	3	twisted	0d dots	green

TABLE I. The four fields  $F$ ,  $\zeta$ ,  $Z_S$  and  $F \wedge \zeta$  and how they are depicted in figures 17 and 18.

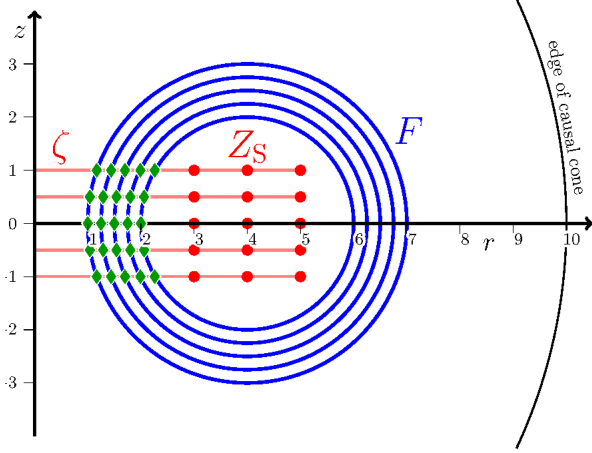


FIG. 17. Representing the four fields on a slice at  $\theta = 0$  at  $t = 10$ , showing the  $r, z$  plane. Here the timeslice submanifolds of  $F$  overlap the  $\theta = 0$  plane, and so are shown as blue circles, as per table I. The two axionic fields  $\zeta$  (light red) and  $Z_S$  (dark red) – have timeslice submanifolds that intersect with the  $\theta = 0$  plane, and so are depicted as lines and dots. Lastly, the points of the timeslice submanifold for  $\zeta \wedge F$  are shown as green diamonds. This is the same view as on figure 7.

(World Scientific, 1994).

- [31] M. S. Morris and K. S. Thorne, Wormholes in spacetime and their use for interstellar travel: A tool for teaching general relativity, *Am. J. Phys.* **56**, 395 (1988).

## Appendix A: Depicting forms as curves and surfaces.

It can be extremely useful to represent forms pictorially by dots, curves and surfaces [29], because once the conventions are learnt, it enables information to be conveyed more easily and more accurately. In 4 dimensions a 1-form is given by 3-dimensional volumes, a 2-form by 2-dimensional surfaces and a 3-form by 1-dimensional curves. Closed forms are submanifolds that do not have boundaries, while non-closed forms do have boundaries.

These submanifolds (forms) have an orientation, where untwisted forms have an external orientation while twisted forms have internal orientation. To show these submanifolds for our field solution, we have used two slices. Both slices are at  $t = 10$ , but with  $\theta = 0$  in figure 17, contrasting with an orthogonal slice at  $z = 0$  in figure 18. Figure 18 also shows the orientations of the

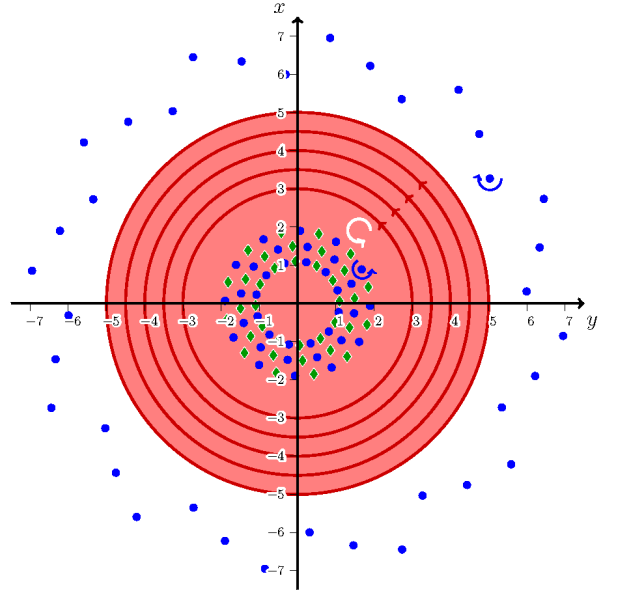


FIG. 18. Representing the four fields on a slice  $z = 0$  at  $t = 10$ , showing the  $x, y$  (or  $r, \theta$ ) plane. Here  $F$  has timeslice submanifolds that intersect with the  $z = 0$  plane, and so are depicted as blue dots. The two axionic fields  $\zeta$  (light red) and  $Z_S$  (dark red) – have timeslice submanifolds that overlap the  $z = 0$  plane, and so are shown as a disc and circles as per table I. Lastly, the points of the timeslice submanifold for  $\zeta \wedge F$  are shown as green diamonds. The two possible orientations of  $F$  on this diagram are indicated by blue arrows curling around selected dots, and the orientation of  $\zeta$  by a white curled arrow. This is the same view as on figure 12.

fields. In table I, we list the four fields  $F$ ,  $\zeta$ ,  $Z_S$ , and  $F \wedge \zeta$ . We show how they are depicted in figures 17 and 18.

For the timeslice  $t = 10$ , the electromagnetic 2-form  $F$  is a set of closed surfaces, and on the intersection with  $\theta = 0$ , are represented by circles, as can be seen on figure 17. These circles lie in the  $(r, z)$  plane and on the intersection with  $z = 0$ ,  $F$  is represented as dots, as depicted on figure 18. Since  $F$  is an untwisted form, their orientation is external and on figure 18 can be shown as an arrow which curls round the blue  $F$  dots. Since the blue  $F$  circles on figure 17 come out of the  $z = 0$  plane in the region  $6 < r < 7$ , and go into the plane in the region  $1 < r < 2$ , they have opposite orientations in these two regions. Were we to draw them, these blue circles also mimic the magnetic field lines. The electric field is then perpendicular to these circles, pointing towards the next circle of the same radius at greater  $\theta$ .

The 2-form axion source  $Z_S$ , depicted in dark red, is represented by circles in the  $(r, \theta) = (x, y)$  plane. These are twisted, so have an internal orientation which is shown as anticlockwise in figure 18.

The 1-form axion current  $\zeta$ , depicted in light red, is represented by discs in the  $(r, \theta)$  planes. These are twisted, so have an internal orientation which is shown as shown (in white) as anticlockwise in figure 18. This is

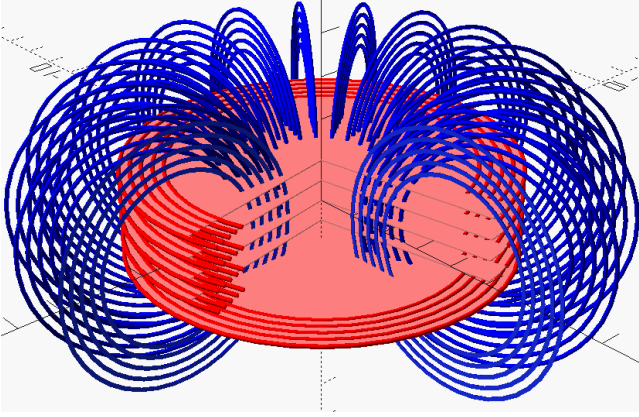


FIG. 19. A three dimensional representation of the  $F$  (blue),  $\zeta$  (light red), and  $Z_S$  (dark red) submanifolds on a timeslice. Each of the three field elements has a  $90^\circ$  wedge cut out, with each wedge rotationally offset by a small angle, to help show and clarify interior detail.

because it is compatible with the orientation of  $Z_S$ .

The 3-form  $\zeta \wedge F$ , depicted as green diamonds. These diamonds are in the region where the supports of  $\zeta$  and  $F$  intersect. Since the orientation of  $\zeta$  and  $F$  are the same in this region, the orientation of  $\zeta \wedge F$  is simply “+”. In spacetime this 3-form is depicted as lines, i.e. straight line flowing outward from the origin. The internal orientation are arrows pointing out of the page.

A three dimensional view is shown on figure 19.

## Appendix B: Proof about the future causal cone $\mathcal{J}_+$

*Proof of (7).* Observe that if  $p \in \mathcal{J}_+^{\text{sup}}(\mathcal{I})$  then there is a causal curve connecting  $\mathcal{I}$  to  $p$ . This will intersect every 3-sphere  $\mathcal{U}$  between  $\mathcal{I}$  to  $p$ . By contrast if  $p \notin \mathcal{J}_+^{\text{sup}}(\mathcal{I})$  then there exists a 3-sphere surrounding  $\mathcal{I}$  which does not intersect the backward causal cone of  $p$ .  $\square$