

# **Communications in Statistics - Theory and Methods**



ISSN: 0361-0926 (Print) 1532-415X (Online) Journal homepage: http://www.tandfonline.com/loi/lsta20

# Note on Posterior Inference for the Bingham Distribution

Mike G. Tsionas

**To cite this article:** Mike G. Tsionas (2017): Note on Posterior Inference for the Bingham Distribution, Communications in Statistics - Theory and Methods, DOI: 10.1080/03610926.2017.1346805

To link to this article: <a href="http://dx.doi.org/10.1080/03610926.2017.1346805">http://dx.doi.org/10.1080/03610926.2017.1346805</a>

	Accepted author version posted online: 30 Jun 2017.
	Submit your article to this journal $oldsymbol{oldsymbol{\mathcal{G}}}$
lılı	Article views: 6
Q	View related articles 🗗
CrossMark	View Crossmark data ☑

Full Terms & Conditions of access and use can be found at http://www.tandfonline.com/action/journalInformation?journalCode=lsta20



# Note on Posterior Inference for the Bingham Distribution

Mike G. Tsionas\*

14th June 2017

#### Abstract

The properties of high-dimensional Bingham distributions have been studied by Kume and Walker (2014). Fallaize and Kypraios (2016) propose Bayesian inference for the Bingham distribution and they use developments in Bayesian computation for distributions with doubly intractable normalising constants (Møller et al. 2006; Murray et al. 2006). However, they rely heavily on two Metropolis updates that they need to tune. In this paper we propose instead model selection with the marginal likelihood.

Key words: Bingham distribution; Bayesian; Markov Chain Monte Carlo; marginal likelihood.

Acknowledgements: The author is grateful to an anonymous reviewer for helpful comments on an earlier version.

<sup>\*</sup>Lancaster University Management School, LA1 4YK, U.K. & Athens University of Economics and Business, Greece, m.tsionas@lancaster.ac.uk

#### 1 Introduction

The properties of high-dimensional Bingham distributions have been studied by Kume and Walker (2014). Bee, Benedetti and Espa (2017) have considered approximate maximum likelihood estimation of the Bingham distribution. Fallaize and Kypraios (2016) propose Bayesian inference for the Bingham distribution and they use developments in Bayesian computation for distributions with doubly intractable normalising constants (Møller et al. 2006; Murray et al. 2006). However, they rely heavily on two Metropolis updates that they need to tune. In this paper we rely on Walker (2014) but we avoid his reversible-jump MCMC via model selection with the marginal likelihood. Here, we avoid altogether computational inefficiencies introduced by reversible-jump MCMC. It is known that this type of MCMC requires considerable tuning and contributes to higher autocorrelation functions and, therefore, lower efficiency in MCMC. As this step can be avoided, MCMC can, in principle, be made more efficient. Walker (2011) proposed an infinite mixture along the lines of Godsill (2001). Here, we propose to consider different values for the number of mixing components and choose the one that maximizes the marginal likelihood which, for fixed number of mixing components, can be obtained using the method of Perrakis, Ntzoufras and Tsionas (2014). Walker (2014) used the ideas above but resorted to reversible jump MCMC (Green, 1995), a fact that was shown that can be bypassed in Fallaize and Kypraios (2016). The method we propose here, avoids both the use of reversible jump MCMC as in Walker (2013) and also the Metropolis updates in Fallaize and Kypraios (2016).

#### 2 Methods

#### 2.1 Fixed A

The Bingham distribution is

$$p(x;A) = \frac{1}{c(A)} \exp(-x'Ax), \ x \in \Re^q, \ x'x = 1,$$
(1)

where c(A) is an intractable integration constant and A is a  $q \times q$  symmetric matrix. The standard form of the distribution is:

$$p(x;\Lambda) = \frac{1}{c(\Lambda)} \exp\left\{-\sum_{i=1}^{q-1} \lambda_i x_i^2\right\},\tag{2}$$

with respect to a uniform measure on the sphere and

$$c(\Lambda) = \int_{S^{q-1}} \exp\left\{-\sum_{i=1}^{q-1} \lambda_i x_i^2\right\} dS^{q-1}(x), \tag{3}$$

where  $S^{q-1}$  is the unit sphere in  $\Re^q$ , and  $\Lambda = diag(\lambda_1, ..., \lambda_q)$  under the identifiability constraint

$$\lambda_1 \ge \dots \ge \lambda_{q-1} \ge \lambda_q = 0. \tag{4}$$

We need these constraints as the density does not change if we add a positive constant to the  $\lambda_i$ s, see Bingham (1974).

If  $A = V\Lambda V'$  where V is orthonormal, if X follows a Bingham distribution with density p(x;A) then Y = VX follows a Bingham distribution with density  $p(x;\Lambda)$ , see Kume and Walker (2006). The maximum likelihood estimator of V is the matrix of eigenvectors of  $\sum_{t=1}^{T} x_t x_t'$ .

The joint density from a random sample  $X = \{x_t; t = 1, ..., T\}$  gives rise to the likelihood:

$$L(\Lambda; X) = c(\Lambda)^{-T} \exp\left\{-\sum_{i=1}^{q-1} \lambda_i Q_i\right\},\tag{5}$$

where  $Q_i = \sum_{t=1}^T x_{ti}^2$ . Given a prior, say  $p(\Lambda)$  we have the posterior:

$$p(\Lambda|X) \propto c(\Lambda)^{-T} \exp\left\{-\sum_{i=1}^{q-1} \lambda_i Q_i\right\} p(\Lambda).$$
 (6)

It is possible to introduce an auxiliary variable v so that

$$p(\Lambda, v|X) \propto v^{T-1} \exp\left\{-c(\Lambda)v\right\} \exp\left\{-\sum_{i=1}^{q-1} \lambda_i Q_i\right\} p(\Lambda).$$
 (7)

However, since  $c(\Lambda)$  is intractable this is not much help. Following Walker (2011) we can introduce variables  $(k, s_1, ..., s_k)$  to have:

$$p(\Lambda, v, k, s^{(k)}|X) \propto \frac{v^{T+k-1} \exp(-v)}{k!} \exp\left\{-\sum_{i=1}^{q-1} \lambda_i Q_i\right\} \prod_{j=1}^k \left[1 - \tilde{p}(s_j; \Lambda)\right] p(\Lambda), \tag{8}$$

where  $\tilde{p}(s;\Lambda) = \exp\left\{-\sum_{j=1}^{q-1} s_j^2 \lambda_j\right\}$ ,  $s^{(k)} \equiv (s_1,...,s_k) \in (0,1)$ , for all k. Further latent variables  $u_1,...,u_k$  can be introduced and they contribute a term:

$$\prod_{j=1}^{k} \mathbf{1} \left( u_j < 1 - \tilde{p}(s_j; \Lambda) \right).$$

The conditional posterior of v is gamma(T+k,1). The conditional posterior for  $u_j$  is uniform in  $(0, 1-\tilde{p}(s_j;\Lambda))$ . The conditional posterior for  $s_j$  is uniform in  $\{s \in (0,1): \tilde{p}(s;\Lambda) < 1-u_j\}$ . If we integrate out v we get:

$$p(\Lambda, k, s^{(k)}|X) \propto \begin{pmatrix} T+k-1 \\ k \end{pmatrix} \prod_{j=1}^{k} \left[1 - \tilde{p}(s_j; \Lambda)\right] \exp\left\{-\sum_{i=1}^{q-1} \lambda_i Q_i\right\} p(\Lambda). \tag{9}$$

The conditional posterior for  $\Lambda$  is:

$$p(\Lambda|k, s^{(k)}, X) \propto \exp\left\{-\sum_{i=1}^{q-1} \lambda_i Q_i\right\} p(\Lambda) \mathbf{1}(\theta \in A),$$
 (10)

where  $A = \{\theta : p(s_j; \Lambda) < 1 - u_j, \forall j = 1, ..., k\}.$ 

Walker (2011) proposed an infinite mixture for  $(k, s^{(k)}, u)$  along the lines of Godsill (2001). Here, we propose to consider values of  $k = 1, ..., \overline{k}$  and choose the one that maximizes the marginal likelihood which, for fixed k, can be obtained from (9)

using the method of Perrakis, Ntzoufras and Tsionas (2014). Walker (2014) used the ideas above but resorted to reversible jump MCMC (Green, 1995), a fact that was shown that can be bypassed in Fallaize and Kypraios (2016). The method we propose here, avoids both the use of reversible jump MCMC as in Walker (2013) and also the Metropolis updates in Fallaize and Kypraios (2016).

#### 2.2 Posterior inference for A

The conditional posterior of A, if we assign normal priors  $N(0, \underline{h}^2)$  to its elements is given by:

$$p(A|.) \propto \frac{\exp\left\{-\sum_{t=1}^{T} y_t' A y_t - \frac{1}{2\underline{h}^2} a' a\right\}}{c(A)^n} = \frac{\exp\left\{-\det A Q - \frac{1}{2\underline{h}^2} a' a\right\}}{c(A)^n},\tag{11}$$

where a is the vector of distinct elements of A and  $Q = \sum_{t=1}^{T} y_t y_t'$ . We can use the same "trick" as in (7) and introduce an auxiliary variable v so that:

$$p(A|\cdot) \propto v^{T-1} \exp\left\{-AQ - \frac{1}{2h^2}a'a - c(A)v\right\},\tag{12}$$

but since c(A) is unknown this is not very helpful. However, we can proceed by introducing additional latent variables K and  $S^{(k)}$ , as we did in (8). We avoid, again, the infinite mixture construction and reversible-jump MCMC by using model selection for K via the marginal likelihood. It can be shown that each different element of A in the final conditional posterior distribution follows a normal distribution subject to constraints similar to those that we provided previously for  $\Lambda$ .

### 3 Applications

We apply our techniques to two artificial data sets as described in Fallaize and Kypraios (2016). For both sets we use 15,000 iterations the first 5,000 of which are discarded to mitigate start up effects.

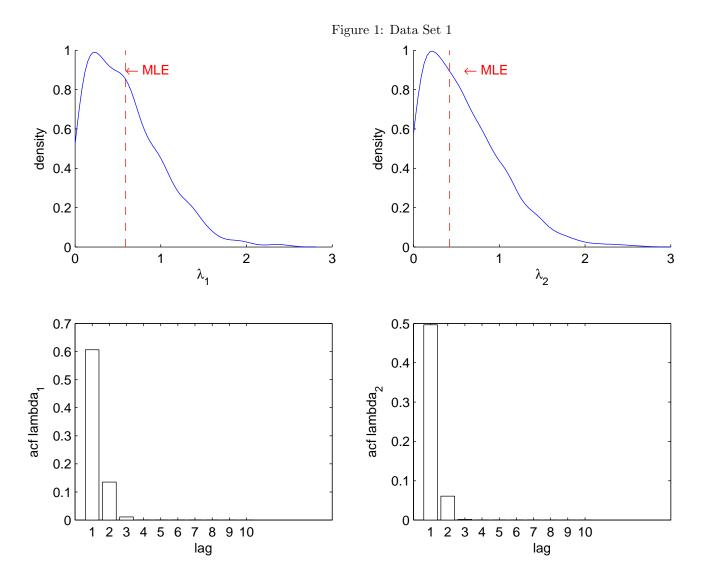
DATA SET 1. We consider a sample of n=100 unit vectors which result approximately in the pair of sufficient statistics  $(\tau_1, \tau_2) = (0.30, 0.32)$  where  $\tau_i = \sum_{t=1}^n y_{ti}^2$ . We assign independent exponential prior distributions with mean 100 to the parameters  $\lambda_1$  and  $\lambda_2$ . Mardia and Zemroch (1977) report maximum likelihood estimates of 0.588 and 0.421.

DATA SET 2. We consider an artificial dataset of 100 vectors which result approximately in the pair of sufficient statistics  $(\tau_1, \tau_2) = (0.02, 0.40)$  for which the maximum likelihood estimates are 25.31 and 0.762 as reported in Mardia and Zemroch (1977). We use the same priors as in data set 1.

Marginal posterior densities of  $\lambda_1$  and  $\lambda_2$  and their autocorrelation functions from MCMC are reported in Figure 1 for data set 1 and in Figure 2 for data set 2. The marginal posteriors are visually very close to the ones reported in Fallaize and Kypraios (2016) but MCMC autocorrelations are substantially smaller.

In Figure 3 we present normalized marginal likelihoods for selection of k in the two data sets (we normalize the marginal likelihood to 1 when k = 1). In both cases the marginal likelihood favours k=20.

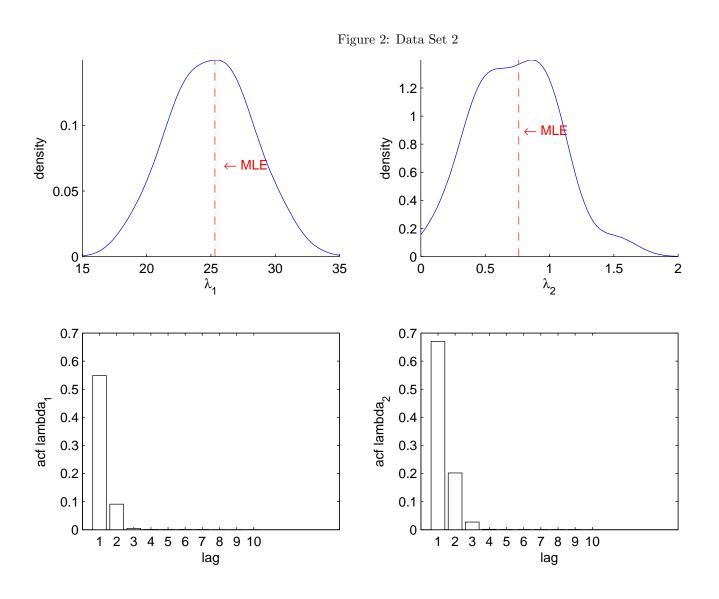
# <sup>4</sup> ACCEPTED MANUSCRIPT



DATA SET 3. To illustrate inference for a general matrix A we use the data of Bingham (1974) as in Fallaize and Kypraios (2016). The data consist of n=150 measurements on the c-axis of calcite grains from the Taconic Mountains of New York state. We use  $\underline{h}=10$ . For the diagonal components of  $\Lambda$ , Fallaize and Kypraios (2016) obtain posterior median values  $\lambda_1=3.631$  and  $\lambda_2=1.963$ . We obtain 3.60 and 1.942 respectively. For V, the orthonormal component matrix of A, our posterior means are:

$$\overline{V} = \begin{bmatrix} 0.1751 & -0.4423 & 0.8812 \\ 0.1375 & 0.8932 & 0.4251 \\ -0.9681 & 0.0463 & 0.2195 \end{bmatrix},$$

which in in broad agreement with the results in Fallaize and Kypraios (2016).



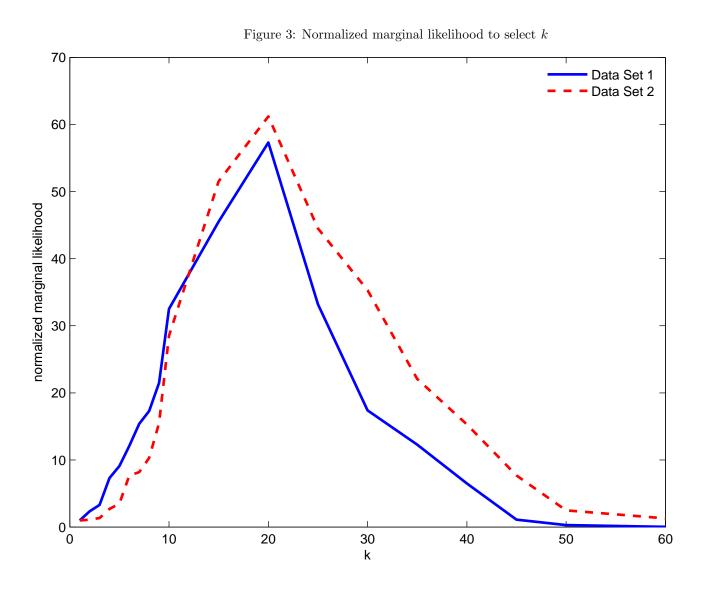


Table 1: Statistics

q	acf(10)	acf(50)	RNE
5	0.215	0.101	0.516
	0.814	0.717	0.215
10	0.222	0.115	0.603
	0.821	0.789	0.188
15	0.237	0.120	0.682
	0.832	0.753	0.142
20	0.255	0.129	0.727
	0.891	0.801	0.110

Notes: Figures in italics denote results from the Walker (2014) approach. We report median statistics taken across the 5,000 different random samples that we consider for each value of q. We report the median MCMC autocorrelation at lag 10 (denoted acf(10)), the median MCMC autocorrelation at lag 50 (denoted acf(50)), and relative numerical efficiency (RNE), see Geweke (1992). A relative numerical efficiency close to unity indicates random (i.i.d) sampling. MCMC is implemented using 15,000 iterations the first 5,000 of which are discarded.

#### 4 Comparison in higher dimensions

To compare the new techniques with the one proposed in Walker (2014) we fix the sample size at n = 150, in broad agreement with the applications in the previous section and we consider larger dimensional spheres, that is larger values of q. For each value of q, we assign independent exponential prior distributions with mean 100 to the parameters  $\lambda_j$ . We generate the sufficient statistics from a uniform distribution in the interval [50, 10<sup>4</sup>]. The true values of the diagonal components of  $\Lambda$ , are generated from uniform distributions in [1, 5]. The elements of V, the orthonormal component matrix of A, are generated from standard normal distributions. Finally, random samples from the Bingham distribution are generated according to the procedure of Kent et al. (2004). For each value of q, we generate 5,000 different random samples of size n from the Bingham distribution.

In Table 1, we report median statistics taken across the 5,000 different random samples that we consider for each value of q. We report the median MCMC autocorrelation at lag 10 (denoted acf(10)), the median MCMC autocorrelation at lag 50 (denoted acf(50)), and relative numerical efficiency (RNE), see Geweke (1992). A relative numerical efficiency close to unity indicates random (i.i.d) sampling. Our autocorrelations at lags 10 and 50 are substantially smaller compared to Walker (2014) and RNE increases as the dimensionality q increases. In contract, Walker's (2014) RNE decreases. This is evidence that the performance of the new approach is much better and, in large dimensional spheres, is not extremely far from delivering i.i.d. samples from the posterior.

#### References

Bee, M., R. Benedetti and G. Espa (2017). Approximate maximum likelihood estimation of the Bingham distribution. Computational Statistics and Data Analysis 108, 84-96.

Bingham, C. (1974). An antipodally symmetric distribution on the sphere. Annals of Statistics 2, 1201–1225.

Fallaize, C.J., Kypraios, T. (2016). Exact Bayesian inference for the Bingham distribution. Statistics and Computing 26, 349–360.

Geweke, J. (1992), Evaluating the Accuracy of Sampling-Based Approaches to the Calculation of Posterior Moments. In Bayesian Statistics 4 (eds. J.M. Bernardo, J. Berger, A.P. Dawid and A.F.M. Smith), Oxford: Oxford University Press, 169-193.

- Godsill, S. J. (2001). On the relationship between Markov chain Monte Carlo methods for model uncertainty. Journal of Computational and Graphical Statistic 10:230–248.
- Green, P. J. (1995). Reversible jump Markov chain Monte Carlo computation and Bayesian model determination. Biometrika 82, 711–732.
- Kent, J.T., Constable, P.D.L. & Er, F. (2004). Simulation for the complex Bingham distribution. Statistics and Computing 14, 53–57
  - Kume, A., Walker, S.G. (2006). Sampling from compositional and directional distributions. Statistics 16, 261–265.
- Kume, A., Walker, S.G. (2014). On the Bingham distribution with large dimension. Journal of Multivariate Analysis 124, 345–352.
- Mardia, K.V., Zemroch, P.J.: Table of maximum likelihood estimates for the Bingham distribution. Statist. Comput. Simul. 6, 29–34 (1977)
- Møller, J., Pettitt, A.N., Reeves, R., Berthelsen, K.K. (2006). An efficient Markov chain Monte Carlo method for distributions with intractable normalising constants. Biometrika 93(2), 451–458.
- Murray, I., Ghahramani, Z., MacKay, D.J.C. (2006). MCMC for doubly intractable distributions. In Proceedings of the 22nd annual conference on uncertainty in artificial intelligence (UAI-06), pages 359–366. AUAI Press.
- Perrakis, K., Ntzoufras, I. and Tsionas, E. (2014). On the use of marginal posteriors in marginal likelihood estimation via importance-sampling. Computational Statistics and Data Analysis, 77, 54-69.
- Walker, S.G. (2012). Posterior sampling when the normalizing constant is unknown. Communications in Statistics Simulation and Computation, 40:5, 784-792.
- Walker, S.G. (2014). Bayesian estimation of the Bingham distribution. Brazilian Journal of Probability and Statistics, 28(1), 61–72.