Measurement of the WZ and ZZ production cross sections using leptonic final states in 8.6 fb⁻¹ of $p\bar{p}$ collisions

V. M. Abazov,³⁴ B. Abbott,⁷² B. S. Acharya,²⁸ M. Adams,⁴⁸ T. Adams,⁴⁶ G. D. Alexeev,³⁴ G. Alkhazov,³⁸ A. Alton,^{60,*} G. Alverson,⁵⁹ M. Aoki,⁴⁷ A. Askew,⁴⁶ B. Åsman,⁴⁰ S. Atkins,⁵⁷ O. Atramentov,⁶⁴ K. Augsten,⁹ C. Avila,⁷ J. BackusMayes,⁷⁹ F. Badaud,¹² L. Bagby,⁴⁷ B. Baldin,⁴⁷ D. V. Bandurin,⁴⁶ S. Banerjee,²⁸ E. Barberis,⁵⁹ P. Baringer,⁵⁵ J. Barreto,³ J. F. Bartlett,⁴⁷ U. Bassler,¹⁷ V. Bazterra,⁴⁸ A. Bean,⁵⁵ M. Begalli,³ C. Belanger-Champagne,⁴⁰ L. Bellantoni,⁴⁷ S. B. Beri,²⁶ G. Bernardi,¹⁶ R. Bernhard,²¹ I. Bertram,⁴¹ M. Besançon,¹⁷ R. Beuselinck,⁴² V. A. Bezzubov,³⁷ P. C. Bhat,⁴⁷ S. Bhatia,⁶² V. Bhatnagar,²⁶ G. Blazey,⁴⁹ S. Blessing,⁴⁶ K. Bloom,⁶³ A. Boehnlein,⁴⁷ D. Boline,⁶⁹ E. E. Boos,³⁶ G. Borissov,⁴¹ T. Bose,⁵⁸ A. Brandt,⁷⁵ O. Brandt,²² R. Brock,⁶¹ G. Brooijmans,⁶⁷ A. Bross,⁴⁷ D. Brown,¹⁶ J. Brown,¹⁶ X. B. Bu,⁴⁷ M. Buehler,⁴⁷ V. Buescher,²³ V. Bunichev,³⁶ S. Burdin,^{41,†} T. H. Burnett,⁷⁹ C. P. Buszello,⁴⁰ B. Calpas,¹⁴ E. Camacho-Pérez,³¹ M. A. Carrasco-Lizarraga,⁵⁵ B. C. K. Casey,⁴⁷ H. Castilla-Valdez,³¹ S. Chakrabarti,⁶⁹ D. Chakraborty,⁴⁹ K. M. Chan,⁵³ A. Chandra,⁷⁷ E. Chapon,¹⁷ G. Chen,⁵⁵ S. Chevalier-Théry,¹⁷ D. K. Cho,⁷⁴ S. W. Cho,³⁰ S. Choi,³⁰ B. Choudhary,²⁷ S. Cihangir,⁴⁷ D. Claes,⁶³ J. Clutter,⁵⁵ M. Cooke,⁴⁷ W. E. Cooper,⁴⁷ M. Corcoran,⁷⁷
 F. Couderc,¹⁷ M.-C. Cousinou,¹⁴ A. Croc,¹⁷ D. Cutts,⁷⁴ A. Das,⁴⁴ G. Davies,⁴² S. J. de Jong,³³ E. De La Cruz-Burelo,³¹ F. Déliot,¹⁷ R. Demina,⁶⁸ D. Denisov,⁴⁷ S. P. Denisov,³⁷ S. Desai,⁴⁷ C. Deterre,¹⁷ K. DeVaughan,⁶³ H. T. Diehl,⁴⁷ M. Diesburg,⁴⁷ P. F. Ding,⁴³ A. Dominguez,⁶³ T. Dorland,⁷⁹ A. Dubey,²⁷ L. V. Dudko,³⁶ D. Duggan,⁶⁴ A. Duperrin,¹⁴ S. Dutt,²⁶ A. Dyshkant,⁴⁹ M. Eads,⁶³ D. Edmunds,⁶¹ J. Ellison,⁴⁵ V. D. Elvira,⁴⁷ Y. Enari,¹⁶ H. Evans,⁵¹ A. Evdokimov,⁷⁰ V. N. Evdokimov,³⁷ G. Facini,⁵⁹ T. Ferbel,⁶⁸ F. Fiedler,²³ F. Filthaut,³³ W. Fisher,⁶¹ H. E. Fisk,⁴⁷ M. Fortner,⁴⁹ H. Fox,⁴¹ S. Fuess,⁴⁷ A. Garcia-Bellido,⁶⁸ G. A. García-Guerra,^{31,‡} V. Gavrilov,³⁵ P. Gay,¹² W. Geng,^{14,61} D. Gerbaudo,⁶⁵ C. E. Gerber,⁴⁸ Y. Gershtein,⁶⁴ G. Ginther,^{47,68} G. Golovanov,³⁴ A. Goussiou,⁷⁹ P. D. Grannis,⁶⁹ S. Greder,¹⁸ H. Greenlee,⁴⁷ Z. D. Greenwood,⁵⁷ E. M. Gregores,⁴ G. Grenier,¹⁹ Ph. Gris,¹² J.-F. Grivaz,¹⁵ A. Grohsjean,^{17,§} S. Grünendahl,⁴⁷ M. W. Grünewald,²⁹ T. Guillemin,¹⁵ G. Gutierrez,⁴⁷ P. Gutierrez,⁷² A. Haas,^{67,||} S. Hagopian,⁴⁶ J. Haley,⁵⁹ L. Han,⁶ K. Harder,⁴³ A. Harel,⁶⁸ J. M. Hauptman,⁵⁴ J. Hays,⁴² T. Head,⁴³ T. Hebbeker,²⁰ D. Hedin,⁴⁹ H. Hegab,⁷³ A. P. Heinson,⁴⁵ U. Heintz,⁷⁴ C. Hensel,²² I. Heredia-De La Cruz,³¹ K. Herner,⁶⁰ G. Hesketh,^{43,¶} M. D. Hildreth,⁵³ R. Hirosky,⁷⁸ T. Hoang,⁴⁶ J. D. Hobbs,⁶⁹ B. Hoeneisen,¹¹ M. Hohlfeld,²³ Z. Hubacek,^{9,17} V. Hynek,⁹ I. Iashvili,⁶⁶ Y. Ilchenko,⁷⁶ R. Illingworth,⁴⁷ A. S. Ito,⁴⁷ S. Jabeen,⁷⁴ M. Jaffré,¹⁵ D. Jamin,¹⁴ A. Jayasinghe,⁷² R. Jesik,⁴² K. Johns,⁴⁴ M. Johnson,⁴⁷ A. Jonckheere,⁴⁷ P. Jonsson,⁴² J. Joshi,²⁶ A. W. Jung,⁴⁷ A. Juste,³⁹ K. Kaadze,⁵⁶ E. Kajfasz,¹⁴ D. Karmanov,³⁶ P. A. Kasper,⁴⁷ I. Katsanos,⁶³
 R. Kehoe,⁷⁶ S. Kermiche,¹⁴ N. Khalatyan,⁴⁷ A. Khanov,⁷³ A. Kharchilava,⁶⁶ Y. N. Kharzheev,³⁴ J. M. Kohli,²⁶ A. V. Kozelov,³⁷ J. Kraus,⁶¹ S. Kulikov,³⁷ A. Kumar,⁶⁶ A. Kupco,¹⁰ T. Kurča,¹⁹ V. A. Kuzmin,³⁶ S. Lammers,⁵¹ G. Landsberg,⁷⁴ P. Lebrun,¹⁹ H. S. Lee,³⁰ S. W. Lee,⁵⁴ W. M. Lee,⁴⁷ J. Lellouch,¹⁶ H. Li,¹³ L. Li,⁴⁵ Q. Z. Li,⁴⁷ S. M. Lietti,⁵ J. K. Lim,³⁰ D. Lincoln,⁴⁷ J. Linnemann,⁶¹ V. V. Lipaev,³⁷ R. Lipton,⁴⁷ Y. Liu,⁶ A. Lobodenko,³⁸ M. Lokajicek,¹⁰ R. Lopes de Sa,⁶⁹ H. J. Lubatti,⁷⁹ R. Luna-Garcia,^{31,**} A. L. Lyon,⁴⁷ A. K. A. Maciel,² D. Mackin,⁷⁷ R. Madar,¹⁷ R. Magaña-Villalba,³¹ S. Malik,⁶³ V. L. Malyshev,³⁴ Y. Maravin,⁵⁶ J. Martínez-Ortega,³¹ R. McCarthy,⁶⁹ C. L. McGivern,⁵⁵ M. M. Meijer,³³ A. Melnitchouk,⁶² D. Menezes,⁴⁹ P. G. Mercadante,⁴ M. Merkin,³⁶ A. Meyer,²⁰ J. Meyer,²² F. Miconi,¹⁸ N. K. Mondal,²⁸ G. S. Muanza,¹⁴ M. Mulhearn,⁷⁸ E. Nagy,¹⁴ M. Naimuddin,²⁷ M. Narain,⁷⁴ R. Nayyar,²⁷ H. A. Neal,⁶⁰ J. P. Negret,⁷ P. Neustroev,³⁸ S. F. Novaes,⁵ T. Nunnemann,²⁴ G. Obrant,^{38,§§} J. Orduna,⁷⁷ N. Osman,¹⁴ J. Osta,⁵³ G. J. Oteroy y Garzón,¹ M. Padilla,⁴⁵ A. Pal,⁷⁵ N. Parashar,⁵² V. Parihar,⁷⁴ S. K. Park,³⁰ R. Partridge,^{74,||} N. Parua,⁵¹ A. Patwa,⁷⁰ B. Penning,⁴⁷ M. Perfilov,³⁶ Y. Peters,⁴³ K. Petridis,⁴³ G. Petrillo,⁶⁸ P. Pétroff,¹⁵ R. Piegaia,¹ M.-A. Pleier,⁷⁰ P. L. M. Podesta-Lerma,^{31,††} V. M. Podstavkov,⁴⁷ P. Polozov,³⁵ A. V. Popov,³⁷ M. Prewitt,⁷⁷ D. Price,⁵¹ N. Prokopenko,³⁷ J. Qian,⁶⁰ A. Quadt,²² B. Quinn,⁶² M. S. Rangel,² K. Ranjan,²⁷ P. N. Ratoff,⁴¹ I. Razumov,³⁷ P. Renkel,⁷⁶ M. Rijssenbeek,⁶⁹ I. Ripp-Baudot,¹⁸ F. Rizatdinova,⁷³ M. Rominsky,⁴⁷ A. Ross,⁴¹ C. Royon,¹⁷ P. Rubinov,⁴⁷ R. Ruchti,⁵³ G. Safronov,³⁵ G. Sajot,¹³ P. Salcido,⁴⁹ A. Sánchez-Hernández,³¹ M. P. Sanders,²⁴ B. Sanghi,⁴⁷ A. S. Santos,⁵ G. Savage,⁴⁷ L. Sawyer,⁵⁷ T. Scanlon,⁴² R. D. Schamberger,⁶⁹ Y. Scheglov,³⁸ H. Schellman,⁵⁰ T. Schliephake,²⁵ S. Schlobohm,⁷⁹ C. Schwanenberger,⁴³ R. Schwienhorst,⁶¹ J. Sekaric,⁵⁵ H. Severini,⁷² E. Shabalina,²² V. Shary,¹⁷ A. A. Shchukin,³⁷ R. K. Shivpuri,²⁷ V. Simak,⁹ V. Sirotenko,⁴⁷ P. Skubic,⁷² P. Slattery,⁶⁸ D. Smirnov,⁵³ K. J. Smith,⁶⁶ G. R. Snow,⁶³ J. Snow,⁷¹ S. Snyder,⁷⁰ S. Söldner-Rembold,⁴³ L. Sonnenschein,²⁰ K. Soustruznik,⁸ J. Stark,¹³ V. Stolin,³⁵ D. A. Stoyanova,³⁷ M. Strauss,⁷² D. Strom,⁴⁸ L. Stutte,⁴⁷ L. Suter,⁴³ P. Svoisky,⁷² M. Takahashi,⁴³ A. Tanasijczuk,¹ M. Titov,¹⁷ V. V. Tokmenin,³⁴ Y.-T. Tsai,⁶⁸ K. Tschann-Grimm,⁶⁹ D. Tsybychev,⁶⁹ B. Tuchming,¹⁷ C. Tully,⁶⁵ L. Uvarov,³⁸ S. Uvarov,³⁸ S. Uzunyan,⁴⁹ R. Van Kooten,⁵¹ W. M. van Leeuwen,³² N. Varelas,⁴⁸ E. W. Varnes,⁴⁴ I. A. Vasilyev,³⁷ P. Verdier,¹⁹ L. S. Vertogradov,³⁴ M. Verzocchi,⁴⁷ M. Vesterinen,⁴³ D. Vilanova,¹⁷ P. Vokac,⁹ H. D. Wahl,⁴⁶

M. H. L. S. Wang,⁴⁷ J. Warchol,⁵³ G. Watts,⁷⁹ M. Wayne,⁵³ M. Weber,^{47,‡‡} J. Weichert,²³ L. Welty-Rieger,⁵⁰ A. White,⁷⁵ D. Wicke,²⁵ M. R. J. Williams,⁴¹ G. W. Wilson,⁵⁵ M. Wobisch,⁵⁷ D. R. Wood,⁵⁹ T. R. Wyatt,⁴³ Y. Xie,⁴⁷ R. Yamada,⁴⁷ W.-C. Yang,⁴³ T. Yasuda,⁴⁷ Y. A. Yatsunenko,³⁴ W. Ye,⁶⁹ Z. Ye,⁴⁷ H. Yin,⁴⁷ K. Yip,⁷⁰ S. W. Youn,⁴⁷ T. Zhao,⁷⁹ B. Zhou,⁶⁰

J. Zhu,⁶⁰ M. Zielinski,⁶⁸ D. Zieminska,⁵¹ and L. Zivkovic⁷⁴

(The D0 Collaboration)

¹Universidad de Buenos Aires, Buenos Aires, Argentina ²LAFEX, Centro Brasileiro de Pesquisas Físicas, Rio de Janeiro, Brazil ³Universidade do Estado do Rio de Janeiro. Rio de Janeiro. Brazil ⁴Universidade Federal do ABC, Santo André, Brazil ⁵Instituto de Física Teórica, Universidade Estadual Paulista, São Paulo, Brazil ⁶University of Science and Technology of China, Hefei, People's Republic of China ⁷Universidad de los Andes, Bogotá, Colombia ⁸Charles University, Faculty of Mathematics and Physics, Center for Particle Physics, Prague, Czech Republic ⁹Czech Technical University in Prague, Prague, Czech Republic ¹⁰Center for Particle Physics, Institute of Physics, Academy of Sciences of the Czech Republic, Prague, Czech Republic ¹¹Universidad San Francisco de Quito, Quito, Ecuador ¹²LPC, Université Blaise Pascal, CNRS/IN2P3, Clermont, France ¹³LPSC, Université Joseph Fourier Grenoble 1, CNRS/IN2P3, Institut National Polytechnique de Grenoble, Grenoble, France ¹⁴CPPM. Aix-Marseille Université. CNRS/IN2P3. Marseille. France ¹⁵LAL, Université Paris-Sud, CNRS/IN2P3, Orsay, France ¹⁶LPNHE, Universités Paris VI and VII, CNRS/IN2P3, Paris, France ¹⁷CEA, Irfu, SPP, Saclay, France ¹⁸IPHC, Université de Strasbourg, CNRS/IN2P3, Strasbourg, France ¹⁹IPNL, Université Lyon 1, CNRS/IN2P3, Villeurbanne, France and Université de Lyon, Lyon, France ²⁰Physikalisches Institut A, RWTH Aachen University, Aachen, Germany ²¹Physikalisches Institut, Universität Freiburg, Freiburg, Germany ²²Physikalisches Institut, Georg-August-Universität Göttingen, Göttingen, Germany ²³Institut für Physik, Universität Mainz, Mainz, Germany ²⁴Ludwig-Maximilians-Universität München, München, Germany ²⁵Fachbereich Physik, Bergische Universität Wuppertal, Wuppertal, Germany ²⁶Panjab University, Chandigarh, India ²⁷Delhi University, Delhi, India ²⁸Tata Institute of Fundamental Research, Mumbai, India ²⁹University College Dublin, Dublin, Ireland ³⁰Korea Detector Laboratory, Korea University, Seoul, Korea ³¹CINVESTAV, Mexico City, Mexico ³²Nikhef, Science Park, Amsterdam, the Netherlands ³³Radboud University Nijmegen, Nijmegen, the Netherlands and Nikhef, Science Park, Amsterdam, the Netherlands ³⁴Joint Institute for Nuclear Research, Dubna, Russia ³⁵Institute for Theoretical and Experimental Physics, Moscow, Russia ³⁶Moscow State University, Moscow, Russia ³⁷Institute for High Energy Physics, Protvino, Russia ³⁸Petersburg Nuclear Physics Institute, St. Petersburg, Russia ³⁹Institució Catalana de Recerca i Estudis Avançats (ICREA) and Institut de Física d'Altes Energies (IFAE), Barcelona, Spain ⁴⁰Stockholm University, Stockholm and Uppsala University, Uppsala, Sweden ⁴¹Lancaster University, Lancaster LA1 4YB, United Kingdom ⁴²Imperial College London, London SW7 2AZ, United Kingdom ⁴³The University of Manchester, Manchester M13 9PL, United Kingdom ⁴⁴University of Arizona, Tucson, Arizona 85721, USA ⁴⁵University of California Riverside, Riverside, California 92521, USA ⁴⁶Florida State University, Tallahassee, Florida 32306, USA ⁴⁷Fermi National Accelerator Laboratory, Batavia, Illinois 60510, USA ⁴⁸University of Illinois at Chicago, Chicago, Illinois 60607, USA ⁴⁹Northern Illinois University, DeKalb, Illinois 60115, USA ⁵⁰Northwestern University, Evanston, Illinois 60208, USA ⁵¹Indiana University, Bloomington, Indiana 47405, USA ⁵²Purdue University Calumet, Hammond, Indiana 46323, USA

⁵³University of Notre Dame, Notre Dame, Indiana 46556, USA ⁵⁴Iowa State University, Ames, Iowa 50011, USA ⁵⁵University of Kansas, Lawrence, Kansas 66045, USA ⁵⁶Kansas State University, Manhattan, Kansas 66506, USA ⁵⁷Louisiana Tech University, Ruston, Louisiana 71272, USA ⁵⁸Boston University, Boston, Massachusetts 02215, USA ⁵⁹Northeastern University, Boston, Massachusetts 02115, USA ⁶⁰University of Michigan, Ann Arbor, Michigan 48109, USA ⁶¹Michigan State University, East Lansing, Michigan 48824, USA ⁶²University of Mississippi, University, Mississippi 38677, USA ⁶³University of Nebraska, Lincoln, Nebraska 68588, USA ⁶⁴Rutgers University, Piscataway, New Jersey 08855, USA ⁶⁵Princeton University, Princeton, New Jersey 08544, USA ⁶⁶State University of New York, Buffalo, New York 14260, USA ⁶⁷Columbia University, New York, New York 10027, USA ⁶⁸University of Rochester, Rochester, New York 14627, USA ⁶⁹State University of New York, Stony Brook, New York 11794, USA ⁷⁰Brookhaven National Laboratory, Upton, New York 11973, USA ⁷¹Langston University, Langston, Oklahoma 73050, USA ⁷²University of Oklahoma, Norman, Oklahoma 73019, USA ⁷³Oklahoma State University, Stillwater, Oklahoma 74078, USA ⁴Brown University, Providence, Rhode Island 02912, USA ⁷⁵University of Texas, Arlington, Texas 76019, USA ⁷⁶Southern Methodist University, Dallas, Texas 75275, USA ⁷⁷Rice University, Houston, Texas 77005, USA ⁷⁸University of Virginia, Charlottesville, Virginia 22901, USA ⁷⁹University of Washington, Seattle, Washington 98195, USA (Received 30 January 2012; published 12 June 2012)

We study the processes $p\bar{p} \rightarrow WZ \rightarrow \ell^{\pm}\nu\ell^{+}\ell^{-}$ and $p\bar{p} \rightarrow ZZ \rightarrow \ell^{+}\ell^{-}\nu\bar{\nu}$, where $\ell = e$ or μ . Using 8.6 fb⁻¹ of integrated luminosity collected by the D0 experiment at the Fermilab Tevatron collider, we measure the WZ production cross section to be $4.50^{+0.63}_{-0.66}$ pb which is consistent with, but slightly larger than, the prediction of the standard model. The ZZ cross section is measured to be 1.64 ± 0.46 pb, in agreement with a prediction of the standard model. Combination with an earlier analysis of the $ZZ \rightarrow \ell^{+}\ell^{-}\ell^{+}\ell^{-}$ channel yields a ZZ cross section of $1.44^{+0.34}_{-0.34}$ pb.

DOI: 10.1103/PhysRevD.85.112005

PACS numbers: 14.70.Fm, 13.85.Qk, 14.70.Hp

I. INTRODUCTION

This article reports a study of $WZ \rightarrow \ell^{\pm} \nu \ell^{+} \ell^{-}$ and $ZZ \rightarrow \ell^{+} \ell^{-} \nu \bar{\nu}$ production in $p\bar{p}$ collisions at a centerof-mass energy of $\sqrt{s} = 1.96$ TeV. When not stated otherwise, we denote as Z the full Z/γ^{*} propagator, with the requirement of $60 < M_{\ell\ell} < 120$ GeV on the dilepton invariant mass $M_{\ell\ell}$ for the decay $Z \rightarrow \ell^{+} \ell^{-}$.

Visitor from The University of Liverpool, Liverpool, UK

The pair production of W and Z gauge bosons probes the electroweak component of the standard model (SM) as these cross sections are predicted to be significantly larger in the presence of new resonances or anomalous triple-gauge couplings [1,2]. Diboson production is a major source of background in many search channels for Higgs bosons. For example, ZZ decays correspond to some of the dominant backgrounds in searches for ZH production at the Tevatron. Understanding diboson production is therefore crucial for demonstrating sensitivity to the presence of a SM Higgs boson at the Tevatron.

Production of WZ was first reported by the CDF Collaboration, in 1.1 fb⁻¹ of integrated luminosity in the $\ell^{\pm}\nu\ell^{+}\ell^{-}$ channel [3]. Evidence for $WZ \rightarrow \ell^{\pm}\nu\ell^{+}\ell^{-}$ production was also presented by the D0 Collaboration in 1.0 fb⁻¹ of integrated luminosity [4]. The D0 Collaboration studied the same process with 4.1 fb⁻¹ [5], measuring a production cross section of $3.90^{+1.06}_{-0.90}$ pb. The production of ZZ in hadron collisions was first observed by D0 in the $\ell^{+}\ell^{-}\ell^{+}\ell^{-}$ final state with 2.7 fb⁻¹

^{*}Visitor from Augustana College, Sioux Falls, SD, USA

[‡]Visitor from UPIITA-IPN, Mexico City, Mexico

[§]Visitor from DESY, Hamburg, Germany

Visitor from SLAC, Menlo Park, CA, USA

[¶]Visitor from University College London, London, UK

^{**}Visitor from Centro de Investigacion en Computacion - IPN, Mexico City, Mexico

^{††}Visitor from ECFM, Universidad Autonoma de Sinaloa, Culiacán, Mexico

^{#‡}Visitor from Universität Bern, Bern, Switzerland ^{§§}Deceased

[6]. Combination with an analysis of the $\ell^+ \ell^- \nu \bar{\nu}$ final state with 2.7 fb⁻¹ [7] increased the significance from 5.3 to 5.7 standard deviations [6]. Evidence for ZZ production was also presented by CDF in 1.9 fb⁻¹ [8] of integrated luminosity. D0 has recently analyzed 6.4 fb⁻¹ of integrated luminosity in the $\ell^+ \ell^- \ell^+ \ell^-$ final state [9]. Combination with the earlier 2.7 fb⁻¹ analysis [7] of the $\ell^+ \ell^- \nu \bar{\nu}$ final state yielded a ZZ production cross section of $1.40^{+0.43}_{-0.37}$ (stat) ± 0.14 (syst) pb [10]. The CDF Collaboration recently measured a cross section of $1.64^{+0.44}_{-0.38}$ pb for ZZ production using 6 fb⁻¹ in the $\ell^+ \ell^- \ell^+ \ell^-$ and $\ell^+ \ell^- \nu \bar{\nu}$ final states [11]. The ATLAS Collaboration has recently studied the $WZ \rightarrow \ell^\pm \nu \ell^+ \ell^$ and $ZZ \rightarrow \ell^+ \ell^- \ell^+ \ell^-$ processes in pp collisions at $\sqrt{s} =$ 7 TeV using 1.1 fb⁻¹ of integrated luminosity [12,13].

Following the approach of the previous D0 analysis [7] of the $ZZ \rightarrow \ell^+ \ell^- \nu \bar{\nu}$ signal, we measure the ratios of signal cross sections relative to the inclusive Z boson cross section. This has the advantage of canceling the uncertainty on the luminosity, while other systematic uncertainties related to lepton identification and trigger efficiencies are also largely canceled.

All selection requirements and analysis techniques are optimized based on Monte Carlo (MC) simulation, or on data in signal-free control regions. The data are examined in the region expected for signal only after all selection criteria are defined through simulation.

II. APPARATUS

The D0 detector [14–16] has a central-tracking system, consisting of a silicon microstrip tracker and a central fiber tracker, both located within a 1.9 T superconducting solenoidal magnet, with designs optimized for tracking and vertexing at pseudorapidities [17] $|\eta| < 3$ and $|\eta| < 2.5$, respectively. A liquid-argon and uranium calorimeter has a central section (CC) covering $|\eta|$ up to ≈ 1.1 and two end calorimeters (EC) which extend coverage to $|\eta| \approx 4.2$, with all three housed in separate cryostats. The intercryostat (IC) region $(1.1 < |\eta| < 1.5)$ has little electromagnetic (EM) calorimetry and reduced hadronic coverage. Additional scintillating tiles covering the region $1.1 < |\eta| < 1.4$ provide improved energy resolution for hadronic jets. An outer muon system, covering $|\eta| < 2$ consists of a layer of wire chambers and scintillation trigger counters in front of 1.8 T toroidal magnets, followed by two similar layers after the toroids.

III. DATA AND INITIAL EVENT SELECTION

The data used in this analysis were collected with the D0 detector at the Fermilab Tevatron $p\bar{p}$ collider at a center-of-mass energy of $\sqrt{s} = 1.96$ TeV. An integrated luminosity of 8.6 fb⁻¹ is available for analysis, following application of data quality requirements.

Unlike the previous D0 analyses of these channels, we do not restrict the offline event selection to events satisfying specific trigger conditions. Rather, we analyze all recorded data in order to maximize the event yields. The analyzed events are mostly recorded by triggers which require one or two electrons or muons with high transverse momentum, p_T .

Since both signal processes involve the decay $Z \rightarrow \ell^+ \ell^-$, a natural starting point is to select an inclusive sample of dilepton events. In addition to the e^+e^- and $\mu^+\mu^-$ dilepton channels, the ZZ analysis makes extensive use of the $e^{\pm}\mu^{\mp}$ channel for verifying modeling of dominant backgrounds (mostly $WW \rightarrow \ell^+ \nu \ell^- \bar{\nu}$). In all channels, we require that there are two oppositely charged leptons with an invariant mass $M_{\ell\ell}$ between 60 and 120 GeV. The regions $40 < M_{\ell\ell} < 60$ GeV and $M_{\ell\ell} > 120$ GeV are used as control regions. The two leptons are required to originate from a common vertex which is located within ± 80 cm of the detector center along the z axis, defined by the beam direction. This requirement is more than 99% efficient, which is verified to be sufficiently well-modeled in the simulation.

We define three different qualities for electrons and muons and refer to electrons or muons satisfying the corresponding selection criteria, discussed below, as loose, medium and tight, respectively. Electrons are treated differently when they are reconstructed in the CC, EC and IC regions of the calorimeter. Loose CC/EC electron candidates are reconstructed using EM energy clusters in the calorimeter which satisfy minimal shower shape and isolation requirements and which are spatially matched to central tracks. A boosted decision tree [18] is trained to separate electrons from jets, based on tracking, isolation and shower shape information. Medium and tight CC/EC electrons must satisfy increasingly stringent requirements on the output from this boosted decision tree.

In the IC region, there is no dedicated reconstruction of electrons. However, electrons traversing this region are identified using an algorithm which searches for hadronic decays of tau leptons. A neural network is trained to use shower shape, isolation and tracking information to recover electrons from reconstructed taus while rejecting hadronic jets. Electrons found in the IC region must be matched to a central track with at least one hit in the silicon microstrip tracker and ten hits in the central fiber tracker. Loose, medium and tight IC electrons must satisfy increasingly stringent requirements on the neural network output. In addition, medium (tight) IC electrons must satisfy $I_{\rm trk}^{\rm elec}/p_T < 0.2(0.1)$, where $I_{\rm trk}^{\rm elec}$ is the scalar p_T sum of all tracks within an annulus of radius $0.05 < \Delta \mathcal{R} < 0.4$ [19] around the candidate electron. All reconstructed tracks with $p_T > 0.5$ GeV are included in this sum. IC electrons are placed into two subcategories: type-2(1) IC electrons do (not) contain a cluster of energy in the EM layers of the calorimeter. For type-2 IC electrons, the momentum is determined from the calorimeter energy, whereas for type-1 IC electrons, we rely on the central track, which provides a relatively poor momentum resolution.

MEASUREMENT OF THE WZ AND ZZ PRODUCTION ...

Loose muons are required to have a track segment which has wire and scintillator hits in at least one layer of the muon spectrometer and a spatially matched track in the central detector. Loose muons must also satisfy a calorimeter isolation requirement of $I_{\rm cal}^{\rm muon}/p_T < 0.4$, where $I_{\rm cal}^{\rm muon}$ is the scalar sum of transverse energies of all calorimeter cells within an annulus of radius $0.1 < \Delta \mathcal{R} < 0.4$ around the candidate muon. A track isolation requirement, $I_{\rm trk}^{\rm muon}/p_T < 0.4$, is also imposed on loose muons, where $I_{\rm trk}^{\rm muon}$ is the scalar p_T sum of all tracks within a cone of radius $\Delta \mathcal{R} < 0.5$ relative to the candidate muon. Medium (tight) muons must satisfy $I_{\rm cal}^{\rm muon}/p_T < 0.2(0.1)$ and $I_{\rm trk}^{\rm muon}/p_T < 0.2(0.1)$.

The number of events which pass an inclusive dilepton selection is used as the denominator for the purposes of measuring the ratio of WZ and ZZ cross sections to the Z cross section. The WZ dilepton selection requires two opposite-charge medium quality leptons of the same flavor. Hard and soft electron (muon) p_T requirements are defined as $p_T > 20(15)$ GeV and $p_T > 15(10)$ GeV, respectively. IC electrons are considered only if they satisfy $p_T > 20$ GeV. The e^+e^- and $\mu^+\mu^-$ channels require that both leptons satisfy the appropriate soft p_T requirement, and that at least one lepton satisfies the appropriate hard p_T requirement.

The ZZ dilepton selection requires tight rather than medium leptons and also includes the $e^{\pm}\mu^{\mp}$ control channel. The lepton p_T requirements are the same as in the WZ analysis. Since a reliable energy/momentum measurement is needed to suppress background from misreconstructed $Z \rightarrow \ell^+ \ell^-$ events, type-1 IC electrons are excluded. In the $e^{\pm}\mu^{\mp}$ channel, electrons are considered only in the CC and EC regions. Figure 1 compares the $M_{\ell\ell}$ distribution in data and simulation (described in Sec. IV) after the ZZ dilepton selection, prior to any additional requirements. The data are well-described by the simulation apart from the region of large $M_{\ell\ell}$ in the dielectron channel where the simulation yields more events than the data due to a mismodeling of the resolution tails. This is shown not to have a significant effect on the analysis. In the $e^{\pm}\mu^{\mp}$ channel, the well-modeled shoulder around $M_{\ell\ell} \approx 90$ GeV is due to $Z \rightarrow \mu^+ \mu^-$ events in which a muon looses a significant amount of energy in the electromagnetic calorimeter and is misreconstructed as an electron.

The $Z \rightarrow \ell^+ \ell^-$ selections used as denominators in the cross-section ratio measurements include some further requirements which are detailed in Secs. V and VII.

IV. PREDICTION FOR BACKGROUND AND SIGNAL

Background yields are estimated using a combination of control data samples and MC simulation. The signal processes and certain backgrounds ($WW \rightarrow \ell^+ \nu \ell^- \bar{\nu}, ZZ \rightarrow \ell^- \bar{\mu}, ZZ \rightarrow \ell^ \ell^+\ell^-\ell^+\ell^-, \ Z \to \ell^+\ell^-, \ t\bar{t} \to \ell^+\ell^-\nu\bar{\nu}b\bar{b}, \ Z\gamma \to \ell^+\ell^-\gamma$ and $W\gamma \rightarrow \ell^{\pm} \nu \gamma$) are estimated based on simulations using the PYTHIA [20] event generator and leading order CTEQ6L1 [21] parton distribution functions (PDF). Events are passed through a GEANT-based [22] simulation of the D0 detector response. In addition, randomly triggered bunch crossings from data are added to the simulated events to model the effect of additional $p\bar{p}$ collisions. The GEANTbased simulation does not include efficiency of the trigger. Instead, the efficiencies of certain triggers (single-electron and single-muon) are measured using $Z \rightarrow \ell^+ \ell^-$ candidate events from data. A parametrization of these efficiencies is applied to the simulated events, with a correction determined from data for the additional efficiency which is gained from the remaining triggers (mostly dilepton and lepton-plus-jet triggers). The MC simulation does not accurately describe the dilepton p_T distribution in Z production. Weights are therefore assigned to the simulated events as a function of their generated dilepton p_T , based on a comparison with more accurate predictions from RESBOS [23]. The diboson events are similarly corrected as a function of diboson p_T to match predictions from the next-toleading-order (NLO) event generator POWHEG [24,25]. The simulation of WZ production by PYTHIA does not include diagrams with $\gamma^* \rightarrow \ell^+ \ell^-$. Weights are assigned to the

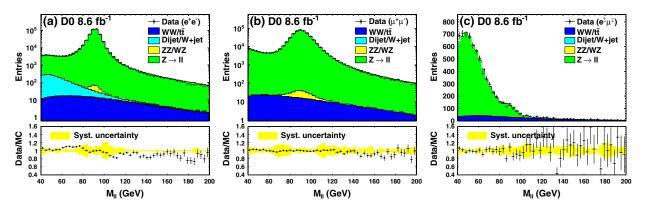


FIG. 1 (color online). Comparison of data and simulation in the $M_{\ell\ell}$ distribution after selecting an oppositely charged pair of tight quality leptons in the (a) e^+e^- , (b) $\mu^+\mu^-$ and (c) $e^\pm\mu^\mp$ channels. The lower halves of the plots show the ratio of data to simulation, with the yellow band representing the systematic uncertainty (see Sec. VIII) on the simulation.

generated events based on comparison of the $Z \rightarrow \ell^+ \ell^$ invariant mass distribution with POWHEG, which does include these diagrams. The simulated events are further corrected for inaccuracies in reconstruction efficiency and energy/momentum resolution for leptons. The MC predictions are normalized to match the observed event yield after the inclusive dilepton selection, such that knowledge of the integrated luminosity is not required.

Instrumental backgrounds arise from the misreconstruction of hadronic jets as isolated electron and muon candidates. These backgrounds are estimated from data using the so-called "matrix method" [26], since their rates cannot be modeled sufficiently well by the MC. We select a sample of events in which a high p_T jet satisfies the trigger conditions for the event and is back-to-back in ϕ with an electron or muon which satisfies the loose requirements. We measure the efficiency (ϵ_{iet}) for a jet that is misreconstructed as a loose lepton to also satisfy the medium or tight lepton requirements. The equivalent efficiency for genuine electrons and muons (ϵ_{sig}) is measured in a sample of $Z \rightarrow \ell^+ \ell^-$ candidate events. The Z + jets background in the $WZ \rightarrow \ell^{\pm} \nu \ell^{+} \ell^{-}$ sample is estimated by selecting a sample of events in which the lepton assigned to the $W \rightarrow \ell \nu$ decay is of loose rather than tight quality. Given the estimates of ϵ_{sig} and ϵ_{jet} , we solve a set of simultaneous equations to estimate the amount of background in the tight sample. A sample of Z + jets events generated with PYTHIA is normalized to the estimate from data. The W + jets background in the $ZZ \rightarrow \ell^+ \ell^- \nu \bar{\nu}$ sample is estimated in a similar way, with a sample of MC events normalized to an estimate from data. In the inclusive dilepton sample, there is a small background from multijet events in the e^+e^- channel. This background is estimated by fitting the observed $M_{\ell\ell}$ distribution with the sum of simulated contributions and a multijet template which is obtained by inverting the electron quality cuts in real data. A study of events in which the two leptons have the same charge indicates that the multijet background is negligible in the $\mu^+\mu^-$ channel.

V. SELECTION OF WZ CANDIDATES

Four channels are considered for WZ decay: $e^+e^-e^\pm$, $e^+e^-\mu^\pm$, $\mu^+\mu^-e^\pm$, $\mu^+\mu^-\mu^\pm$. Events must contain two oppositely charged medium quality leptons satisfying the p_T requirements described earlier and with $M_{\ell\ell}$ between 60 and 120 GeV. The selection of WZ candidates further requires an additional electron (CC or EC) or muon with $p_T > 15$ GeV and tight quality. This lepton must originate from a common vertex with the lepton pair which is assigned to the $Z \rightarrow \ell^+\ell^-$ decay. If there are three like-flavor leptons, there are two possible combinations of opposite-charge leptons. In this case, the pair with smallest $|M_{\ell\ell} - m_Z|$, where m_Z is the Z boson mass [27], is assigned to the $Z \rightarrow \ell^+\ell^-$ decay. Simulation shows that this assignment is correct in 93% of cases in the three-electron

channel, and 87% of cases in the three-muon channel. In order to suppress the contribution from $ZZ \rightarrow \ell^+ \ell^- \ell^+ \ell^$ decays, no additional reconstructed EM clusters are allowed for the $\ell^+\ell^-e^\pm$ selection, and no additional reconstructed muons are allowed for the $\ell^+\ell^-\mu^\pm$ selection. The additional EM clusters must satisfy $E_T > 5$ GeV. Clusters which are not matched to a central track must satisfy loose shower shape requirements. There are no explicit p_T or isolation requirements imposed on the additional muons. Events which satisfy these requirements, excluding the requirement of a third lepton, are considered as Z candidates, to be used in the denominator when measuring the ratio of WZ and Z cross sections. We choose to include a veto on more than two leptons in the Z selection, such that uncertainties in the veto efficiency are mostly cancelled in the ratio of WZ to Z cross sections.

$$\chi^{2} = \left(\frac{M_{\ell\ell} - m_{Z}}{\Gamma_{Z}}\right)^{2} + \left(\frac{\delta p_{T}^{(1)}}{\sigma(p_{T}^{(1)})}\right)^{2} + \left(\frac{\delta p_{T}^{(2)}}{\sigma(p_{T}^{(2)})}\right)^{2}, \quad (1)$$

Tables I and II list the observed and predicted event yields after all WZ selection requirements. The yields are also listed for the samples which exclusively fail the $\not\!\!E_T$ or $M_{\ell\ell}$ requirements, but satisfy all other requirements. Figure 2 shows the $\not\!\!E_T$, $M_{\ell\ell}$ and M_T^W distributions for $WZ \rightarrow \ell^{\pm} \nu \ell^+ \ell^-$ candidate events, before imposing the requirement on each variable. The transverse mass is defined as $M_T^W = \sqrt{2p_T \not\!\!E_T (1 - \cos\Delta\phi)}$, with p_T being the transverse momentum of the charged lepton which is assigned as the W daughter, and $\Delta\phi$ being the azimuthal angle between this lepton and the $\not\!\!E_T$ vector. Figure 3 shows the distributions of various kinematic quantities after combining the four subchannels.

TABLE I. $WZ \rightarrow \ell^{\pm} \nu \ell^{+} \ell^{-}$ selection: Predicted and observed yields in the $Z \rightarrow e^{+}e^{-}$ subchannels. The systematic uncertainties are provided for the predictions.

		$e^+e^-e^\pm$ channel			$e^+e^-\mu^\pm$ channel	
	Accepted	fail $\not\!\!\!E_T$	fail $M_{\ell\ell}$	Accepted	fail $\not\!\!\!E_T$	fail $M_{\ell\ell}$
$Z \rightarrow \ell^+ \ell^-$	0.3 ± 0.1	9 ± 1		3 ± 1	7 ± 2	0.1 ± 0.0
$Z\gamma \rightarrow \ell^+ \ell^- \gamma$	0.6 ± 0.2	10.1 ± 0.6	• • •	0.1 ± 0.0	0.1 ± 0.0	
$ZZ \rightarrow \ell^+ \ell^- \ell^+ \ell^-$	0.6 ± 0.1	1.0 ± 0.1	•••	1.5 ± 0.0	0.7 ± 0.0	0.1 ± 0.0
$t\bar{t} \rightarrow \ell^+ \ell^- \nu \bar{\nu} b \bar{b}$						
Predicted background	1.5 ± 0.4	20 ± 1	0.1 ± 0.0	5 ± 1	7 ± 2	0.2 ± 0.1
$WZ \rightarrow \ell^{\pm} \nu \ell^{+} \ell^{-}$	9.9 ± 0.2	1.7 ± 0.1	0.1 ± 0.1	13.9 ± 0.3	2.2 ± 0.1	0.6 ± 0.1
Predicted total	11.4 ± 0.4	21 ± 1	0.2 ± 0.1	19 ± 1	9 ± 2	0.8 ± 0.2
Observed	17	32	0	17	6	1

VI. MISSING TRANSVERSE MOMENTUM ESTIMATORS

The basic signature for the $ZZ \rightarrow \ell^+ \ell^- \nu \bar{\nu}$ analysis is a pair of charged leptons with invariant mass close to m_7 , produced in association with significant imbalance in transverse momentum, p_T , due to the neutrinos from the $Z \rightarrow \nu \bar{\nu}$ decay. A substantial background corresponds to inclusive $Z \rightarrow \ell^+ \ell^-$ production in which either the leptons and/or any hadronic recoil is misreconstructed. Stringent selection requirements are necessary to suppress this background, since (i) the production cross section for Z bosons exceeds that of the signal by 4 orders of magnitude and (ii) the rates for misreconstruction are difficult to simulate. Rather than estimate the genuine p_T in the event, we use the approach of the previous D0 analysis of this process [7] and construct variables which represent the minimum p_T consistent with the measurement uncertainties on the leptons and the hadronic recoil.

First, the dilepton \vec{p}_T is decomposed into two components with respect to a reference axis, \vec{t} , as illustrated in Fig. 4. We define $\vec{t} = \vec{p}_T^{(1)} - \vec{p}_T^{(2)}$, where $\vec{p}_T^{(1)}$ and $\vec{p}_T^{(2)}$ are the p_T vectors of the two leptons. The dilepton p_T vector is defined as $\vec{p}_T = \vec{p}_T^{(1)} + \vec{p}_T^{(2)}$, from which we define

$$p_T^{\ell\ell} = |\vec{p}_T|,\tag{2}$$

$$a_T^{\ell\ell} = |\vec{p}_T \times \hat{t}|,\tag{3}$$

$$a_L^{\ell\ell} = |\vec{p}_T \cdot \hat{t}|,\tag{4}$$

where \hat{t} is a unit vector in the direction of \vec{t} . In the region $\Delta \phi > \pi/2$, where $\Delta \phi$ is the azimuthal opening angle between the leptons, the $a_T^{\ell\ell}$ component is less sensitive to mismeasurement in the magnitude of the individual lepton transverse momenta than is $a_L^{\ell\ell}$ [7,28]. For $\Delta \phi < \pi/2$, this decomposition is no longer valid, and $a_T^{\ell\ell}$ and $a_L^{\ell\ell}$ are set equal to $p_T^{\ell\ell}$.

The missing transverse momentum estimators, p'_T , d'_T and d'_L , are constructed as

$$p_T' = p_T^{\ell\ell} + 2[p_T^{\delta} + p_T^{\text{recoil}} + p_T^{\text{trkjets}}], \qquad (5)$$

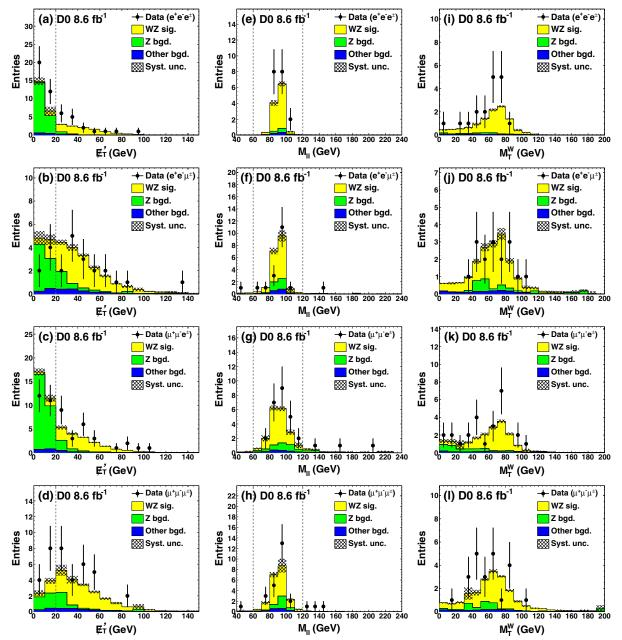
$$a_T' = a_T^{\ell\ell} + 2[a_T^{\delta} + a_T^{\text{recoil}} + a_T^{\text{trkjets}}], \tag{6}$$

$$a_L^{\prime} = a_L^{\ell\ell} + 2[a_L^{\delta} + a_L^{\text{recoil}} + a_L^{\text{trkjets}}].$$
(7)

The terms, p_T^{δ} , p_T^{recoil} and p_T^{trkjets} (and similarly for a_T and a_L) are corrections for lepton p_T mismeasurement, hadronic recoil measured in the calorimeter and remaining hadronic recoil measured in the tracking system, respectively. These terms are described in more detail in the following sections. The factor of 2 is found to be optimal based on MC simulations.

TABLE II. $WZ \rightarrow \ell^{\pm} \nu \ell^{+} \ell^{-}$ selection: Predicted and observed yields in the $Z \rightarrow \mu^{+} \mu^{-}$ subchannels. The systematic uncertainties are provided for the predictions.

		$\mu^+\mu^-e^{\pm}$ channel			$\mu^+\mu^-\mu^\pm$ channel	
	Accepted	fail $\not\!\!\!E_T$	fail $M_{\ell\ell}$	Accepted	fail $\not\!\!\! E_T$	fail $M_{\ell\ell}$
$Z \rightarrow \ell^+ \ell^-$	1.5 ± 0.4	12 ± 2	0.5 ± 0.2	4 ± 2	3 ± 1	0.1 ± 0.5
$Z\gamma \rightarrow \ell^+ \ell^- \gamma$	1.6 ± 0.4	13.0 ± 0.5	0.3 ± 0.1	0.1 ± 0.0	0.1 ± 0.0	• • •
$ZZ \rightarrow \ell^+ \ell^- \ell^+ \ell^-$	0.9 ± 0.2	1.5 ± 0.2	0.1 ± 0.0	1.6 ± 0.0	0.7 ± 0.0	0.1 ± 0.0
$t\bar{t} \rightarrow \ell^+ \ell^- \nu \bar{\nu} b \bar{b}$	0.3 ± 0.0	•••	0.1 ± 0.0	0.1 ± 0.0	•••	• • •
Predicted background	4.3 ± 0.8	26 ± 2	1.0 ± 0.3	6 ± 2	4 ± 1	0.2 ± 0.5
$WZ \rightarrow \ell^{\pm} \nu \ell^{+} \ell^{-}$	14.0 ± 0.2	2.1 ± 0.1	0.9 ± 0.1	15.1 ± 0.4	2.0 ± 0.1	0.3 ± 0.1
Predicted total	18.3 ± 0.8	29 ± 2	1.9 ± 0.4	21 ± 2	6 ± 1	0.5 ± 0.6
Observed	26	23	3	25	12	5

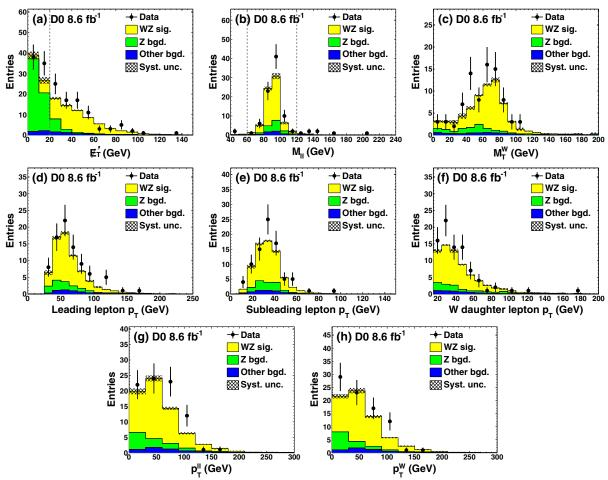


A. Dilepton mismeasurement

A correction for possible lepton p_T mismeasurement is determined by varying each individual lepton p_T within 1 standard deviation of its estimated uncertainty in order to separately minimize $a_T^{\ell\ell}$, $a_L^{\ell\ell}$ and $p_T^{\ell\ell}$. Electrons which are reconstructed close to module boundaries in the CC or in the IC have relatively poor energy resolution and are given special treatment. The estimated uncertainty may be inflated to cover the difference between the calorimeterbased p_T measurement and the alternative measurement from the central track. This is only allowed for the upward variation and protects against electrons for which the calorimeter has severely undermeasured the energy. The amount by which, e.g., $a_T^{\ell\ell}$ is reduced is denoted a_T^{δ} . These quantities are defined in such a way that they always carry a negative sign.

B. Calorimeter recoil

Two estimates of the calorimeter recoil are made, from the reconstructed jets and from the reconstructed $\not\!\!\!E_T$. Jets



are reconstructed using the D0 midpoint cone algorithm [29] with a cone size of $\Delta \mathcal{R} = 0.5$. They must be separated from the leptons by at least $\Delta \mathcal{R} > 0.3$ and satisfy $p_T > 15$ GeV. The p_T , a_T and a_L components are calculated for each jet in the event, e.g.,

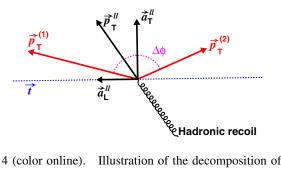


FIG. 4 (color online). Illustration of the decomposition of the dilepton p_T into a_T and a_L components.

$$a_T^{\text{jet(i)}} = \vec{p}_T^{\text{jet(i)}} \times \hat{t},\tag{8}$$

where $\vec{p}_T^{\text{jet(i)}}$ is the p_T vector of the *i*th jet. An individual jet which has a positive value (i.e., *increases* the momentum imbalance) is ignored. This approach ensures that jets which are not genuinely associated with the recoil system (e.g., from additional $p\bar{p}$ collisions or the underlying event) are not allowed to generate a fake imbalance in an otherwise well-reconstructed event. The sum of contributions from the jets is denoted, e.g., for the a_T component, a_T^{jets} .

The $\not{\!\!\! I}_T$ estimate subtracts any contribution from the two leptons and then tests how well the remaining $\not{\!\!\! I}_T$ balances the dilepton system. Between the jet- and $\not{\!\!\! I}_T$ -based corrections we choose (separately for the a_T , a_L and p_T components) the one that best balances the dilepton system. This correction term is denoted, e.g., a_T^{recoil} .

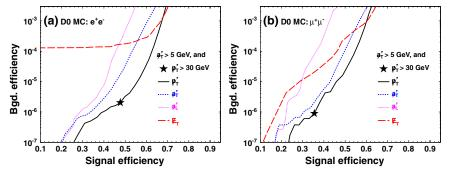


FIG. 5 (color online). Background vs signal efficiency for (a) e^+e^- and (b) $\mu^+\mu^-$ channels after varying the requirements on variables which are sensitive to the missing transverse momentum. The requirement $a'_T > 5$ GeV is always applied.

C. Track recoil

As a protection against events in which at least one hadronic jet fails to be reconstructed in the calorimeter, we attempt to recover any remaining activity in the tracker. Track jets are reconstructed by merging together reconstructed tracks within cones of size $\Delta \mathcal{R} = 0.5$. These tracks must satisfy $p_T > 1$ GeV. Track jets must have at least two tracks within the cone, and be separated by at least $\Delta \mathcal{R} = 0.3$ from the leptons, and by at least $\Delta \mathcal{R} = 0.5$ from any calorimeter jets. Corrections to each of the $(p_T, a_T, \text{ and } a_L)$ components are determined in the same way as for calorimeter jets.

D. Performance

Figure 5 shows the $Z \rightarrow \ell^+ \ell^-$ background efficiency versus the $ZZ \rightarrow \ell^+ \ell^- \nu \bar{\nu}$ signal efficiency for a range of The decays of $Z \rightarrow \tau^+ \tau^-$ into $e^+ e^-$, $\mu^+ \mu^-$ and $e^\pm \mu^\mp$ final states produce a genuine missing p_T along the a_L direction. Our $ZZ \rightarrow \ell^+ \ell^- \nu \bar{\nu}$ candidate selection requirements therefore include a "soft" requirement of $d_T^{\prime} >$ 5 GeV. The curves in Fig. 5 correspond to the combination of this requirement and a varying requirement on the variable under study. The p_T' variable has the best performance over the range of background efficiencies of interest. The efficiency for the requirement $p_T' > 30 \text{ GeV}$ (and $d_T' > 5$ GeV) is indicated explicitly by a star symbol. This is the requirement which is made in selecting $ZZ \rightarrow \ell^+ \ell^- \nu \bar{\nu}$ candidates. The optimization of the p_T' requirement is discussed later.

VII. SELECTION OF ZZ CANDIDATES

Decays of ZZ into the following final states are considered: $e^+e^-\nu\bar{\nu}$, $\mu^+\mu^-\nu\bar{\nu}$. Events must contain two oppositely charged tight quality leptons satisfying the p_T requirements described earlier and with $M_{\ell\ell}$ between 60 and 120 GeV. To reject events in which the missing transverse momentum estimators defined in Sec. VI are poorly reconstructed, we require that there are no more than two jets with $p_T > 15$ GeV and separated by at least $\Delta \mathcal{R} =$ 0.3 from the leptons. In order to reject $WZ \rightarrow \ell^{\pm} \nu \ell^{+} \ell^{-}$ and $ZZ \rightarrow \ell^+ \ell^- \ell^+ \ell^-$ events, there must be no additional EM clusters or muons according to the criteria in Sec. V. In addition, there must be no isolated tracks or hadronic taus with $p_T > 5$ GeV. This requirement is not necessary in the WZ analysis, for which the $ZZ \rightarrow \ell^+ \ell^- \ell^+ \ell^-$ background is less significant. These four types of objects are only considered if they are separated by at least $\Delta \mathcal{R} = 0.3$ from the leptons. The jet and additional lepton vetoes are also effective in suppressing the background from $t\bar{t} \rightarrow$ $\ell^+\ell^-\nu\bar{\nu}b\bar{b}$ decays. The number of events which satisfy these requirements is used as the denominator in the measurement of the ZZ/Z cross-section ratio. Including the jet and lepton vetoes in the Z selection helps to reduce the impact of uncertainties in the corresponding efficiencies.

Events are considered as $ZZ \rightarrow \ell^+ \ell^- \nu \bar{\nu}$ candidates if they further satisfy $d'_T > 5$ GeV (to reject $Z \rightarrow \tau^+ \tau^-$) and $p_T' > 30 \text{ GeV}$ (to reject $Z \rightarrow e^+ e^-$ and $Z \rightarrow \mu^+ \mu^-$). Tables III, IV, and V show, for the three subchannels, the predicted yields for each process. The yields are also presented for events that fail each requirement exclusively. Figure 6 shows the p_T' and $M_{\ell\ell}$ distributions before imposing their respective requirements. A neural network (NN) is trained to discriminate $ZZ \rightarrow \ell^+ \ell^- \nu \bar{\nu}$ from the dominant background in the final event sample $(WW \rightarrow \ell^+ \nu \ell^- \bar{\nu})$. The following input variables are used: the p_T of each lepton, the $\not\!\!E_T$, the center-of-mass scattering angle $\cos\theta_n^*$ [30], the azimuthal angle between the leading lepton and the dilepton system $\Delta \phi(\ell_1, \ell \ell)$ and $(M_{\ell\ell} - m_Z)/\sigma(M_{\ell\ell})$ where $\sigma(M_{\ell\ell})$ is the estimated uncertainty on the measured dilepton invariant mass. Figure 6 also shows the NN output distribution of the selected signal candidate events. Separate NNs are trained for the e^+e^- and $\mu^+\mu^-$ channels, and the e^+e^- version is shown for the $e^{\pm}\mu^{\mp}$ channel. Figure 7 shows a number of kinematic distributions for the combination of $ZZ \rightarrow$ $e^+e^-\nu\bar{\nu}$ and $ZZ \rightarrow \mu^+\mu^-\nu\bar{\nu}$ candidate events.

Figure 8 shows how the predicted ZZ cross-section measurement uncertainty varies as a function of the p_T'

TABLE III. Table of predicted signal and background yields for the $ZZ \rightarrow e^+e^-\nu\bar{\nu}$ signal and control regions. The systematic uncertainties are provided for the predictions.

		Rejected by requirement on					
Process	Accepted	p_T'	d_T'	M_{ll}	Extra lepton	Charge	Jets
$Z \rightarrow e^+ e^-$	0.6 ± 0.3	11666 ± 1665	0 ± 1	0.3 ± 0.2	3 ± 2		0.1 ± 0.1
$Z \rightarrow \tau^+ \tau^-$	0.1 ± 0.1	8 ± 2	1.4 ± 0.2				
$WW \rightarrow \ell^+ \nu \ell^- \bar{\nu}$	35 ± 1	35 ± 1	1.7 ± 0.1	33 ± 1	9 ± 5	0.3 ± 0.1	0.1 ± 0.1
$WZ \rightarrow \ell^{\pm} \nu \ell^{+} \ell^{-}$	2.3 ± 0.1	1.9 ± 0.1	0.2 ± 0.0	0.2 ± 0.1	14 ± 2	0.2 ± 0.1	
$W \rightarrow e \nu$	6 ± 2	13 ± 2	0.3 ± 0.1	5 ± 1	2 ± 1	4 ± 1	
$W\gamma \rightarrow e\nu\gamma$	3.3 ± 0.3	5.5 ± 0.5	0.0 ± 0.1	2.8 ± 0.5	0.6 ± 0.5	3.3 ± 0.4	
$ZZ \rightarrow \ell^+ \ell^- \ell^+ \ell^-$		0.1 ± 0.0			1.3 ± 0.2		
$t\bar{t} \rightarrow \ell^+ \ell^- \nu \bar{\nu} b \bar{b}$	1.0 ± 0.2	1.4 ± 0.2	0.4 ± 0.1	1.2 ± 0.1	7 ± 1		0.2 ± 0.1
Predicted background	48 ± 2	11749 ± 1668	4 ± 1	43 ± 2	37 ± 11	8 ± 1	0.4 ± 0.2
$ZZ \rightarrow \ell^+ \ell^- \nu \bar{\nu}$	13.6 ± 0.4	7.4 ± 0.2	1.3 ± 0.1	0.6 ± 0.0	4 ± 2	0.2 ± 0.0	0.1 ± 0.0
Predicted total	62 ± 3	11756 ± 1668	6 ± 1	43 ± 2	41 ± 13	8 ± 1	0.4 ± 0.2
Observed	61	10560	12	50	63	12	1

requirement. The expected systematic uncertainty rises rapidly below 25 GeV as the $Z \rightarrow \ell^+ \ell^-$ background starts to contaminate the sample. The requirement $p'_T > 30$ GeV is close to the minimum and is in a region where the systematic uncertainty is small.

VIII. SYSTEMATIC UNCERTAINTIES

We measure the ratios of WZ and ZZ cross sections relative to the inclusive Z boson cross section. Lepton reconstruction, identification and trigger efficiency uncertainties are largely cancelled in the ratio, as are those arising from the vetoes on additional lepton candidates or other activity. The WZ analysis is sensitive to the lepton identification efficiencies, since the signal and $Z \rightarrow \ell^+ \ell^$ samples differ by the requirement of an additional tight quality reconstructed electron or muon. The ZZ analysis is sensitive to the modeling of the diboson p_T , since requirements on the missing p_T estimators are less efficient in signal events with a large hadronic recoil. Tables VI and VII list the sources of systematic uncertainty on the WZ and ZZ cross-section measurements, respectively. We list the fractional variations in the number of predicted background events N_{bgd} , the acceptances (multiplied by efficiencies) for signal (A_{sig}) and $Z \rightarrow \ell^+ \ell^ (A_{\ell\ell})$ and the measured signal cross section σ_{sig} . The following sources of systematic uncertainty are considered.

- (i) *Beam conditions*: The differential distributions of the instantaneous luminosity and vertex *z* position are varied to cover any disagreement with the data.
- (ii) *Physics modeling*: The value of the g_2 parameter in RESBOS is varied when determining the corrections which are applied to the simulated $Z \rightarrow \ell^+ \ell^-$ events. This is a model parameter which describes the intrinsic transverse momentum of the partons within the colliding hadrons. As a test of sensitivity to the diboson p_T modeling, the reweighting in this variable is switched off.
- (iii) *Jet reconstruction*: The jet energy scale, resolution and reconstruction efficiencies are varied within their uncertainties. The simulation requires addi-

TABLE IV. Table of predicted signal and background yields for the $ZZ \rightarrow \mu^+ \mu^- \nu \bar{\nu}$ signal and control regions. The systematic uncertainties are provided for the predictions.

				Rejected by re	equirement on		
Process	Accepted	p_T'	d_T'	M_{ll}	Extra lepton	Charge	Jets
$Z \rightarrow \mu^+ \mu^-$	0.3 ± 0.5	8519 ± 1372	3 ± 6	2 ± 2	3 ± 2	0.4 ± 0.1	0.1 ± 0.1
$Z \rightarrow \tau^+ \tau^-$	•••	5 ± 3	1.4 ± 0.3	• • •	0.1 ± 0.0	• • •	
$WW \rightarrow \ell^+ \nu \ell^- \bar{\nu}$	31 ± 2	48 ± 2	1.4 ± 0.2	29 ± 2	9 ± 5		0.1 ± 0.1
$WZ \rightarrow \ell^{\pm} \nu \ell^{+} \ell^{-}$	2.0 ± 0.1	2.9 ± 0.2	0.2 ± 0.0	0.3 ± 0.0	12 ± 2	0.2 ± 0.1	
$W \rightarrow \mu \nu$	2.3 ± 0.4	9 ± 2	0.0 ± 0.1	2.9 ± 0.7	1.1 ± 0.9	0.8 ± 0.2	
$ZZ \rightarrow \ell^+ \ell^- \ell^+ \ell^-$		0.2 ± 0.0			0.9 ± 0.2		
$t\bar{t} \rightarrow \ell^+ \ell^- \nu \bar{\nu} b \bar{b}$	0.8 ± 0.1	2.0 ± 0.2	0.4 ± 0.1	0.9 ± 0.1	6 ± 1		0.2 ± 0.1
Predicted background	36 ± 2	8602 ± 1374	6 ± 6	36 ± 2	32 ± 9	1.4 ± 0.2	0.4 ± 0.3
$ZZ \rightarrow \ell^+ \ell^- \nu \bar{\nu}$	11.8 ± 0.3	11.0 ± 0.3	0.9 ± 0.1	0.8 ± 0.1	4 ± 2		
Predicted total	48 ± 2	8613 ± 1374	7 ± 6	36 ± 2	35 ± 11	1.4 ± 0.2	0.4 ± 0.3
Observed	58	7416	7	42	60	4	1

V.M. ABAZOV et al.

TABLE V.	Table of predicted yields in t	the $e^{\pm}\mu^{+}$ channel.	The systematic uncertainties a	re provided for the predictions.

				Rejected by	requirement on		
Process	Accepted	p_T'	a_T'	M_{ll}	Extra lepton	Charge	Jets
$Z \rightarrow e^+ e^-$		17 ± 7					
$Z \rightarrow \mu^+ \mu^-$	• • •	6 ± 2		0.3 ± 0.3	0.3 ± 0.1		
$Z \rightarrow \tau^+ \tau^-$	0.1 ± 0.1	19 ± 14	4.5 ± 0.4	0.1 ± 0.1	0.2 ± 0.2	• • •	• • •
$WW \rightarrow \ell^+ \nu \ell^- \bar{\nu}$	69 ± 3	84 ± 4	3.7 ± 0.2	67 ± 3	19 ± 11	0.4 ± 0.1	0.3 ± 0.2
$WZ \rightarrow \ell^{\pm} \nu \ell^{+} \ell^{-}$	0.4 ± 0.1	0.7 ± 0.1	• • •	0.4 ± 0.1	3.3 ± 0.6	0.4 ± 0.1	
$W \rightarrow e \nu$	4 ± 2	9 ± 3	0.1 ± 0.2	5 ± 1	1 ± 1	1.2 ± 0.6	
$W \rightarrow \mu \nu$	5 ± 4	12 ± 9	0.2 ± 0.1	5 ± 4	1 ± 2	3 ± 2	
$W\gamma \rightarrow e\nu\gamma$	3.4 ± 0.5	6.4 ± 0.4	0.1 ± 0.1	3.4 ± 0.3	0.7 ± 0.6	3.2 ± 0.3	
$ZZ \rightarrow \ell^+ \ell^- \ell^+ \ell^-$	•••	• • •	• • •	•••	0.2 ± 0.0	• • •	• • •
$t\bar{t} \rightarrow \ell^+ \ell^- \nu \bar{\nu} b\bar{b}$	2.3 ± 0.2	3.3 ± 0.2	1.0 ± 0.1	2.1 ± 0.2	13 ± 3	• • •	0.3 ± 0.1
Predicted background	84 ± 6	157 ± 19	9.6 ± 0.5	83 ± 6	39 ± 16	8 ± 3	0.5 ± 0.3
$ZZ \rightarrow \ell^+ \ell^- \nu \bar{\nu}$	•••	•••	• • •	0.1 ± 0.0	•••	• • •	
Predicted total	84 ± 6	157 ± 19	9.6 ± 0.5	83 ± 6	39 ± 16	8 ± 3	0.5 ± 0.3
Observed	73	162	7	96	60	8	0

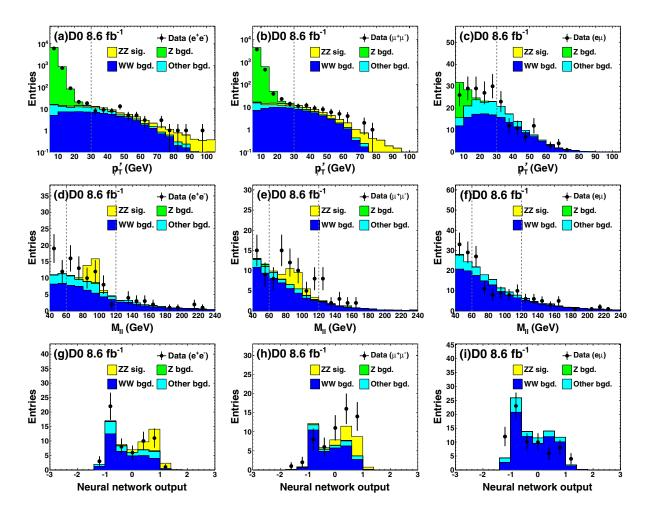
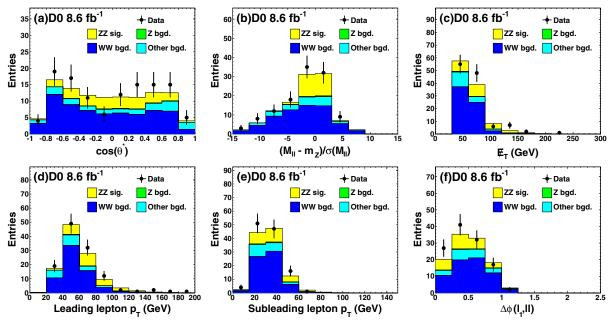


FIG. 6 (color online). (a–c) The p'_T distribution of the $ZZ \rightarrow \ell^+ \ell^- \nu \bar{\nu}$ candidate events before imposing the p'_T requirement. (d–f) The $M_{\ell\ell}$ distribution of the $ZZ \rightarrow \ell^+ \ell^- \nu \bar{\nu}$ candidate events before imposing the $M_{\ell\ell}$ requirement. (g–i) The neural network output distribution of the accepted $ZZ \rightarrow \ell^+ \ell^- \nu \bar{\nu}$ candidate events. For the $e^{\pm}\mu^{\mp}$ channel, the neural network trained in the e^+e^- channel is shown. The vertical dashed lines indicate the requirements on p'_T and $M_{\ell\ell}$. The signal normalization is as described in Sec. IV.



tional corrections to the energy response for jets in the IC region. An additional systematic uncertainty is assigned to these corrections. The track jet reconstruction efficiency is also varied to cover an observed disagreement with the data.

- (iv) Lepton momentum scale and resolution: The lepton momentum scales and resolutions are varied within their uncertainties, as are the reconstruction and identification efficiencies. Non-Gaussian tails in the lepton momentum resolution are also considered.
- (v) *Instrumental backgrounds*: The W + jets and Z + jets background normalizations are varied within the uncertainties of the estimate from data. All other variations on the simulation (e.g., lepton momentum scales and resolutions) are allowed to vary the shape of these backgrounds. Since PYTHIA does not

include the matrix element for wide angle photon emission in $W\gamma$ production, the normalization of this process is varied by a factor of 2, which is considered to be an overestimate but introduces no significant uncertainty on the ZZ cross-section measurement.

(vi) *Trigger efficiencies*: The trigger efficiencies are estimated to introduce a negligible uncertainty into the cross-section measurements.

IX. MEASUREMENT OF CROSS SECTIONS

The ratios of the signal (WZ or ZZ) cross sections to the inclusive Z boson cross section are determined as follows:

$$\mathcal{R} \; = \; rac{N^{
m obs}_{
m sig}/(A_{
m sig} imes B_{
m sig} imes \mathcal{L})}{N^{
m obs}_{\ell\ell}/(A_{\ell\ell} imes B_{\ell\ell} imes \mathcal{L})},$$

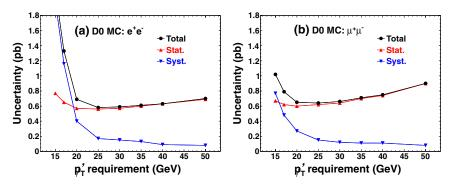


FIG. 8 (color online). Variation of the predicted uncertainties on the measured ZZ cross section with the choice of p_T' requirement in the (a) e^+e^- and (b) $\mu^+\mu^-$ channels.

TABLE VI. Table of uncertainty sources in the WZ cross section measurement after combining the four subchannels. All values are given in percent.

	N _{bgd}	$A_{\ell\ell}$	A _{sig}	$A_{\ell\ell}/A_{\rm sig}$	$\sigma_{ m sig}$
L_{inst} profile	4.0	2.4	3.3	0.9	0.2
Vertex z profile	1.6	1.3	0.9	0.4	0.7
$Z/\gamma^* p_T$	0.0	0.0	0.0	0.0	0.2
Diboson p_T	0.1	0.0	0.4	0.4	0.2
Jet energy scale	6.0	0.1	0.3	0.2	1.3
Jet energy resolution	2.2	0.0	0.0	0.0	0.2
IC jet treatment	1.1	0.0	0.0	0.0	0.2
Electron p_T scale	0.3	0.0	0.1	0.1	0.2
Electron p_T resolution	1.0	0.1	0.0	0.0	0.2
Electron p_T tails	0.1	0.0	0.3	0.4	0.2
Muon p_T scale	0.1	0.0	0.1	0.1	0.2
Muon p_T resolution	0.9	0.1	0.1	0.0	0.2
Muon p_T tails	1.0	0.2	0.4	0.2	0.2
Track reconstruction	0.1	0.7	1.1	0.3	0.7
Muon reconstruction	0.2	0.3	0.5	0.2	0.2
Electron reconstruction	0.2	0.2	0.2	0.0	0.2
Z/γ^* + jets model	17.7	0.0	0.0	0.0	2.5
Systematic	19.4	2.9	3.7	1.2	3.1
Statistical	• • •	•••	• • •	•••	13.2
Total	19.4	2.9	3.7	1.2	13.6

where \mathcal{L} is the integrated luminosity; $B_{\ell\ell}$ and B_{sig} are the known branching fractions for $Z \rightarrow \ell^+ \ell^-$ and the signal decay, respectively [27]. We choose an acceptance window of $60 < M_{\ell\ell} < 120$ GeV.

The number of observed signal events, $N_{\text{sig}}^{\text{obs}}$ is determined by allowing the predicted signal yield to float such that the following likelihood function is maximized:

$$L = \prod_{i=0}^{\text{bins}} \mathcal{P}(N_i^{\text{obs}}; N_i^{\text{pred}}),$$
(9)

where \mathcal{P} is the Poisson probability to observe N_i^{obs} events in the *i*th bin, given a prediction of N_i^{pred} . In the WZ analysis, the M_T distribution is used, while the neural network output distribution is used in the ZZ analysis. The 68% C.L. interval on the signal yield is defined by $\delta(\ln L) = 0.5$, with respect to the maximum of $\ln L$.

Table VIII lists, for the six different subchannels, the ratios of inclusive Z and signal acceptances which are estimated from the simulation. Table IX lists the measured \mathcal{R} values. The p values for consistency of the different subchannels are 54% and 11% for the WZ and ZZ analyses, respectively, evaluated using a χ^2 test. For the combination of respective subchannels, we measure

$$\mathcal{R}$$
 (WZ) = 0.593 ± 0.080(stat) ± 0.017(syst)(×10⁻³),
 \mathcal{R} (ZZ) = 0.216 ± 0.058(stat) ± 0.017(syst)(×10⁻³).

A theoretical calculation of the Z cross section can be used to translate these into signal cross-section

TABLE VII. Table of uncertainty sources in the ZZ cross section measurement after combining the e^+e^- and $\mu^+\mu^-$ channels. All values are given in percent.

	N _{bgd}	$A_{\ell\ell}$	$A_{\rm sig}$	$A_{\ell\ell}/A_{\rm sig}$	$\sigma_{ m sig}$
$L_{\rm inst}$ profile	1.5	4.5	5.2	0.7	1.8
Vertex z profile	1.0	1.3	0.7	0.6	2.5
$Z/\gamma^* p_T$	0.0	0.0	0.0	0.0	0.6
Diboson p_T	2.6	0.0	1.8	1.8	3.7
Jet energy scale	1.1	0.8	1.5	0.8	1.8
Jet energy resolution	0.9	0.1	0.1	0.0	1.8
IC jet treatment	0.2	0.2	0.4	0.2	0.6
Jet reconstruction	0.5	0.3	0.0	0.2	0.0
Track jet reconstruction	1.5	0.0	1.1	1.2	3.1
Electron p_T scale	0.4	0.0	0.0	0.0	0.6
Electron p_T resolution	1.0	0.1	0.5	0.4	1.8
Electron p_T tails	1.0	0.0	0.6	0.6	1.2
Muon p_T scale	0.1	0.0	0.0	0.0	0.0
Muon p_T resolution	0.5	0.1	0.5	0.5	0.6
Muon p_T tails	0.1	0.1	0.5	0.4	0.6
Lepton efficiency vs p_T	0.0	0.0	0.0	0.0	0.6
Lepton efficiency vs η	0.0	0.0	0.0	0.0	0.6
W + jets model.	1.9	0.0	0.0	0.0	0.6
$W\gamma$ model.	3.9	0.0	0.0	0.0	1.8
Systematic	6.0	4.8	6.0	2.6	7.1
Statistical	•••	•••	•••	•••	27.0
Stat ⊕ syst	6.0	4.8	6.0	2.6	27.9

measurements. The product of the cross section and branching fraction for $Z \rightarrow \ell^+ \ell^-$ (one lepton flavor) is calculated using a modified version of the next-to-NLO code of Ref. [31] with the MRST2004 next-to-NLO PDFs [32]. Since this code excludes the γ^* and Z/γ^* interference, a correction factor is determined using PYTHIA and the NLO event generator MC@NLO [33]. For $60 < M_{\ell\ell} < 120$ GeV, the result is,

$$\sigma(p\bar{p} \to Z/\gamma^*) \times B_{\ell\ell} = 255.8^{+5.1}_{-12.0} \text{ pb},$$

where the uncertainties arise from variations in the PDFs and the renormalization and factorization scales, and with $B_{\ell\ell} = 3.3658 \pm 0.0023\%$ [27]. The measured WZ cross section with $60 < M_{\ell\ell} < 120$ GeV is

TABLE VIII. Table of acceptance ratios for the different subchannels, where the quoted uncertainties are systematic. Also shown are the numbers of observed events at the dilepton selection stage, $N_{\ell\ell}^{obs}$.

Subchannel	$A_{\ell\ell}/A_{ m sig}$	$N_{\ell\ell}^{ m obs}$
$WZ \rightarrow e^{\pm} \nu e^{+} e^{-}$	2.242 ± 0.025	459336
$WZ \rightarrow \mu^{\pm} \nu e^{+} e^{-}$	1.495 ± 0.023	419069
$WZ \rightarrow e^{\pm} \nu \mu^{+} \mu^{-}$	1.704 ± 0.027	493202
$WZ \rightarrow \mu^{\pm} \nu \mu^{+} \mu^{-}$	1.443 ± 0.023	443869
$ZZ \rightarrow e^+ e^- \nu \bar{\nu}$	1.638 ± 0.049	319797
$ZZ \to \mu^+ \mu^- \nu \bar{\nu}$	2.052 ± 0.059	342603

MEASUREMENT OF THE WZ AND ZZ PRODUCTION ...

TABLE IX. Table of \mathcal{R} values measured for each of the subchannels, where the uncertainties correspond to statistical and systematic components added in quadrature.

Subchannel	$\mathcal{R}(imes 10^{-3})$
$WZ \rightarrow e^{\pm} \nu e^{+} e^{-}$	0.70 ± 0.20
$WZ \rightarrow \mu^{\pm} \nu e^{+} e^{-}$	0.40 ± 0.14
$WZ \rightarrow e^{\pm} \nu \mu^{+} \mu^{-}$	0.66 ± 0.17
$WZ \rightarrow \mu^{\pm} \nu \mu^{+} \mu^{-}$	0.61 ± 0.16
$ZZ \rightarrow e^+ e^- \nu \bar{\nu}$	0.13 ± 0.07
$ZZ \rightarrow \mu^+ \mu^- \nu \bar{\nu}$	0.33 ± 0.10

$$\sigma(p\bar{p} \rightarrow WZ) = 4.50 \pm 0.61(\text{stat})^{+0.16}_{-0.25}(\text{syst}) \text{ pb.}$$

This result is slightly larger than, but still consistent with, a prediction of 3.21 ± 0.19 pb from the NLO program MCFM [34] with the MSTW2008 NLO PDFs [35] and setting the renormalization and factorization scales equal to $m_W + m_Z$. The measured ZZ cross section with $60 < M_{\ell\ell} < 120$ GeV is

$$\sigma(p\bar{p} \rightarrow ZZ) = 1.64 \pm 0.44(\text{stat})^{+0.13}_{-0.15}(\text{syst}) \text{ pb.}$$

This can be compared to a prediction of 1.30 ± 0.10 pb from MCFM setting the renormalization and factorization scales equal to $2m_Z$. For comparing to and combining with previous measurements, it is more convenient to correct the cross sections for the presence of diagrams involving γ^* . A correction of +3.4% is obtained by comparing ZZ cross sections with and without γ^* and Z/γ^* interference from MCFM [34]. Combining this corrected ZZ cross section with a previous D0 measurement [9] in the $ZZ \rightarrow \ell^+ \ell^- \ell^+ \ell^-$ channel yields

$$\sigma(p\bar{p} \rightarrow ZZ) = 1.44^{+0.31}_{-0.28}(\text{stat})^{+0.17}_{-0.19}(\text{syst}) \text{ pb}$$

X. CONCLUSIONS

We measure the production cross sections for the processes $p\bar{p} \rightarrow WZ \rightarrow \ell^{\pm} \nu \ell^{+} \ell^{-}$ and $p\bar{p} \rightarrow ZZ \rightarrow$ $\ell^+ \ell^- \nu \bar{\nu}$, using 8.6 fb⁻¹ of integrated luminosity collected by the D0 experiment at the Fermilab Tevatron collider. For decay channels involving electrons and muons, we observe agreement between the different subchannels as can be seen in Fig. 9. Combining the subchannels yields a WZ cross section of $4.50^{+0.63}_{-0.66}$ pb, which is slightly larger than, but still consistent with, the standard model prediction of 3.21 ± 0.19 pb. The ZZ cross section is measured to be 1.64 ± 0.46 pb, which is also in agreement with a standard-model prediction of 1.30 ± 0.10 pb. These are the most precise measurements to date of the WZ and ZZ cross sections in $p\bar{p}$ collisions at $\sqrt{s} = 1.96$ TeV. Correcting for the contribution from γ^* and Z/γ^* interference and combining with a previous measurement in the

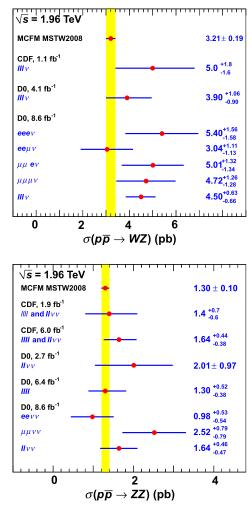


FIG. 9 (color online). Comparison of the measured ZZ and WZ cross sections with SM predictions, and with previous measurements in leptonic final states. The ZZ cross section measured by D0 in the $ZZ \rightarrow \ell^+ \ell^- \ell^+ \ell^-$ channel has been corrected to the same dilepton invariant mass range as considered in this analysis.

 $\ell^+\ell^-\ell^+\ell^-$ channel yields a ZZ cross section of $1.44^{+0.35}_{-0.34}$ pb.

ACKNOWLEDGMENTS

We thank the staffs at Fermilab and collaborating institutions and acknowledge support from the DOE and NSF (USA); CEA and CNRS/IN2P3 (France); FASI, Rosatom and RFBR (Russia); CNPq, FAPERJ, FAPESP and FUNDUNESP (Brazil); DAE and DST (India); Colciencias (Colombia); CONACyT (Mexico); KRF and KOSEF (Korea); CONICET and UBACyT (Argentina); FOM (The Netherlands); STFC and the Royal Society (United Kingdom); MSMT and GACR (Czech Republic); CRC Program and NSERC (Canada); BMBF and DFG (Germany); SFI (Ireland); The Swedish Research Council (Sweden); and CAS and CNSF (China). V. M. ABAZOV et al.

- K. Hagiwara, S. Ishihara, R. Szalapski, and D. Zeppenfeld, Phys. Rev. D 48, 2182 (1993).
- [2] U. Baur and D. Rainwater, Phys. Rev. D 62, 113011 (2000).
- [3] A. Abulencia et al., Phys. Rev. Lett. 98, 161801 (2007).
- [4] V. Abazov *et al.* (D0 Collaboration), Phys. Rev. D **76**, 111104(R) (2007).
- [5] V. Abazov et al., Phys. Lett. B 695, 67 (2011).
- [6] V. Abazov et al., Phys. Rev. Lett. 101, 171803 (2008).
- [7] V. Abazov et al., Phys. Rev. D 78, 072002 (2008).
- [8] T. Aaltonen et al., Phys. Rev. Lett. 100, 201801 (2008).
- [9] V. Abazov *et al.*, Phys. Rev. D 84, 011103 (2011).
- [10] This cross section is corrected for the γ^* contribution.
- [11] T. Aaltonen *et al.* (CDF Collaboration), Phys. Rev. Lett. 108, 101801 (2012).
- [12] G. Aad *et al.* (ATLAS Collaboration), Phys. Lett. B **709**, 341 (2012).
- [13] G. Aad *et al.* (ATLAS Collaboration), Phys. Rev. Lett. 108, 041804 (2012).
- [14] V. Abazov *et al.*, Nucl. Instrum. Methods Phys. Res., Sect. A 565, 463 (2006).
- [15] M. Abolins *et al.*, Nucl. Instrum. Methods Phys. Res., Sect. A 584, 75 (2008).
- [16] S. Ahmed *et al.*, Nucl. Instrum. Methods Phys. Res., Sect. A 634, 8 (2011).
- [17] Rapidity is defined by $y = (1/2) \ln[(E p_z)/(E + p_z)]$, where *E* is the energy and p_z is the momentum component parallel to the proton beam direction. Pseudorapidity is defined by $\eta = -\ln[\tan(\theta/2)]$, where θ is the polar angle measured relative to the center of the detector.
- [18] A. Hoecker et al., Report No. CERN-OPEN 007, 2007.
- [19] We define $(\Delta \mathcal{R})^2 = (\Delta \phi)^2 + (\Delta \eta)^2$, where $\Delta \phi$ and $\Delta \eta$ are the differences between two objects in azimuth and pseudorapidity, respectively.

- [20] T. Sjostrand, P. Edén, C. Friberg, L. Lönnblad, G. Miu, S. Mrenna, E. Norrbin, Comput. Phys. Commun. 135, 238 (2001).
- [21] D. Stump, J. Huston, J. Pumplin, W.-K. Tung, H.-L. Lai, S. Kuhlmann, and J. F. Owens, J. High Energy Phys. 10 (2003) 046.
- [22] R. Brun and F. Carminati, CERN Program Library Long Writeup, Report No. W5013, 1993.
- [23] C. Balázs and C.-P. Yuan, Phys. Rev. D 56, 5558 (1997).
- [24] P. Nason, J. High Energy Phys. 11 (2004) 040.
- [25] S. Frixione, P. Nason, and C. Oleari, J. High Energy Phys. 11 (2007) 070.
- [26] V. Abazov *et al.* (D0 Collaboration), Phys. Rev. D 76, 092007 (2007).
- [27] K. Nakamura et al., J. Phys. G 37, 075021 (2010).
- [28] M. Vesterinen and T. Wyatt, Nucl. Instrum. Methods Phys. Res., Sect. A 602, 432 (2009).
- [29] G. Blazey et al., in Proceedings of the Workshop: QCD and Weak Boson Physics in Run II, edited by U. Baur, R. Ellis, and D. Zeppenfeld (2000) (Report No. Fermilab-Pub-00/297).
- [30] A. Banfi, S. Redford, M. Vesterinen, P. Waller, and T. R. Wyatt, Eur. Phys. J. C 71, 1600 (2011).
- [31] R. Hamberg, W. van Neerven, and T. Matsuura, Nucl. Phys. **B359**, 343 (1991).
- [32] A.D. Martin, R.G. Roberts, W.J. Stirling, and R.S. Thorne, Phys. Lett. B 604, 61 (2004).
- [33] S. Frixione and B. Webber, J. High Energy Phys. 06 (2002) 029.
- [34] J. M. Campbell and R. K. Ellis, Phys. Rev. D 60, 113006 (1999).
- [35] A. Martin, W. Stirling, R. Thorne, and G. Watt, Eur. Phys. J. C 63, 189 (2009).