DarkSide-20k sensitivity to light dark matter particles

```
F. Acerbi, P. Adhikari, P. Agnes, 4 I. Ahmad, S. Albergo, 6,7 I. F. M. Albuquerque, T. Alexander, 9
  A. K. Alton, <sup>10</sup> P. Amaudruz, <sup>11</sup> M. Angiolilli, <sup>3,4</sup> E. Aprile, <sup>12</sup> R. Ardito, <sup>13,14</sup> M. Atzori Corona, <sup>15,16</sup> D. J. Auty, <sup>17</sup>
     M. Ave, I. C. Avetisov, 18 O. Azzolini, 19 H. O. Back, 20 Z. Balmforth, 21 A. Barrado Olmedo, 22 P. Barrillon, 23
     G. Batignani, <sup>24, 25</sup> P. Bhowmick, <sup>26</sup> S. Blua, <sup>27, 28</sup> V. Bocci, <sup>29</sup> W. Bonivento, <sup>15</sup> B. Bottino, <sup>30, 31</sup> M. G. Boulay, <sup>2</sup>
       A. Buchowicz, <sup>32</sup> S. Bussino, <sup>33, 34</sup> J. Busto, <sup>23</sup> M. Cadeddu, <sup>15</sup> M. Cadoni, <sup>15, 16</sup> R. Calabrese, <sup>35</sup> V. Camillo, <sup>36</sup>
     A. Caminata, <sup>31</sup> N. Canci, <sup>35</sup> A. Capra, <sup>11</sup> M. Caravati, <sup>3,4</sup> M. Cárdenas-Montes, <sup>22</sup> N. Cargioli, <sup>15,16</sup> M. Carlini, <sup>4</sup>
A. Castellani, <sup>13, 14</sup> P. Castello, <sup>15, 37</sup> P. Cavalcante, <sup>4</sup> S. Cebrian, <sup>38</sup> J. M. Cela Ruiz, <sup>22</sup> S. Chashin, <sup>39</sup> A. Chepurnov, <sup>39</sup>
        L. Cifarelli, 40, 41 D. Cintas, 38 M. Citterio, 14 B. Cleveland, 42, 43 Y. Coadou, 23 V. Cocco, 15 D. Colaiuda, 4, 44
       E. Conde Vilda, <sup>22</sup> L. Consiglio, <sup>4</sup> B. S. Costa, <sup>8</sup> M. Czubak, <sup>45</sup> M. D'Aniello, <sup>46,35</sup> S. D'Auria, <sup>47,14</sup> M. D. Da
      Rocha Rolo,<sup>27</sup> G. Darbo,<sup>31</sup> S. Davini,<sup>31</sup> S. De Cecco,<sup>48, 29</sup> G. De Guido,<sup>49, 14</sup> G. Dellacasa,<sup>27</sup> A. V. Derbin,<sup>50</sup>
 A. Devoto, <sup>15, 16</sup> F. Di Capua, <sup>51, 35</sup> A. Di Ludovico, <sup>4</sup> L. Di Noto, <sup>31</sup> P. Di Stefano, <sup>52</sup> L. K. Dias, <sup>8</sup> D. Díaz Mairena, <sup>22</sup>
 X. Ding,<sup>53</sup> C. Dionisi,<sup>48,29</sup> G. Dolganov,<sup>54</sup> F. Dordei,<sup>15</sup> V. Dronik,<sup>55</sup> A. Elersich,<sup>56</sup> E. Ellingwood,<sup>52</sup> T. Erjavec,<sup>56</sup>
M. Fernandez Diaz, <sup>22</sup> A. Ficorella, <sup>1</sup> G. Fiorillo, <sup>51,35</sup> P. Franchini, <sup>21,57</sup> D. Franco, <sup>58</sup> H. Frandini Gatti, <sup>59</sup> E. Frolov, <sup>60</sup>
F. Gabriele, <sup>15</sup> D. Gahan, <sup>15,16</sup> C. Galbiati, <sup>53</sup> G. Galiński, <sup>32</sup> G. Gallina, <sup>53</sup> G. Gallus, <sup>15,37</sup> M. Garbini, <sup>61,41</sup> P. Garcia
    Abia, <sup>22</sup> A. Gawdzik, <sup>62</sup> A. Gendotti, <sup>63</sup> A. Ghisi, <sup>13, 14</sup> G. K. Giovanetti, <sup>64</sup> V. Goicoechea Casanueva, <sup>65</sup> A. Gola, <sup>1</sup>
     L. Grandi, <sup>66</sup> G. Grauso, <sup>35</sup> G. Grilli di Cortona, <sup>4</sup> A. Grobov, <sup>54</sup> M. Gromov, <sup>39</sup> M. Guerzoni, <sup>41</sup> M. Gulino, <sup>67,68</sup>
         C. Guo, ^{69} B. R. Hackett, ^9 A. Hallin, ^{17} A. Hamer, ^{70} M. Haranczyk, ^{45} B. Harrop, ^{53} T. Hessel, ^{58} S. Hill, ^{21}
   S. Horikawa, 4, 44 J. Hu, <sup>17</sup> F. Hubaut, <sup>23</sup> J. Hucker, <sup>52</sup> T. Hugues, <sup>52</sup> E. V. Hungerford, <sup>71</sup> A. Ianni, <sup>53</sup> V. Ippolito, <sup>29</sup>
  A. Jamil, <sup>53</sup> C. Jillings, <sup>42, 43</sup> S. Jois, <sup>21</sup> P. Kachru, <sup>3, 4</sup> R. Keloth, <sup>36</sup> N. Kemmerich, <sup>8</sup> A. Kemp, <sup>26</sup> C. L. Kendziora, <sup>53</sup>
       M. Kimura, K. Kondo, 4,44 G. Korga, L. Kotsiopoulou, S. Koulosousas, A. Kubankin, 55 P. Kunzé, 3,4
 M. Kuss, <sup>25</sup> M. Kuźniak, <sup>5</sup> M. Kuzwa, <sup>5</sup> M. La Commara, <sup>72,35</sup> M. Lai, <sup>73</sup> E. Le Guirriec, <sup>23</sup> E. Leason, <sup>21</sup> A. Leoni, <sup>4,44</sup>
      L. Lidey, M. Lissia, 15 L. Luzzi, 22 O. Lychagina, 74 O. Macfadyen, 21 I. N. Machulin, 54, 75 S. Manecki, 42, 43, 52
       I. Manthos, <sup>76,77</sup> L. Mapelli, <sup>53</sup> A. Marasciulli, <sup>4</sup> S. M. Mari, <sup>33,34</sup> C. Mariani, <sup>36</sup> J. Maricic, <sup>65</sup> M. Martinez, <sup>38</sup>
       C. J. Martoff, 9,78 G. Matteucci, 51,35 K. Mavrokoridis, 59 A. B. McDonald, 52 J. Mclaughlin, 21,11 S. Merzi, 1
             A. Messina, 48, 29 R. Milincic, 65 S. Minutoli, 31 A. Mitra, 79 S. Moioli, 49, 14 J. Monroe, 26 E. Moretti, 1
       M. Morrocchi, ^{24,\,25} T. Mroz, ^{45} V. N. Muratova, ^{50} M. Murphy, ^{36} M. Murra, ^{12} C. Muscas, ^{15,\,37} P. Musico, ^{31}
       R. Nania, 41 M. Nessi, 80 G. Nieradka, 5 K. Nikolopoulos, 76, 77 E. Nikoloudaki, 58 J. Nowak, 57 K. Olchanski, 11
        A. Oleinik, <sup>55</sup> V. Oleynikov, <sup>60</sup> P. Organtini, <sup>4,53</sup> A. Ortiz de Solórzano, <sup>38</sup> M. Pallavicini, <sup>30,31</sup> L. Pandola, <sup>67</sup>
         E. Pantic, <sup>56</sup> E. Paoloni, <sup>24, 25</sup> D. Papi, <sup>17</sup> G. Pastuszak, <sup>32</sup> G. Paternoster, <sup>1</sup> A. Peck, <sup>73</sup> P. A. Pegoraro, <sup>15, 37</sup>
         K. Pelczar, <sup>45</sup> L. A. Pellegrini, <sup>49,14</sup> R. Perez, <sup>8</sup> F. Perotti, <sup>13,14</sup> V. Pesudo, <sup>22</sup> S. Piacentini, <sup>48,29</sup> N. Pino, <sup>7,6</sup>
     G. Plante, <sup>12</sup> A. Pocar, <sup>81</sup> M. Poehlmann, <sup>56</sup> S. Pordes, <sup>36</sup> P. Pralavorio, <sup>23</sup> D. Price, <sup>62</sup> S. Puglia, <sup>6,7</sup> M. Queiroga
      Bazetto, <sup>59</sup> F. Ragusa, <sup>47, 14</sup> Y. Ramachers, <sup>79</sup> A. Ramirez, <sup>71</sup> S. Ravinthiran, <sup>59</sup> M. Razeti, <sup>15</sup> A. L. Renshaw, <sup>71</sup>
M. Rescigno, <sup>29</sup> F. Retiere, <sup>11</sup> L. P. Rignanese, <sup>41</sup> A. Rivetti, <sup>27</sup> A. Roberts, <sup>59</sup> C. Roberts, <sup>62</sup> G. Rogers, <sup>76</sup> L. Romero, <sup>22</sup>
       M. Rossi, <sup>31</sup> A. Rubbia, <sup>63</sup> D. Rudik, <sup>51, 35, 75</sup> M. Sabia, <sup>48, 29</sup> P. Salomone, <sup>48, 29</sup> O. Samoylov, <sup>74</sup> E. Sandford, <sup>62</sup>
      S. Sanfilippo, <sup>67</sup> D. Santone, <sup>21</sup> R. Santorelli, <sup>22</sup> E. M. Santos, <sup>8</sup> C. Savarese, <sup>62</sup> E. Scapparone, <sup>41</sup> G. Schillaci, <sup>67</sup>
       F. G. Schuckman II,<sup>52</sup> G. Scioli,<sup>40,41</sup> D. A. Semenov,<sup>50</sup> V. Shalamova,<sup>73</sup> A. Sheshukov,<sup>74</sup> M. Simeone,<sup>82,35</sup>
 P. Skensved,<sup>52</sup> M. D. Skorokhvatov,<sup>54,75</sup> O. Smirnov,<sup>74</sup> T. Smirnova,<sup>54</sup> B. Smith,<sup>11</sup> A. Sotnikov,<sup>74</sup> F. Spadoni,<sup>9</sup> M. Spangenberg,<sup>79</sup> R. Stefanizzi,<sup>15</sup> A. Steri,<sup>15,83</sup> V. Stornelli,<sup>4,44</sup> S. Stracka,<sup>25</sup> S. Sulis,<sup>15,37</sup> A. Sung,<sup>53</sup> C. Sunny,<sup>5</sup>
          Y. Suvorov, <sup>51</sup>, <sup>35</sup>, <sup>54</sup> A. M. Szelc, <sup>70</sup> O. Taborda, <sup>3</sup>, <sup>4</sup> R. Tartaglia, <sup>4</sup> A. Taylor, <sup>59</sup> J. Taylor, <sup>59</sup> S. Tedesco, <sup>27</sup>
    G. Testera, <sup>31</sup> K. Thieme, <sup>65</sup> A. Thompson, <sup>21</sup> A. Tonazzo, <sup>58</sup> S. Torres-Lara, <sup>71</sup> A. Tricomi, <sup>6,7</sup> E. V. Unzhakov, <sup>50</sup>
           T. J. Vallivilayil, <sup>3,4</sup> M. Van Uffelen, <sup>23</sup> L. Velazquez-Fernandez, <sup>70</sup> T. Viant, <sup>63</sup> S. Viel, <sup>2</sup> A. Vishneva, <sup>74</sup>
       R. B. Vogelaar, <sup>36</sup> J. Vossebeld, <sup>59</sup> B. Vyas, <sup>2</sup> M. B. Walczak, <sup>3,4</sup> Y. Wang, <sup>69,84</sup> H. Wang, <sup>85</sup> S. Westerdale, <sup>73</sup>
L. Williams, <sup>86</sup> R. Wojaczyński, <sup>5</sup> M. Wojcik, <sup>87</sup> M. M. Wojcik, <sup>45</sup> T. Wright, <sup>36</sup> Y. Xie, <sup>69,84</sup> C. Yang, <sup>69,84</sup> J. Yin, <sup>69,84</sup>
      A. Zabihi,<sup>5</sup> P. Zakhary,<sup>5</sup> A. Zani,<sup>14</sup> Y. Zhang,<sup>69</sup> T. Zhu,<sup>56</sup> A. Zichichi,<sup>40,41</sup> G. Zuzel,<sup>45</sup> and M. P. Zykova<sup>18</sup>
                                                                 (The DarkSide-20k Collaboration)*
```

¹Fondazione Bruno Kessler, Povo 38123, Italy ²Department of Physics, Carleton University, Ottawa, ON K1S 5B6, Canada ³Gran Sasso Science Institute, L'Aquila 67100, Italy ⁴INFN Laboratori Nazionali del Gran Sasso, Assergi (AQ) 67100, Italy

⁵ Astro CeNT, Nicolaus Copernicus Astronomical Center of the Polish Academy of Sciences, 00-614 Warsaw, Poland

```
<sup>6</sup>INFN Catania, Catania 95121, Italy
                                           <sup>7</sup> Università of Catania, Catania 95124, Italy
                         <sup>8</sup>Instituto de Física, Universidade de São Paulo, São Paulo 05508-090, Brazil
                              <sup>9</sup>Pacific Northwest National Laboratory, Richland, WA 99352, USA
                          <sup>10</sup>Physics Department, Augustana University, Sioux Falls, SD 57197, USA
                             <sup>11</sup> TRIUMF, 4004 Wesbrook Mall, Vancouver, BC V6T 2A3, Canada
                           <sup>12</sup>Physics Department, Columbia University, New York, NY 10027, USA
               <sup>13</sup>Civil and Environmental Engineering Department, Politecnico di Milano, Milano 20133, Italy
                                               <sup>14</sup>INFN Milano, Milano 20133, Italy
                                              <sup>15</sup>INFN Cagliari, Cagliari 09042, Italy
                        <sup>16</sup>Physics Department, Università degli Studi di Cagliari, Cagliari 09042, Italy
                      <sup>17</sup>Department of Physics, University of Alberta, Edmonton, AB T6G 2R3, Canada
                             <sup>8</sup> Mendeleev University of Chemical Technology, Moscow 125047, Russia
                            <sup>19</sup>INFN Laboratori Nazionali di Legnaro, Legnaro (Padova) 35020, Italy
                           <sup>20</sup>Savannah River National Laboratory, Jackson, SC 29831, United States
                   <sup>21</sup>Department of Physics, Royal Holloway University of London, Egham TW20 0EX, UK
         <sup>22</sup> CIEMAT, Centro de Investigaciones Energéticas, Medioambientales y Tecnológicas, Madrid 28040, Spain
       <sup>23</sup> Centre de Physique des Particules de Marseille, Aix Marseille Univ, CNRS/IN2P3, CPPM, Marseille, France
                            <sup>24</sup>Physics Department, Università degli Studi di Pisa, Pisa 56127, Italy
                                                  <sup>25</sup>INFN Pisa, Pisa 56127, Italy
                                   <sup>26</sup> University of Oxford, Oxford OX1 2JD, United Kingdom
                                                <sup>27</sup>INFN Torino, Torino 10125, Italy
                <sup>28</sup> Department of Electronics and Communications, Politecnico di Torino, Torino 10129, Italy
                                          <sup>29</sup>INFN Sezione di Roma, Roma 00185, Italy
                         <sup>30</sup>Physics Department, Università degli Studi di Genova, Genova 16146, Italy
                                              <sup>31</sup>INFN Genova, Genova 16146, Italy
    <sup>32</sup>Institute of Radioelectronics and Multimedia Technology, Warsaw University of Technology, 00-661 Warsaw, Poland
                                              <sup>33</sup>INFN Roma Tre, Roma 00146, Italy
                <sup>34</sup>Mathematics and Physics Department, Università degli Studi Roma Tre, Roma 00146, Italy
                                                <sup>35</sup>INFN Napoli, Napoli 80126, Italy
                                          <sup>36</sup> Virginia Tech, Blacksburg, VA 24061, USA
        <sup>37</sup>Department of Electrical and Electronic Engineering, Università degli Studi di Cagliari, Cagliari 09123, Italy
           <sup>38</sup> Centro de Astropartículas y Física de Altas Energías, Universidad de Zaragoza, Zaragoza 50009, Spain
           <sup>39</sup>Skobeltsyn Institute of Nuclear Physics, Lomonosov Moscow State University, Moscow 119234, Russia
               <sup>40</sup>Department of Physics and Astronomy, Università degli Studi di Bologna, Bologna 40126, Italy
                                              <sup>41</sup>INFN Bologna, Bologna 40126, Italy
              <sup>42</sup>Department of Physics and Astronomy, Laurentian University, Sudbury, ON P3E 2C6, Canada
                                            <sup>43</sup>SNOLAB, Lively, ON P3Y 1N2, Canada
                                    <sup>44</sup> Università degli Studi dell'Aquila, L'Aquila 67100, Italy
                   <sup>45</sup>M. Smoluchowski Institute of Physics, Jagiellonian University, 30-348 Krakow, Poland
<sup>46</sup>Department of Structures for Engineering and Architecture, Università degli Studi "Federico II" di Napoli, Napoli 80126, Italy
                         <sup>47</sup> Physics Department, Università degli Studi di Milano, Milano 20133, Italy
                           <sup>48</sup> Physics Department, Sapienza Università di Roma, Roma 00185, Italy
    <sup>49</sup>Chemistry, Materials and Chemical Engineering Department "G. Natta", Politecnico di Milano, Milano 20133, Italy
                             <sup>50</sup>Saint Petersburg Nuclear Physics Institute, Gatchina 188350, Russia
                   <sup>51</sup>Physics Department, Università degli Studi "Federico II" di Napoli, Napoli 80126, Italy
    <sup>52</sup>Department of Physics, Engineering Physics and Astronomy, Queen's University, Kingston, ON K7L 3N6, Canada
                            <sup>53</sup>Physics Department, Princeton University, Princeton, NJ 08544, USA
                           <sup>54</sup>National Research Centre Kurchatov Institute, Moscow 123182, Russia
               <sup>55</sup>Radiation Physics Laboratory, Belgorod National Research University, Belgorod 308007, Russia
                          <sup>56</sup>Department of Physics, University of California, Davis, CA 95616, USA
                            <sup>57</sup>Physics Department, Lancaster University, Lancaster LA1 4YB, UK
                <sup>58</sup>APC, Université de Paris Cité, CNRS, Astroparticule et Cosmologie, Paris F-75013, France
           <sup>59</sup>Department of Physics, University of Liverpool, The Oliver Lodge Laboratory, Liverpool L69 7ZE, UK
                               <sup>60</sup>Budker Institute of Nuclear Physics, Novosibirsk 630090, Russia
                   <sup>61</sup>Museo Storico della Fisica e Centro Studi e Ricerche Enrico Fermi, Roma 00184, Italy
             <sup>62</sup>Department of Physics and Astronomy, The University of Manchester, Manchester M13 9PL, UK
                            <sup>63</sup>Institute for Particle Physics, ETH Zürich, Zürich 8093, Switzerland
                           <sup>64</sup> Williams College, Physics Department, Williamstown, MA 01267 USA
                  <sup>65</sup>Department of Physics and Astronomy, University of Hawai'i, Honolulu, HI 96822, USA
   <sup>66</sup>Department of Physics and Kavli Institute for Cosmological Physics, University of Chicago, Chicago, IL 60637, USA
                                  <sup>67</sup>INFN Laboratori Nazionali del Sud, Catania 95123, Italy
                     <sup>68</sup>Engineering and Architecture Faculty, Università di Enna Kore, Enna 94100, Italy
                   <sup>69</sup>Institute of High Energy Physics, Chinese Academy of Sciences, Beijing 100049, China
```

⁷⁰School of Physics and Astronomy, University of Edinburgh, Edinburgh EH9 3FD, UK ⁷¹Department of Physics, University of Houston, Houston, TX 77204, USA ⁷²Pharmacy Department, Università degli Studi "Federico II" di Napoli, Napoli 80131, Italy ⁷³Department of Physics and Astronomy, University of California, Riverside, CA 92507, USA
⁷⁴Joint Institute for Nuclear Research, Dubna 141980, Russia ⁷⁵National Research Nuclear University MEPhI, Moscow 115409, Russia ⁷⁶School of Physics and Astronomy, University of Birmingham, Edgbaston, B15 2TT, Birmingham, UK ⁷⁷Institute of Experimental Physics, University of Hamburg, Luruper Chaussee 149, 22761, Hamburg, Germany ⁷⁸Physics Department, Temple University, Philadelphia, PA 19122, USA ⁷⁹ University of Warwick, Department of Physics, Coventry CV47AL, UK ⁸⁰ Istituto Nazionale di Fisica Nucleare, Roma 00186, Italia ⁸¹ Amherst Center for Fundamental Interactions and Physics Department, University of Massachusetts, Amherst, MA 01003, USA ⁸² Chemical, Materials, and Industrial Production Engineering Department, Università degli Studi "Federico II" di Napoli, Napoli 80126, Italy ⁸³Department of Mechanical, Chemical, and Materials Engineering, Università degli Studi, Cagliari 09042, Italy ⁸⁴ University of Chinese Academy of Sciences, Beijing 100049, China ⁸⁵Physics and Astronomy Department, University of California, Los Angeles, CA 90095, USA ⁸⁶Department of Physics and Engineering, Fort Lewis College, Durango, CO 81301, USA ⁸⁷Institute of Applied Radiation Chemistry, Lodz University of Technology, 93-590 Lodz, Poland

Abstract

The dual-phase liquid argon time projection chamber is presently one of the leading technologies to search for dark matter particles with masses below 10 GeV/ c^2 . This was demonstrated by the DarkSide-50 experiment with approximately 50 kg of low-radioactivity liquid argon as target material. The next generation experiment DarkSide-20k, currently under construction, will use 1,000 times more argon and is expected to start operation in 2027. Based on the DarkSide-50 experience, here we assess the DarkSide-20k sensitivity to models predicting light dark matter particles, including Weakly Interacting Massive Particles (WIMPs) and sub-GeV/ c^2 particles interacting with electrons in argon atoms. With one year of data, a sensitivity improvement to dark matter interaction cross-sections by at least one order of magnitude with respect to DarkSide-50 is expected for all these models. A sensitivity to WIMP–nucleon interaction cross-sections below 1×10^{-42} cm² is achievable for WIMP masses above 800 MeV/ c^2 . With 10 years exposure, the neutrino fog can be reached for WIMP masses around 5 GeV/ c^2 .

INTRODUCTION

The presence of dark matter (DM) in the universe is supported by many observations based on gravitational effects [1–3] but its real nature remains unknown. Dark matter may consist of an undiscovered elementary particle [4]. A leading candidate is a Weakly Interacting Massive Particle (WIMP), with a mass ranging from 10 GeV/c^2 to few TeV/c^2 . This range is extensively searched for via elastic scattering off atomic nuclei later called nuclear recoils (NR). These searches often use underground Time Projection chambers (TPC) [5-9]. The lack of concrete evidence of direct DM detection so far motivates the search for lighter WIMPs, below 10 GeV/c^2 , and for light DM candidates interacting with shell electrons – later called electron recoils (ER) - which may subsequently produce sufficiently large ionization signals [10].

DarkSide-20k (DS-20k) is the next generation of liquid argon (LAr) dual-phase TPCs, presently in construction at INFN Laboratori Nazionali del Gran Sasso in Italy. It is expected to start taking data in 2027. It is primarily designed to perform a nearly instrumental background-free search for high mass (>10 GeV/c^2) WIMPs. DS-20k

aims for < 0.1 background events with an exposure of 200 ton-year. The detection mechanism relies on the combined observation of the scintillation light (S1) and ionization (S2) signals. DarkSide-50 (DS-50), a first generation LAr dual-phase TPC, already demonstrated the capability of the technology and obtained world best sensitivities to light DM particles using only the S2 signal, when the S1 signal is no longer observable [11, 12]. The analysis was based solely on the number of electrons in S2 (N_{e^-}) as discriminating variable. An update based on the capability to measure the liquid argon ionization yield for low energy electron and nuclear recoils down to $\sim 180 \text{ eVer and} \sim 500 \text{ eVnr}$ [13], respectively, was one of the key ingredients to obtain world best limits for WIMPs in the mass range [1.2, 3.6] GeV/c^2 [14]. A factor of 10 improvement with respect to the previously published limit of Ref. [11] was achieved. The analysis was also used to place limits on DM-nucleon interaction via the Migdal effect [15] and on sub-GeV/c² DM-electron scattering [16]. The stability of the electroluminescence yield has been measured to be better than 0.5% over almost three years [17]. Based on these successes of DS-50, this article presents the low-mass DM sensitivity prospects for the DS-20k detector. DS-20k will increase the lowradioactivity LAr volume by about a factor of 1,000 with respect to DS-50. It will also significantly improve the radio-purity of the components surrounding the active volume. A detector specifically designed for the investigation of light dark matter using LAr and assuming further isotopic depletion via cryogenic distillation has also been recently studied [18].

THE DS-20K DETECTOR

The DS-20k TPC is filled with a 49.7 ton active mass of argon extracted from underground CO₂ wells, hence called Underground Argon (UAr). The TPC is shaped as a prism with an octagonal base, with a vertical drift length of 348 cm and an octagonal inscribed circle diameter of 350 cm. The active volume is immersed in a uniform electric field generated by applying a voltage potential of 73.4 kV between the anode and the cathode made of transparent acrylic (PMMA) coated with a conductive material (CleviosTM). The corresponding maximum drift time for the ionization electrons is 3.7 ms. A set of 200 μ m wide stainless steel wires spaced by 3 mm located 3 mm below the liquid level is used to define a high field extraction region for drifting electrons. A multiplication region filled with gaseous argon, 7 mm thick between the liquid level and the anode, allows the S2 electroluminescence signal to develop.

To ensure the best possible collection of both scintillation and ionization-induced photons, the inner TPC walls are covered with reflectors. All the inner surfaces are coated with tetraphenyl butadiene to shift the native argon UV light to visible wavelength for which photodetection efficiency is maximal. Two planes of cryogenic Silicon Photo Multipliers (SiPMs) covering the top and the bottom faces of the TPC detect the light signals. The ~ 200 k SiPMs are gathered in 5×5 cm² arrays, called Photo Detector Modules (PDMs) [19]. PDMs include the front-end electronics [20] and are arranged in 2112 readout channels. The S2 yield is about 25 photo-electrons per ionization electron extracted in the gas pocket. If neutrons scatter in the TPC and produce a WIMP-like signal, they are likely to be captured in the 15 cm thick acrylic TPC walls or endcaps that enclose the SiPM planes, with the latter possibly further doped with Gadolinium. Neutrons captured in this way release γ -rays which are detected in the TPC and/or the 32 ton UAr veto surrounding it, which is read by 480 photo detector channels. The TPC and this UAr veto are housed in a stainless steel (SS) vessel. This SS vessel is immersed in a bath of 650 tons of atmospheric argon (AAr), acting as a shield and an outer veto detector for muons and associated products. The AAr is contained in a ProtoDUNE-like membrane cryostat [21]. DS-20k adopts a triggerless data acquisition system ensuring to save all SiPM signals with close to 100% efficiency for

single photo-electrons. Figure 1 shows a cross-section of DS-20k.

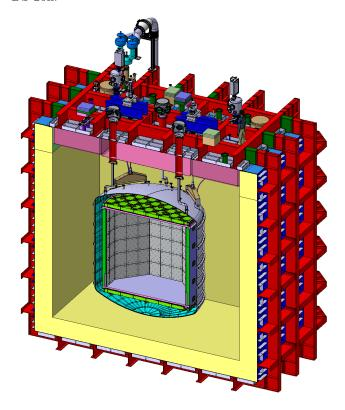


FIG. 1. Cross-section of the DS-20k detector showing at its center the TPC, with its acrylic walls in green and electrodes in pink. The stainless steel vessel surrounding it is shown in gray, immersed in the ProtoDUNE-like cryostat.

SELECTION

The analysis relies on the strategy successfully put in place for DS-50 [14] and adapted to DS-20k. WIMPs are expected to scatter only once in the LAr volume of the TPC. As each particle interaction is associated with a S2 pulse, events with a single S2 pulse are selected. Pulses are required to be isolated from any other S2 pulse preceding or following by more than 3.7 ms - which corresponds to the maximum electron drift time. It is assumed that two close S2 pulses can be distinguished if they are separated in time by more than 2 μ s (2 mm along the drift direction), as achieved in DS-50. Relaxing this assumption produces a negligible impact on the expected sensitivity. Anomalously low S2 could come from α -background. It is assumed that S2 signals can be identified without introducing significant inefficiencies, and that surface α -background that may produce low energy S2 can be efficiently suppressed, as in DS-50. Before any selection procedure, the total rate of ER-events from electron and γ -ray backgrounds from radioactive decays is estimated to be 80 Hz (0.0016 Hz/kg of UAr) in the

TPC, to be compared with 1.5 Hz in DS-50 (0.03 Hz/kg of UAr). The accidental coincidences within the 3.7 ms isolation window between the S2 pulses induced by this background and by the signal result in an effective livetime of 51%. Unlike the high mass WIMP search analysis, it is not possible to use the pulse shape discrimination of the S1 signal [9, 22] to remove the ER background. Instead, the selection aims at mitigating γ -rays and Xrays from radioactive isotopes of the detector components surrounding the UAr active volume (including PDMs). They are efficiently suppressed by a fiducialization based on the S2 pattern in the transverse direction of the TPC, removing an outer 30 cm thick octagonal shell. The position reconstruction resolution along this direction is estimated to be better than 3 cm. As the present analysis is based solely on S2, the drift time, computed as the time difference between S1 and S2, is not available and no fiducialization is performed along the electron drift direction. This procedure leads to a UAr fiducial mass of 34.2 tons, hence an exposure of 17.4 ton year for one year of data, taking into the account the effective livetime.

DETECTOR RESPONSE MODEL

The number of electrons in S2 is derived from the energy deposited by a single scatter event in the UAr using the ER and NR ionization yields measured by DS-50 [13]. The intrinsic fluctuations to ER signals are modelled with an empirical fudge factor implemented as a Fano factor measured by DS-50 [13]. Fluctuations from the ionization quenching effect in NR are not known and two models, assuming no fluctuation (NQ) or binomial fluctuations between detectable and undetectable quanta (QF), are considered [14]. Unless explicitly stated, QF is assumed in this article. A Geant4-based Monte Carlo package [23] is used for an accurate simulation of light production, propagation and detection for background and signal events. Additionally, effects due to SiPM and electronics noise are simulated on the basis of pre-production SiPM module performance, resulting in a 23% single electron response resolution. Electron losses during the drift due to attachment to impurities are taken into account assuming a 16 ms lifetime, as measured in DS-50 [23].

BACKGROUND MODEL

The β -decay background intrinsic to LAr is fully dominated by the radioactive isotopes ³⁹Ar and ⁸⁵Kr present in the active volume of UAr. Extracting the argon from underground (same source as DS-50) significantly reduces their contamination with respect to AAr [8]. Their activities are assumed to be 0.73 mBq/kg and 1.9×10^{-2} mBq/kg, respectively. The former has the same level as in DS-50 while the latter is reduced by

a factor 100 compared to the one of DS-50, thanks to a new multiple distillation column system that has been added at the UAr extraction plant. The argon and krypton spectral shapes are based on calculations of atomic exchange and screening effects, validated on measured 63 Ni and 241 Pu spectra with a 200 eV threshold [24, 25]. Below this value, a linearly increasing uncertainty on the corresponding corrections is assumed, reaching 25% at 0 eV [14]. Further systematics on the spectral shape originate from the uncertainty on the Q-value (1% for 39 Ar and 0.4% for 85 Kr).

External γ -ray and X-ray backgrounds come from materials used to build the whole inner detector system. Materials are carefully selected for low levels of radioactivity and their activities are measured in an extensive material screening campaign based on the combination of different radio assay techniques. As a summary, Table I lists the expected activity of each considered radio-contaminant of the inner detector materials that may lead to γ -ray and X-ray background. Each isotope is simulated uniformly in the component material and decaying particles are tracked over the DS-20k geometry. Thanks to the use of SiPMs instead of classical photomultipliers, the use of PMMA walls for the TPC and the minimization of the amount of passive material, the γ -ray background level is expected to be reduced with respect to DS-50 by a factor 2.5 per surface area orthogonal to the electron drift direction. This validates the extreme care taken to consider radio-pure materials in the design of the DS-20k inner detector.

Radio-	Activity (Bq)		
contaminant	TPC	PDMs	SS vessel
²³⁸ U up	16.1	38.8	21
²³⁸ U mid	11.5	18.4	8.8
²³⁸ U low	16.4	449	62
$^{232}{ m Th}$	4.2	17.8	33
^{235}U	0.7	1.8	1.0
$^{137}\mathrm{Cs}$	2.5	2.9	5.0
⁶⁰ Co	2.0	5.1	13
⁴⁰ K	102	269	49

TABLE I. Estimation of DS-20k material activities for each radio-contaminant, in Bq, for external $\gamma\text{-ray}$ and X-ray background sources. The activity measurements are reported for chain progenitors only. In the $^{238}\mathrm{U}$ decay chain, up covers from $^{238}\mathrm{U}$ to $^{222}\mathrm{Rn}$, mid from $^{222}\mathrm{Rn}$ to $^{210}\mathrm{Pb}$ and low from $^{210}\mathrm{Pb}$ to $^{206}\mathrm{Pb}$.

"Spurious" electrons (SE), whose origin might be ionization electrons trapped by impurities and released later, are a major component of the background at low number of electrons ($N_{e^-} < 4$). The ionization spectrum model is built by fitting DS-50 data in this N_{e^-} range, assuming the same spectrum in DS-20k, with a Poisson distribution convolved with a Gaussian accounting for the single electron response. The origin of the spurious electron signals is assumed to be completely explained by the impurity

mechanism in UAr, with the same level of impurities as in DS-50. The expected rate in DS-20k is extrapolated from the DS-50 rate as in Ref. [18]. This background will need to be thoroughly characterized once real DS-20k data is available. The systematic uncertainty on the spectral shape derived from the fit to DS-50 data is assigned to the DS-20k SE modelling.

Other backgrounds to the DM search coming from the interaction of neutrinos via coherent elastic scattering off nucleus (CE ν NS) [26], recently observed with argon [27] and xenon [28, 29] nuclei, have been considered. The study includes radiative corrections [30] and an accurate parametrization of the nuclear structure [31]. The main contribution impacting this analysis comes from neutrinos from solar ⁸B which deposit less than 10 keV in UAr. Elastic scattering (ν -ES) off argon electrons [32] have also been considered, surpassing CE ν NS for N_{e^-} >30. In both cases, neutrino fluxes are normalized according to Ref. [33]. Finally, the rate of NRs from radiogenic and cosmogenic neutrons is expected to be over four orders of magnitude lower than the ER one, and therefore not considered in this analysis.

SIGNAL MODELS

The signal models are derived assuming the standard isothermal WIMP halo model with an escape velocity of 544 km/s, a local standard of rest velocity of 238 km/s, and a local dark matter density of 0.3 GeV/c²/cm³ [33]. WIMPs are assumed to elastically scatter off nucleons. Atomic effects predicted by Migdal [34] could add an extra emission of electrons to a fraction of nuclear recoils, increasing the sensitivity to low mass WIMPs. As experimental efforts to confirm the existence of such effects in nuclear scattering are still underway [35–37], WIMP signals with and without them, modelled as in Ref. [15], are considered in this article.

Other dark matter candidates interacting with electrons and producing a S2 signal are possible. First, fermion or scalar boson light dark matter particles with a mass below 1 GeV/c^2 could interact with bound electrons via a vector mediator. The interaction and cross-section depend on the momentum-transfer q via a form factor $F_{\rm DM}$ and two benchmark models are considered: a heavy mediator with $F_{\rm DM}=1$ and a light mediator with $F_{\rm DM}$ $= (\alpha m_e/q)^2$ where α is the fine structure constant and m_e the mass of the electron. Other possibilities are the absorption of axion-like particles – coupled to electron via g_{Ae} , and vector-boson like dark photon – mixing with photon via the κ parameter – by argon shell electrons. Finally sterile neutrinos, mixing with an active neutrino state by an angle $|U_{e4}|^2$, could inelastically scatter off a bound electron. All these models are described in details in Ref. [16].

	Ια	1.00
	Source uncertainty	Affected
		components
е	5% on the exposure	All
Amplitude	15% on ³⁹ Ar activity	³⁹ Ar
plit	15% on ⁸⁵ Kr activity	$^{85}\mathrm{Kr}$
l El	20% on SE normalization	SE
Æ	10% on activity from PDMs	PDMs
	10% on activity from the vessel	Vessel
	10% on activity from the TPC	TPC
	10% on neutrinos normalization	Neutrinos
	atomic exchange and screening	39 Ar
	atomic exchange and screening	$^{85}\mathrm{Kr}$
ape	1% on the 39 Ar-decay Q -value	³⁹ Ar
Shape	0.4% on the 85 Kr-decay Q -value	$^{85}\mathrm{Kr}$
	SE modelling	SE
	ER ionization response	All backgrounds
		but $CE\nu NS$, SE
	NR ionization response	WIMP, $CE\nu NS$

TABLE II. List of systematic uncertainties, their sources, and impacted signal and background components included in the binned profile likelihood. Any considered spectrum is equally affected by the uncertainty on the dataset exposure, but differs on the ionization response on the basis of the recoil type. The pre-fit uncertainty values are adapted from DS-50 analysis [14].

RESULTS AND DISCUSSION

Using these signal and background models, DS-20k prospects for 90% C.L. exclusion limits are derived from a binned profile-likelihood fit implemented in the RooFit package [38]. The likelihood is built as the product of Poissonian terms, one for each of the considered bins. Systematic uncertainties that are believed to be reachable at the time of data taking are accounted for by introducing the nuisance parameters shown in Table II. They are classified as amplitude or shape systematics, the latter accounting for uncertainties on 39 Ar and 85 Kr β -decays [14] and on spurious electrons modelling, as well as for spectral distortions from the ionization response.

Figure 2 shows the pre-fit N_{e^-} distribution for the background model. The $^{39}{\rm Ar}$ component is dominating for $N_{e^-} \geq 4$. The SE contribution dominates in the $2 \leq N_{e^-} \leq 3$ range and is a factor ~ 18 below $^{39}{\rm Ar}$ at $N_{e^-} = 4$. The contribution from the PDMs is dominating the external γ -ray background. The neutrino background from CE ν NS and ν -ES is two to four orders of magnitude below the $^{39}{\rm Ar}$ background. A typical signal, corresponding to a 2 GeV/c² WIMP mass with a cross-section of 3×10^{-44} cm², is superimposed for illustration.

In the following, given the unknowns on the SE background before data taking, two different fit strategies are envisaged: the first one (conservative) is reproducing the DS-50 approach and uses the N_{e^-} range from 4 to 170, while the second one (ultimate) assumes a good understanding of the spurious electrons in DS-20k and uses the

total fit range from 2 to 170. Nuisance parameters affecting ³⁹Ar, PDMs, TPC and spurious electrons (only in the ultimate fit case for the latter) are strongly constrained by the fit, since they are related to the dominant backgrounds. For the same reason, a strong (anti)-correlation exists between these amplitude nuisance parameters and the one associated to the exposure. As ³⁹Ar is the dominant background, its spectral shape will need to be computed with higher precision in order to interpret any possible future excess in DS-20k as a signal.

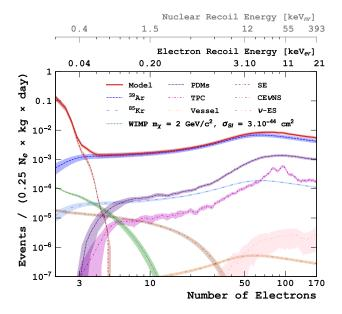


FIG. 2. Pre-fit DS-20k N_{e^-} spectra distribution. The corresponding ER and NR energy scales are indicated at the top. The pre-fit background model (red line) is shown with its uncertainties (shaded area). Contributions from all the components of the background are also shown. A typical signal model is superimposed for illustration (green dotted line), assuming a 2 GeV/c² WIMP mass with a cross-section of $3\times 10^{-44}~{\rm cm}^2$ and the QF scenario for the signal fluctuations.

The DS-20k expected median 90% C.L. upper limits on spin-independent WIMP-nucleon cross-section (σ_{SI}), computed with the CLs prescription [48] and for the two fit strategies, are shown in Figure 3 for one year of data. They are compared to the published 90% C.L. limits from DS-50 [14] and from other experiments [7, 39–45]. An improvement in sensitivity by up to a factor 40 over DS-50 is achieved using the conservative fit. This increases to a factor 170 at 1.2 GeV/c^2 WIMP mass with the ultimate fit, reaching a σ_{SI} of 1×10^{-43} cm². Overall, a sensitivity to σ_{SI} below 1×10^{-42} cm² is achieved for WIMP masses above 800 MeV/c², covering a large uncharted phase space with one year of data. The dominant systematic uncertainties come from the main background (³⁹Ar, SE) modelling and from the detector response (ER ionization yield). The sensitivity would be approximately 60% better if systematics were neglected. Results without quenching fluctuation on NR are shown in Supplementary Figures 1 and 2.

The sensitivity scales with the square root of the exposure. With 10 years exposure, the sensitivity will improve by a factor 3 compared to one year, whatever the WIMP mass: the neutrino fog in LAr with index n=2 [47] could be reached for WIMP masses around 5 GeV/c² (Supplementary Figure 3).

To assess the robustness of these expectations, variations of detector response model and background activities with respect to the nominal assumptions have been considered. The electron lifetime, single electron response and x-y resolutions and ³⁹Ar activity have been varied by a factor 2 with respect to the nominal assumptions. The main impact comes from the ³⁹Ar activity, assumed to be the same as DS-50, and from the single electron response resolution. If the latter is degraded by a factor 2 with respect to expectations, then the sensitivity would degrade at most by a factor 2 using the ultimate fit strategy, mainly affecting WIMP masses around 1 GeV/c^2 . A significant improvement in sensitivity is expected if the UAr extraction plant would further reduce the contamination of ³⁹Ar. For a factor 2 lower contamination, the sensitivity would improve up to a factor 1.8 (Supplementary Figure 4).

The sensitivities to other models described in Refs. [15] and [16] have been evaluated. They are shown in Figure 4 for one year of data, using both conservative and ultimate fit approaches. In both cases and for all models, significant improvements in sensitivity over DS-50 is found over the whole mass ranges, resulting in sensitivity to uncharted phase spaces.

CONCLUSIONS

The dual-phase liquid argon time projection chamber is presently one of the leading technologies to search for light galactic dark matter particles with masses below 10 GeV/c^2 , as demonstrated by the DS-50 experiment with 50 kg of underground liquid argon. Based on this success, a prospect analysis was carried out for the upcoming DS-20k experiment which will have a 1,000 times larger LAr volume target. Already with one year of data, a sensitivity improvement to DMmatter interaction cross-sections by at least one order of magnitude with respect to DS-50 is expected for a wide range of DM models: WIMP with or without the Migdal effect in the MeV/c^2 to GeV/c^2 mass range as well as Light Dark Matter, axion-like particles, sterile neutrinos and dark photons in the keV/c^2 or sub- keV/c^2 mass range. A sensitivity to WIMP-nucleon interaction cross-sections below 1×10^{-42} cm² is achievable for WIMP masses above 800 MeV/c^2 . With 10 years exposure, the neutrino fog in LAr with index n = 2can be reached for WIMP masses around 5 GeV/c^2 .

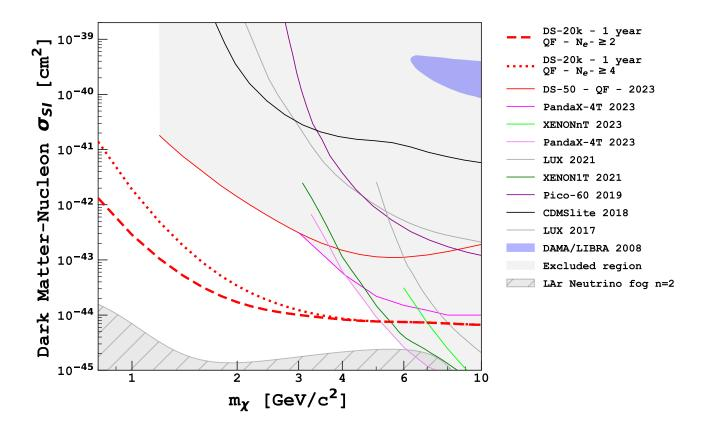


FIG. 3. Expected DS-20k 90% C.L. exclusion limits for spin-independent WIMP NR with quenching fluctuations (QF) are shown as bold red lines (dotted: fit from N_{e^-} =4, dashed: fit from N_{e^-} =2). One year of data is assumed. They are compared to the published 90% C.L. limits from DS-50 [14] and from other experiments [7, 39–45], with currently excluded parameter space shaded in light gray, as well as claimed discovery from Ref. [46]. The neutrino fog in LAr with index n=2 [47] is also shown. A local dark matter density of 0.3 GeV/ c^2 /cm³ is assumed.

Further improvements in the sensitivity of DS-20k could be achieved through dedicated measurements aimed at quantifying the fluctuations in quenching for nuclear recoils or identifying the processes underlying the generation of spurious electrons, thereby enabling their effective suppression.

Data availability The expected limits reported in Figs. 3-4 and Supplementary Figs. 1-3 can be found on Zenodo [49]. The other data that support the findings of this study are available from the corresponding authors upon request.

Acknowledgements This report is based upon work supported by the U. S. National Science Foundation (NSF) (Grants No. PHY-0919363, No. PHY-1004054, No. PHY-1004072, No. PHY-1242585, No. PHY-1314483, No. PHY-1314507, No. PHY-2310091, associated collaborative grants, No. PHY-1211308, No. PHY-1314501, No. PHY-1455351 and No. PHY-1606912, as well as Major Research Instrumentation

Grant No. MRI-1429544), the Italian Istituto Nazionale di Fisica Nucleare (Grants from Italian Ministero dell'Istruzione, Università, e Ricerca Progetto Premiale 2013 and Commissione Scientific Nazionale II), the Natural Sciences and Engineering Research Council of Canada, SNOLAB, and the Arthur B. McDonald Canadian Astroparticle Physics Research Institute.

This work received support from the French government under the France 2030 investment plan, as part of the Excellence Initiative of Aix-Marseille University – A*MIDEX (AMX-19-IET-008 - IPhU). We also acknowledge the financial support by LabEx UnivEarthS (ANR-10-LABX-0023 and ANR18-IDEX-0001), Chinese Academy of Sciences (113111KYSB20210030) and National Natural Science Foundation of China (12020101004).This work has been supported by the São Paulo Research Foundation (FAPESP) grant 2021/11489-7. I. Albuquerque and E.M. Santos are partially supported by the National Council for Scientific and Technological Development (CNPq). authors were also supported by the Spanish Ministry of Science and Innovation (MICINN) through the grant

PID2019-109374GB-I00, the "Atraccion de Talento" grant 2018-T2/TIC-10494, the Polish NCN (Grant No. UMO-2019/33/B/ST2/02884), the Polish Ministry of Science and Higher Education (MNiSW, grant number 6811/IA/SP/2018), the International Research Agenda Programme AstroCeNT (Grant No. MAB/2018/7funded by the Foundation for Polish Science from the European Regional Development Fund, the European Union's Horizon 2020 research and innovation program under grant agreement No 952480 (DarkWave), the Science and Technology Facilities Council, part of the United Kingdom Research and Innovation, and The Royal Society (United Kingdom), and IN2P3-COPIN consortium (Grant No. 20-152). We also wish to acknowledge the support from Pacific Northwest National Laboratory, which is operated by Battelle for the U.S. Department of Energy under Contract No. DE-AC05-76RL01830. This research was supported by the Fermi National Accelerator Laboratory (Fermilab), a U.S. Department of Energy, Office of Science, HEP User Facility. Fermilab is managed by Fermi Research Alliance, LLC (FRA), acting under Contract No. DE-AC02-07CH11359.

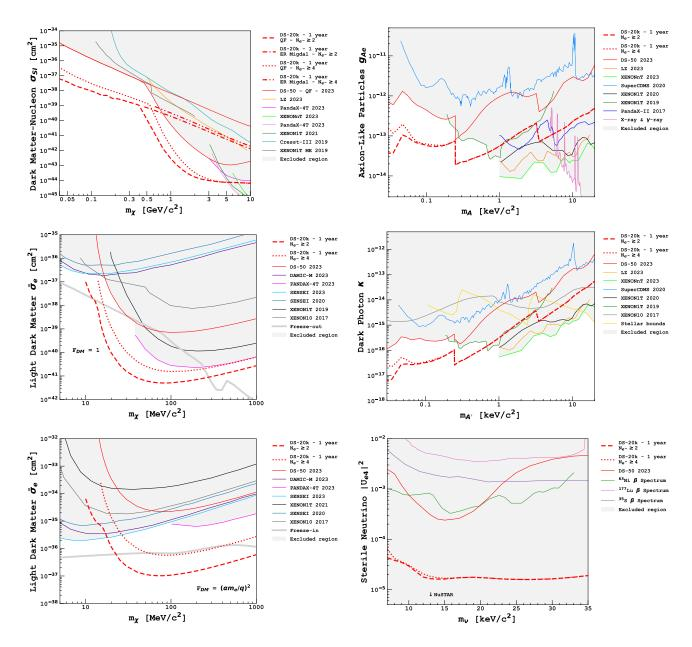


FIG. 4. Expected DS-20k upper limits at 90% C.L. for various signal models (bold red lines, dotted: fit from $N_{e^-}=4$, dashed: fit from $N_{e^-}=2$). The x-axis shows the mass of the candidate while the y-axis shows the model parameter. One year of data is assumed. These results are compared to the published 90% C.L. limits from DS-50 [15, 16], other experiments [7, 39–41, 50–67] and astrophysical constraints [68–71], with currently excluded parameter space shaded in light gray. Top left: spin-independent WIMP–nucleon cross-section when considering the Migdal effect and with quenching fluctuations (QF) for the NR signal. Center left and bottom left: light dark matter cross-section for an heavy and light mediator, respectively. Thick lines show cross-sections giving the relic DM abundance through freeze-in [72, 73] or freeze-out [74] production mechanisms. Top right: axion-electron coupling strength g_{Ae} . Center right: kinetic mixing parameter κ between the photon and dark photon. Bottom right: mixing angle $|U_{e4}|^2$ between sterile neutrino and an active neutrino state. For the latter, the authors of Ref. [16], who contributed to this work as well, identified an error in evaluating the limit, which is corrected here. The indirect detection limits set by the NuSTAR experiment [71], which looks for anomalous X-ray lines from radiative sterile neutrino DM decays, extends downwards to $|U_{e4}|^2 = 10^{-13}$ at 20 keV/c². A local dark matter density of 0.3 GeV/c²/cm³ is assumed.

- * ds-ed@lists.infn.it
- [1] V. C. Rubin, N. Thonnard, and W. K. Ford, Jr., Rotational properties of 21 SC galaxies with a large range of luminosities and radii, from NGC 4605 /R = 4kpc/ to UGC 2885 /R = 122 kpc/, Astrophys. J. 238, 471 (1980).
- [2] D. Clowe, M. Bradac, A. H. Gonzalez, M. Markevitch, S. W. Randall, C. Jones, and D. Zaritsky, A direct empirical proof of the existence of dark matter, Astrophys. J. Lett. 648, L109 (2006), arXiv:astro-ph/0608407.
- [3] N. Aghanim et al. (Planck), Planck 2018 results. VI. Cosmological parameters, Astron. Astrophys. 641, A6 (2020), [Erratum: Astron.Astrophys. 652, C4 (2021)], arXiv:1807.06209 [astro-ph.CO].
- [4] G. Bertone, D. Hooper, and J. Silk, Particle dark matter: Evidence, candidates and constraints, Phys. Rept. 405, 279 (2005), arXiv:hep-ph/0404175.
- [5] Y. Meng et al. (PandaX-4T), Dark Matter Search Results from the PandaX-4T Commissioning Run, Phys. Rev. Lett. 127, 261802 (2021), arXiv:2107.13438 [hep-ex].
- [6] J. Aalbers et al. (LZ), First Dark Matter Search Results from the LUX-ZEPLIN (LZ) Experiment, Phys. Rev. Lett. 131, 041002 (2023), arXiv:2207.03764 [hep-ex].
- [7] E. Aprile et al. (XENON), First Dark Matter Search with Nuclear Recoils from the XENONnT Experiment, Phys. Rev. Lett. 131, 041003 (2023), arXiv:2303.14729 [hep-ex].
- [8] P. Agnes et al. (DarkSide), DarkSide-50 532-day Dark Matter Search with Low-Radioactivity Argon, Phys. Rev. D 98, 102006 (2018), arXiv:1802.07198 [astro-ph.CO].
- [9] R. Ajaj et al. (DEAP), Search for dark matter with a 231day exposure of liquid argon using DEAP-3600 at SNO-LAB, Phys. Rev. D 100, 022004 (2019), arXiv:1902.04048 [astro-ph.CO].
- [10] R. Essig, J. Mardon, and T. Volansky, Direct Detection of Sub-GeV Dark Matter, Phys. Rev. D 85, 076007 (2012), arXiv:1108.5383 [hep-ph].
- [11] P. Agnes et al. (DarkSide), Low-Mass Dark Matter Search with the DarkSide-50 Experiment, Phys. Rev. Lett. 121, 081307 (2018), arXiv:1802.06994 [astro-ph.HE].
- [12] P. Agnes et al. (DarkSide), Constraints on Sub-GeV Dark-Matter-Electron Scattering from the DarkSide-50 Experiment, Phys. Rev. Lett. 121, 111303 (2018), arXiv:1802.06998 [astro-ph.CO].
- [13] P. Agnes et al. (DarkSide), Calibration of the liquid argon ionization response to low energy electronic and nuclear recoils with DarkSide-50, Phys. Rev. D 104, 082005 (2021), arXiv:2107.08087 [physics.ins-det].
- [14] P. Agnes et al. (DarkSide-50), Search for low-mass dark matter WIMPs with 12 ton-day exposure of DarkSide-50, Phys. Rev. D 107, 063001 (2023), arXiv:2207.11966 [hep-ex].
- [15] P. Agnes et al. (DarkSide), Search for Dark-Matter-Nucleon Interactions via Migdal Effect with DarkSide-50, Phys. Rev. Lett. 130, 101001 (2023), arXiv:2207.11967 [hep-ex].
- [16] P. Agnes et al. (DarkSide), Search for Dark Matter Particle Interactions with Electron Final States with DarkSide-50, Phys. Rev. Lett. 130, 101002 (2023), arXiv:2207.11968 [hep-ex].
- [17] P. Agnes et al. (DarkSide-50), Long-term temporal stability of the DarkSide-50 dark matter detector, JINST 19

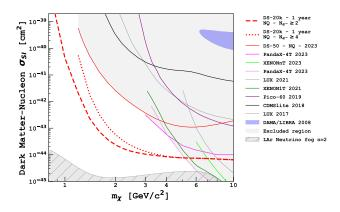
- (05), P05057, arXiv:2311.18647 [hep-ex].
- [18] P. Agnes et al. (Global Argon Dark Matter Collaboration), Sensitivity projections for a dual-phase argon TPC optimized for light dark matter searches through the ionization channel, Phys. Rev. D 107, 112006 (2023), arXiv:2209.01177 [physics.ins-det].
- [19] M. D'Incecco, C. Galbiati, G. K. Giovanetti, G. Korga, X. Li, A. Mandarano, A. Razeto, D. Sablone, and C. Savarese, Development of a Novel Single-Channel, 24 cm², SiPM-Based, Cryogenic Photodetector, IEEE Trans. Nucl. Sci. 65, 591 (2017), arXiv:1706.04220 [physics.ins-det].
- [20] M. D'Incecco, C. Galbiati, G. K. Giovanetti, G. Korga, X. Li, A. Mandarano, A. Razeto, D. Sablone, and C. Savarese, Development of a Very Low-Noise Cryogenic Preamplifier for Large-Area SiPM Devices, IEEE Trans. Nucl. Sci. 65, 1005 (2018), arXiv:1706.04213 [physics.insdet].
- [21] B. Abi et al. (DUNE), Deep Underground Neutrino Experiment (DUNE), Far Detector Technical Design Report, Volume I Introduction to DUNE, JINST 15 (08), T08008, arXiv:2002.02967 [physics.ins-det].
- [22] P. A. Amaudruz et al. (DEAP-3600), First results from the DEAP-3600 dark matter search with argon at SNOLAB, Phys. Rev. Lett. 121, 071801 (2018), arXiv:1707.08042 [astro-ph.CO].
- [23] P. Agnes et al. (DarkSide), Simulation of argon response and light detection in the DarkSide-50 dual phase TPC, JINST 12 (2017), P10015, arXiv:1707.05630 [physics.insdet].
- [24] S. J. Haselschwardt, J. Kostensalo, X. Mougeot, and J. Suhonen, Improved calculations of beta decay backgrounds to new physics in liquid xenon detectors, Phys. Rev. C 102, 065501 (2020), arXiv:2007.13686 [hep-ex].
- [25] X. Mouge ot and C. Bisch, Consistent calculation of the screening and exchange effects in allowed β^- transitions, Phys. Rev. A **90**, 012501 (2014).
- [26] M. Cadeddu, F. Dordei, and C. Giunti, A view of coherent elastic neutrino-nucleus scattering, EPL 143, 34001 (2023), arXiv:2307.08842 [hep-ph].
- [27] D. Akimov et al. (COHERENT), First Measurement of Coherent Elastic Neutrino-Nucleus Scattering on Argon, Phys. Rev. Lett. 126, 012002 (2021), arXiv:2003.10630 [nucl-ex].
- [28] E. Aprile et al. (XENON), First Indication of Solar ⁸B Neutrinos via Coherent Elastic Neutrino-Nucleus Scattering with XENONnT, Phys. Rev. Lett. 133, 191002 (2024), arXiv:2408.02877 [nucl-ex].
- [29] Z. Bo et al. (PandaX), First Indication of Solar ⁸B Neutrinos through Coherent Elastic Neutrino-Nucleus Scattering in PandaX-4T, Phys. Rev. Lett. 133, 191001 (2024), arXiv:2407.10892 [hep-ex].
- [30] M. Atzori Corona, M. Cadeddu, N. Cargioli, F. Dordei, and C. Giunti, Momentum dependent flavor radiative corrections to the coherent elastic neutrino-nucleus scattering for the neutrino charge-radius determination, JHEP 05, 271, arXiv:2402.16709 [hep-ph].
- [31] M. Cadeddu, F. Dordei, C. Giunti, Y. F. Li, E. Picciau, and Y. Y. Zhang, Physics results from the first COHERENT observation of coherent elastic neutrino-nucleus scattering in argon and their combination with cesium-iodide data, Phys. Rev. D 102, 015030 (2020), arXiv:2005.01645 [hep-ph].

- [32] M. Atzori Corona, M. Cadeddu, N. Cargioli, F. Dordei, C. Giunti, Y. F. Li, C. A. Ternes, and Y. Y. Zhang, Impact of the Dresden-II and COHERENT neutrino scattering data on neutrino electromagnetic properties and electroweak physics, JHEP 09, 164, arXiv:2205.09484 [hep-ph].
- [33] D. Baxter et al., Recommended conventions for reporting results from direct dark matter searches, Eur. Phys. J. C 81, 907 (2021), arXiv:2105.00599 [hep-ex].
- [34] A. Migdal, Ionization of atoms accompanying α and β decay, J. Phys. USSR 4, 449 (1941).
- [35] H. M. Araújo et al., The MIGDAL experiment: Measuring a rare atomic process to aid the search for dark matter, Astropart. Phys. 151, 102853 (2023), arXiv:2207.08284 [hep-ex].
- [36] J. Xu et al., Search for the Migdal effect in liquid xenon with keV-level nuclear recoils, Phys. Rev. D 109, L051101 (2024), arXiv:2307.12952 [hep-ex].
- [37] N. F. Bell, J. B. Dent, R. F. Lang, J. L. Newstead, and A. C. Ritter, Observing the Migdal effect from nuclear recoils of neutral particles with liquid xenon and argon detectors, Phys. Rev. D 105, 096015 (2022), arXiv:2112.08514 [hep-ph].
- [38] K. Cranmer, G. Lewis, L. Moneta, A. Shibata, and W. Verkerke (ROOT), HistFactory: A tool for creating statistical models for use with RooFit and RooStats, Tech. Rep. (New York U., New York, 2012).
- [39] W. Ma et al. (PandaX), Search for Solar B8 Neutrinos in the PandaX-4T Experiment Using Neutrino-Nucleus Coherent Scattering, Phys. Rev. Lett. 130, 021802 (2023), arXiv:2207.04883 [hep-ex].
- [40] S. Li et al. (PandaX), Search for Light Dark Matter with Ionization Signals in the PandaX-4T Experiment, Phys. Rev. Lett. 130, 261001 (2023), arXiv:2212.10067 [hep-ex].
- [41] E. Aprile et al. (XENON), Search for Coherent Elastic Scattering of Solar ⁸B Neutrinos in the XENON1T Dark Matter Experiment, Phys. Rev. Lett. 126, 091301 (2021), arXiv:2012.02846 [hep-ex].
- [42] D. S. Akerib et al. (LUX), Improving sensitivity to low-mass dark matter in LUX using a novel electrode background mitigation technique, Phys. Rev. D 104, 012011 (2021), arXiv:2011.09602 [hep-ex].
- [43] D. S. Akerib et al. (LUX), Results from a search for dark matter in the complete LUX exposure, Phys. Rev. Lett. 118, 021303 (2017), arXiv:1608.07648 [astro-ph.CO].
- [44] R. Agnese et al. (SuperCDMS), Low-mass dark matter search with CDMSlite, Phys. Rev. D 97, 022002 (2018), arXiv:1707.01632 [astro-ph.CO].
- [45] C. Amole *et al.* (PICO), Dark Matter Search Results from the Complete Exposure of the PICO-60 C_3F_8 Bubble Chamber, Phys. Rev. D **100**, 022001 (2019), arXiv:1902.04031 [astro-ph.CO].
- [46] R. Bernabei et al., Final model independent result of DAMA/LIBRA-phase1, Eur. Phys. J. C 73, 2648 (2013), arXiv:1308.5109 [astro-ph.GA].
- [47] C. A. J. O'Hare, New Definition of the Neutrino Floor for Direct Dark Matter Searches, Phys. Rev. Lett. 127, 251802 (2021), arXiv:2109.03116 [hep-ph].
- [48] A. L. Read, Presentation of search results: The CL(s) technique, J. Phys. G 28, 2693 (2002).
- [49] https://zenodo.org/records/13911875.
- [50] E. Aprile et al. (XENON), Search for Light Dark Matter Interactions Enhanced by the Migdal Effect or Bremsstrahlung in XENON1T, Phys. Rev. Lett. 123,

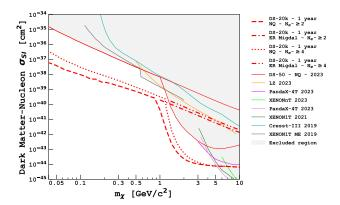
- 241803 (2019), arXiv:1907.12771 [hep-ex].
- [51] A. H. Abdelhameed et al. (CRESST), First results from the CRESST-III low-mass dark matter program, Phys. Rev. D 100, 102002 (2019), arXiv:1904.00498 [astro-ph.CO].
- [52] L. Barak et al. (SENSEI), SENSEI: Direct-Detection Results on sub-GeV Dark Matter from a New Skipper-CCD, Phys. Rev. Lett. 125, 171802 (2020), arXiv:2004.11378 [astro-ph.CO].
- [53] C. Cheng et al. (PandaX-II), Search for Light Dark Matter-Electron Scatterings in the PandaX-II Experiment, Phys. Rev. Lett. 126, 211803 (2021), arXiv:2101.07479 [hep-ex].
- [54] R. Essig, T. Volansky, and T.-T. Yu, New Constraints and Prospects for sub-GeV Dark Matter Scattering off Electrons in Xenon, Phys. Rev. D 96, 043017 (2017), arXiv:1703.00910 [hep-ph].
- [55] E. Aprile et al. (XENON), Light Dark Matter Search with Ionization Signals in XENON1T, Phys. Rev. Lett. 123, 251801 (2019), arXiv:1907.11485 [hep-ex].
- [56] E. Aprile et al. (XENON), Emission of single and few electrons in XENON1T and limits on light dark matter, Phys. Rev. D 106, 022001 (2022), arXiv:2112.12116 [hepex].
- [57] J. Aalbers et al. (LZ), Search for new physics in low-energy electron recoils from the first LZ exposure, Phys. Rev. D 108, 072006 (2023), arXiv:2307.15753 [hep-ex].
- [58] I. Arnquist et al. (DAMIC-M), First Constraints from DAMIC-M on Sub-GeV Dark-Matter Particles Interacting with Electrons, Phys. Rev. Lett. 130, 171003 (2023), arXiv:2302.02372 [hep-ex].
- [59] P. Adari et al. (SENSEI), SENSEI: First Direct-Detection Results on sub-GeV Dark Matter from SEN-SEI at SNOLAB, arXiv:2312.13342 [astro-ph.CO] (2023).
- [60] E. Holzschuh, W. Kundig, L. Palermo, H. Stussi, and P. Wenk, Search for heavy neutrinos in the beta spectrum of Ni-63, Phys. Lett. B 451, 247 (1999).
- [61] J. L. Mortara, I. Ahmad, K. P. Coulter, S. J. Freedman, B. K. Fujikawa, J. P. Greene, J. P. Schiffer, W. H. Trzaska, and A. R. Zeuli, Evidence against a 17-keV neutrino from S-35 beta decay, Phys. Rev. Lett. 70, 394 (1993).
- [62] S. Schonert, L. Oberauer, C. Hagner, F. Feilitzsch, K. Schreckenbach, Y. Declais, and U. Mayerhofer, Experimental limits for heavy neutrino admixture deduced from Lu-177 beta decay and constraints on the life time of a radiative neutrino decay mode, Nucl. Phys. B Proc. Suppl. 48, 201 (1996).
- [63] C. Fu et al. (PandaX), Limits on Axion Couplings from the First 80 Days of Data of the PandaX-II Experiment, Phys. Rev. Lett. 119, 181806 (2017), arXiv:1707.07921 [hep-ex].
- [64] T. Aralis et al. (SuperCDMS), Constraints on dark photons and axionlike particles from the Super-CDMS Soudan experiment, Phys. Rev. D 101, 052008 (2020), [Erratum: Phys.Rev.D 103, 039901 (2021)], arXiv:1911.11905 [hep-ex].
- [65] H. An, M. Pospelov, J. Pradler, and A. Ritz, Direct Detection Constraints on Dark Photon Dark Matter, Phys. Lett. B 747, 331 (2015), arXiv:1412.8378 [hep-ph].
- [66] E. Aprile et al. (XENON), Excess electronic recoil events in XENON1T, Phys. Rev. D 102, 072004 (2020), arXiv:2006.09721 [hep-ex].
- [67] E. Aprile *et al.* (XENON), Search for New Physics in Electronic Recoil Data from XENONnT, Phys. Rev. Lett.

- 129, 161805 (2022), arXiv:2207.11330 [hep-ex].
- [68] N. Viaux, M. Catelan, P. B. Stetson, G. Raffelt, J. Redondo, A. A. R. Valcarce, and A. Weiss, Neutrino and axion bounds from the globular cluster M5 (NGC 5904), Phys. Rev. Lett. 111, 231301 (2013), arXiv:1311.1669 [astro-ph.SR].
- [69] R. Z. Ferreira, M. C. D. Marsh, and E. Müller, Do Direct Detection Experiments Constrain Axionlike Particles Coupled to Electrons?, Phys. Rev. Lett. 128, 221302 (2022), arXiv:2202.08858 [hep-ph].
- [70] H. An, M. Pospelov, and J. Pradler, New stellar constraints on dark photons, Phys. Lett. B 725, 190 (2013), arXiv:1302.3884 [hep-ph].
- [71] B. M. Roach, K. C. Y. Ng, K. Perez, J. F. Beacom, S. Horiuchi, R. Krivonos, and D. R. Wik, NuSTAR Tests of Sterile-Neutrino Dark Matter: New Galactic Bulge Observations and Combined Impact, Phys. Rev. D 101, 103011 (2020), arXiv:1908.09037 [astro-ph.HE].
- [72] P. N. Bhattiprolu, R. McGehee, and A. Pierce, Dark sink enhances the direct detection of freeze-in dark matter, Phys. Rev. D 110, L031702 (2024), arXiv:2312.14152 [hep-ph].
- [73] K. K. Boddy, K. Freese, G. Montefalcone, and B. Shams Es Haghi, Minimal Dark Matter Freeze-in with Low Reheating Temperatures and Implications for Direct Detection, arXiv:2405.06226 [hep-ph] (2024).
- [74] R. Essig, M. Fernandez-Serra, J. Mardon, A. Soto, T. Volansky, and T.-T. Yu, Direct Detection of sub-GeV Dark Matter with Semiconductor Targets, JHEP 05, 046, arXiv:1509.01598 [hep-ph].

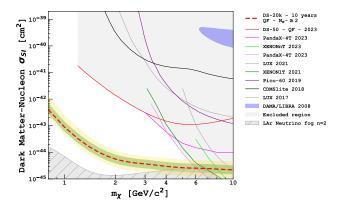
Supplementary material



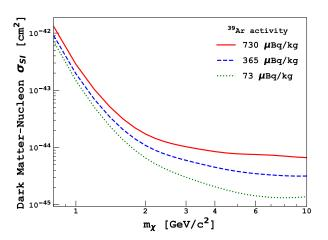
Supplementary FIG. 1. Expected DS-20k 90% C.L. exclusion limits for spin-independent WIMP NR without quenching fluctuations (NQ) are shown as bold red lines (dotted: fit from N_{e^-} =4, dashed: fit from N_{e^-} =2). One year of data is assumed. They are compared to the published 90% C.L. limits from DS-50 [14] and from other experiments [7, 39–45], with currently excluded parameter space shaded in light gray, as well as claimed discovery from Ref.[46]. The neutrino fog in LAr with index n=2 [47] is also shown. A local dark matter density of 0.3 GeV/c²/cm³ is assumed.



Supplementary FIG. 2. Expected DS-20k upper limits at 90% C.L. for spin-independent WIMP–nucleon cross-section when considering the Migdal effect and without quenching fluctuations (NQ) for the NR signal (bold red lines, dotted: fit from $N_{e^-}{=}4$, dashed: fit from $N_{e^-}{=}2$). One year of data is assumed. These results are compared to the published 90% C.L. limits from DS-50 [15] and other experiments [7, 39–41, 50, 51, 57], with currently excluded parameter space shaded in light gray. A local dark matter density of $0.3~{\rm GeV/c^2/cm^3}$ is assumed.



Supplementary FIG. 3. Expected DS-20k 90% C.L. exclusion limits for spin-independent WIMP NR with quenching fluctuations (QF) are shown as bold dashed red line (fit from N_{e^-} =2), with the ± 1 - σ (green shaded area) and ± 2 - σ (yellow shaded area) bands. Ten years of data are assumed. They are compared to the published 90% C.L. limits from DS-50 [14] and from other experiments [7, 39–45], with currently excluded parameter space shaded in light gray, as well as claimed discovery from Ref. [46]. The neutrino fog in LAr with index n=2 [47] is also shown. A local dark matter density of 0.3 GeV/ c^2 /cm³ is assumed.



Supplementary FIG. 4. Expected DS-20k 90% C.L. exclusion limits for spin-independent WIMP NR with quenching fluctuations (QF) (fit from N_{e^-} =2), for three levels of ³⁹Ar activity: 730 μ Bq/kg (nominal, full red line), 365 μ Bq/kg (dashed blue line) and 73 μ Bq/kg (dotted green line). One year of data and a local dark matter density of 0.3 GeV/c²/cm³ are assumed.