Superheating in coated niobium

T. Junginger,^{1, 2, *} W. Wasserman,³ and R. E. Laxdal²

¹Helmholtz-Zentrum Berlin fuer Materialien und Energie (HZB), Germany

² TRIUMF Canada's National Laboratory for Particle and Nuclear Physics, Vancouver

 $^{3}U.$ of British Columbia, Vancouver, Canada

(Dated: September 20, 2017)

Using muon spin rotation it is shown that the field of first flux penetration $H_{\rm entry}$ in Nb is enhanced by about 30% if coated with an overlayer of Nb₃Sn or MgB₂. This is consistent with an increase from the lower critical magnetic field H_{c1} up to the superheating field $H_{\rm sh}$ of the Nb substrate. In the experiments presented here coatings of Nb₃Sn and MgB₂ with a thickness between 50 and 2000 nm have been tested. $H_{\rm entry}$ does not depend on material or thickness. This suggests that the energy barrier at the boundary between the two materials prevents flux entry up to $H_{\rm sh}$ of the substrate. A mechanism consistent with these findings is that the proximity effect recovers the stability of the energy barrier for flux penetration, which is suppressed by defects for uncoated samples. Additionally, a low temperature baked Nb sample has been tested. Here a 6% increase of $H_{\rm entry}$ was found, also pushing $H_{\rm entry}$ beyond H_{c1} .

I. INTRODUCTION

The use of multilayers of superconductors with a larger critical temperature $T_{\rm c}$ on top of Nb to increase the accelerating gradient $E_{\rm acc}$ of superconducting radiofrequency (SRF) cavites has first been proposed by Gurevich [1]. He suggested a structure with interlaying insulating layers to prevent flux penetration in the Nb substrate. In [2] this structure has been studied within London theory and it was concluded that also a layered structure without insulators can potentially yield a larger field of first flux penetration H_{entry} compared to an uncoated substrate. Highest $E_{\rm acc}$ with Nb cavities is achieved by low temperature baking at 120 °C in vacuum for 48 h following wet acid chemistry. Low energy muon spin rotation measurements have shown that there is a change in the Meissner screening of low temperature baked Nb, i.e. a depth dependent mean free path [3]. The material can therefore be considered as an effective multilayer system.

Kubo proposed two mechanisms that link the change in Meissner screening to the enhanced H_{entry} [4]. (1) A counter current flow at the boundary between the two superconductors suppresses the surface current and therefore enhances the theoretical field limit. This yields a maximum H_{entry} above the individual superheating field of the substrate and the coating. (2) There is a second energy barrier at the boundary between the two superconductors. It has to be noted that (1) requires that both materials can be operated in a superheated state. This is rather unlikely, due to vortex penetration at defects. In fact, experimental results suggest that technical superconductors can generally not be superheated. An exception is 120 °C baked Nb as used for SRF cavities. However also for this case the maximum field values are below the prediction of the effective two layer model. Kubo suggested that this system should be described by

an infinite number of thin superconductors continuously piled up on a substrate. Therefore, the theoretical field limit for this structure, especially with defects and surface roughness, is hard to estimate [5].

Checchin in [6] introduced a sigmoidal function for the Ginzburg Landau parameter κ , representing the depth dependent mean free path. He solves the normalized one-dimensional Ginzburg-Landau equations to estimate the forces acting on a vortex, and then looks at the Bean-Livingston barrier [7] created by the forces from the Meissner current and an image vortex introduced to fulfill the boundary condition at the superconductor-vacuum (SV) interface. He finds that the energy barrier is enhanced for a sigmoidal compared to a constant κ . This enhancement depends on the distance over which κ changes and the thickness of the outer layer. If the latter becomes large compared to the former, the model reduces to an effective bi-layer system with two distinct energy boundaries.

II. EXPERIMENT

All theoretical considerations for H_{entry} reviewed above are not restricted to the RF case. In fact, there are several non-intrinsic field limitations of SRF cavities, i.e. field emission, multipacting and premature quench, which in general prevent reaching the intrinsic H_{entry} . It is therefore beneficial to use a DC method to measure H_{entry} . For this purpose we have established a muon spin rotation (μ SR) experiment [8]. Spin polarized muons with an average stopping distance of 130 μ m are implanted one at a time into the sample. When the muon decays (half life=2.197 μ s) it emits a fast decay positron, preferentially along the direction of its spin. By detecting the location of emitted positrons as a function of time with two detectors the spin precession of the muons and therefore magnetic field properties can be

^{*} Tobias.Junginger@helmholtz-berlin.de

inferred through an asymmetry signal

$$Asy(t) = \frac{N_{\rm l}(t) - \alpha N_{\rm r}(t)}{N_{\rm l}(t) + \alpha N_{\rm r}(t)},\tag{1}$$

where $N_{\rm l}(t)$ and $N_{\rm r}(t)$ are the number of counts in the left and right detector. The parameter α is added to account for detector efficiencies and to remove any bias between the up and down detectors caused by uneven solid angles. In the case where the detector efficiencies are identical, α assumes a value of 1. Samples are placed in a cryostat surrounded by by field-inducing coils. For field penetration measurements, samples are cooled in zero field to below $T_{\rm c}$ in a horizontal gas flow cryostat, which allows to reach a base temperature of about $2.5\,\mathrm{K}$ and then a static magnetic field is applied perpendicular to the initial spin polarization to probe if field has penetrated the sample. Specifically, the asymmetry signal gives information on the volume fraction of the host material sampled by the muon that does not contain magnetic field. This signal can be used to characterize the superconducting state, particularly the transition from Meissner to mixed state. The total asymmetry function is a sum of two terms. The first one is the dynamic Kubo-Tuyabe function [9] with initial asymmetry a_0 . The second term is a damped oscillating function caused by the penetrated external field:

$$Asy(t) = a_0 \cdot P_{ZF}^{\text{dyn.}}(t) +$$

$$a_1 \cdot \exp\left(-\frac{1}{2}\Delta^2 t^2\right) \cdot \cos\left(\omega t + \frac{\pi\phi}{180}\right)$$
(2)

with

$$\omega = 2\pi \gamma_{\mu} H_{\text{int}},\tag{3}$$

where $\gamma_{\mu} = 13.55 \text{KHz/G}$ is the gyromagnetic ratio of the muon and ϕ the phase. The value of a_0 compared to its initial low field value is a measure of the volume fraction being in the field free Meissner state.

III. SAMPLE PREPARATION

All samples were made from fine grain niobium from Tokyo Denkai with a residual resistance ratio (RRR) above 300. In [8] a detailed study of geometry and pinning has been carried out. Depending on sample and field geometry, H_{entry} measurements can potentially give an artificially larger value due to flux pinning. Careful precautions have been taken to avoid this for the measurements presented here. Ellipsoidal samples with the magnetic field applied along the major axis with the muons implanted at the equator are rather insensitive to pinning and ideally suited for H_{entry} measurements. This configuration is used for one Nb₃Sn and one Nb sample. For the MgB₂ measurements coin samples have been used to simplify the coating procedure. Here the field is applied in the radial direction. In [8] it has been shown that this geometry is only slightly more sensitive to pinning than the ellipsoidal geometry. For comparison Nb and Nb₃Sn samples of a coin shape have also been produced for this study.

These coin samples have a thickness of 3 mm and are 20 mm in diameter. They were cut by water jet from sheets. The prolate ellipsoids were machined to the dimensions of a semi-major axis of 22.9 mm and a semi-minor circular cross-section of 6.3 mm radius. After machining the samples were treated by buffered chemical polishing (BCP) to remove 100 μ m of outer material. Afterwards all samples, except the ones which were used for Nb₃Sn coating, have received a 1400 °C annealing at TRIUMF. This treatment is effective in releasing virtually all pinning [8]. After the heat treatment the samples received an additional BCP to remove another 30 μ m of material. The Nb ellipsoid received also a 120 °C baking in vacuum at TRIUMF after initial testing.

The Nb₃Sn coatings were produced by vapor diffusion at Cornell University. This process includes heating up to 1100 °C which also strongly releases pinning. Furthermore, in [8] Nb₃Sn has been studied in different geometries and it was concluded that pinning is rather weak for this sample. The MgB₂ coatings were carried out at Temple University using the Hybrid Physical-Chemical Vapor Deposition (HPCVD) technique. For details about the coating procedures refer to [10] and [11].

Since all Nb substrates have received a high temperature annealing and pinning is mainly a bulk effect the measurements presented here have no ambiguity concerning H_{entry} vs pinning.

IV. EXPERIMENTAL RESULTS

Figure 1 shows the normalized fit parameter \tilde{a}_0 as a function of the applied field, corrected for geometrical field enhancement, H_0 , where $H_0/H_a=0.91$ and 0.87 for the coin and the ellipsoid respectively [12]. For the coin, the geometry is approximated by a long strip with rectangular cross section. Comparing the results of the annealed Nb coin to the bullet shows that this approximation is valid. Furthermore, the field has been scaled to 0 K assuming the empirical relation

$$H_0(T) = H_0(0\mathrm{K}) \left(1 - \left(\frac{T}{T_c}\right)^2\right),\tag{4}$$

assuming $T_c=9.25$ K for Nb [13].

The lower estimate for H_{entry} is the largest measured H_0 for which $\tilde{a}_0 > 0.95$ or $a_1=0$ holds. The higher estimate is the smallest H_0 for which $\tilde{a}_0 < 0.05$ holds. This criteria has been chosen since there have been fluctuations in \tilde{a} on the order of 10% for some data sets like the Nb₃Sn bullet. This is most likely related to the position and polarization of the incoming muon beam. The uncertainty in H_{entry} is the difference in H_0 for these two data

Sample	$\mu_0 H_{\text{entry}}(0\text{K})$
Nb 1400 $^{\circ}$ C (bullet)	178(7)/-
Nb 1400 $^{\circ}C+120 ^{\circ}C$ (bullet)	188(4)/-
Nb $1400 ^{\circ}\mathrm{C}$ (coin)	177(7)/-
Nb_3Sn bullet	233(11)/238(43)
Nb_3Sn coin	210(18)/210(43)
$MgB_2 50nm$	216(11)/-
MgB_2 150nm	233(9)/-
MgB_2 300nm	223(9)/216(42)

TABLE I. $H_{\text{entry}}(0\text{K})$ for all samples used in this study. The first value is from a measurement at about 2.5 K and corrected to 0 K using Eq. 4. The second one is from a fit to Eq. 4 with common T_{c} . For details see text.

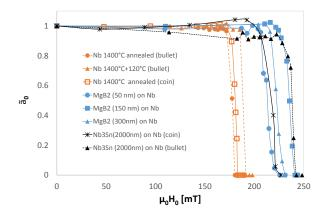


FIG. 1. Normalized fit parameter \tilde{a}_0 as a function of H_0 .

points plus an additional 1% to account for additional error sources mainly from potential misalignment.

Figure 2 shows H_{entry} as a function of temperature for the two Nb₃Sn and the 300 nm MgB₂ sample. The data has been fitted to Eq. 4. Here T_c was used as a common fit parameter for all three samples. Its value 9.45(0.02) K is slightly above the literature value from Finnemore 9.25 K [13] but inconsistent with the much larger critical temperatures of MgB₂ and Nb₃Sn. $H_{entry}(0)$ was fitted individually for each sample.

For all coated samples, a value significantly above $H_{\rm c1|Nb}$ is found, close to the superheating field of Nb $H_{\rm sh} \approx 240 \,\mathrm{mT}$ [14], see Tab. I. Baking at 120 °C pushes $H_{\rm entry}$ from 178(7) mT to 188(4) mT. This can also be correlated to an energy barrier built up at the interface between the dirty layer and the clean bulk as predicted in [6]. Note that 120 °C baking reduces the mean free path at the surface and therefore also $H_{\rm c1}$ [3].

V. SIMULATION

There is no clear trend in H_{entry} vs. layer thickness. This suggests that the superconductor-superconductor (SS) boundary is providing effective shielding up to $H_{\text{sh}|\text{ Nb}}$, while the superconductor-vacuum (SV) bound-

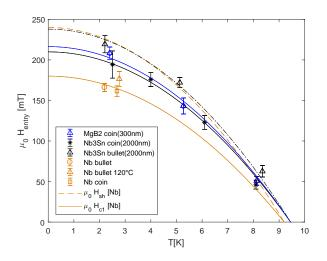


FIG. 2. H_{entry} as a function of temperature.

ary is not providing shielding above its lower critical field H_{c1} . Note that realistic surfaces contain defects. A possible explanation why the SS but not the SV boundary provides shielding above H_{c1} could be that the proximity effect recovers the order parameter ψ in the vicinity of defects at the SS boundary.

In the following we present a simplified simulation model to strengthen support for this hypothesis. It has to be noted that this model cannot serve as a quantitative description of the experimental results, due to several simplifications as outlined in the following. In the interests of simple calculations, we assume that the defects are approximately the same size, and are very frequent, such that they can be approximated in a 1D model. The systems of interest are SN and SNS systems comprised of a semi-infinite superconducting slab for x < 0, a normal conducting plane with finite thickness for 0 < x < d and for the SNS case, another superconducting slab for x > d, see Fig. 3 (Cartoon on top). Such systems are well studied from the point of view of Josephson junctions. Here the same methods as described in [15] are applied. This treatment uses the non-dimensional Ginzburg-Landau functionals for each domain and minimizes the sum of the functionals with respect to the normalized order parameter ψ and the normalized vector potential **A**. In the superconducting region the dimensionless Ginzburg-Landau equations are (see e.g. [15]):

$$\left(\frac{i}{\kappa}\nabla + \mathbf{A}\right)^2 \psi - \psi + \left|\psi\right|^2 \psi = 0, \tag{5}$$

$$\left(\nabla \times \nabla \times \mathbf{A}\right) = \frac{-i}{2\kappa} \left(\psi^* \nabla \psi - \psi \nabla \psi^*\right) - \left|\psi\right|^2 \mathbf{A}, \quad (6)$$

where $\kappa = \frac{\lambda}{\xi}$ is the Ginzburg-Landau parameter. To

arrive at these equations, the normalizations

$$\widetilde{\psi} = \sqrt{\frac{|a|}{b}}\psi, \quad \widetilde{x} = \sqrt{\frac{\widetilde{m}bc^2}{4\pi|a|e^2\mu_s}}x = \frac{x}{\lambda\sqrt{\mu_s}} \quad (7)$$
$$\widetilde{\mathbf{A}} = \sqrt{\frac{2|a|c^2\widetilde{m}_s}{e^2}}\mathbf{A}, \qquad \qquad \widetilde{\mathbf{H}} = \sqrt{\frac{8\pi a^2}{b\mu_s}}\mathbf{H}$$

were applied (tilde indicates physical units). a and b are constants, e_s and m_s are twice the electron charge and mass respectively, c is the speed of light and μ_s is the permeability. The modified Ginzburg-Landau equations for the superconducting charge carriers within the normal conducting domain are [15]:

$$\left(\frac{i}{\kappa}\nabla + \mathbf{A}\right)^2 \psi + \alpha \psi = 0 \tag{8}$$

$$\left(\nabla \times \nabla \times \mathbf{A}\right) = \frac{-1}{m_n} \left(\frac{-i}{2\kappa} \left(\psi^* \nabla \psi - \psi \nabla \psi^*\right) - \left|\psi\right|^2 \mathbf{A}\right),\tag{9}$$

where $\alpha = \tilde{m}_{n}a_{n}/(\tilde{m}_{s} | a_{s} |)$. ψ is taken to be real, which can be done for our problem in one dimension without loss of generalization and simplifies the calculations to a real second order ordinary differential equations boundary value problem, since it results in

$$\psi^* \nabla \psi - \psi \nabla \psi^* = 0.$$

The SNS case was examined for identical superconductors only. This was done so as to avoid an issue with Eq. 8 and Eq. 9, where the parameters used would be dependent on which superconductor the superconducting charge carriers originated from. Without this assumption, the equations would have to be reformulated to also include the effects of superconducting charge carriers with different normalizations mixing.

The superheating field was taken to be the largest field for which a Meissner state solution could be found. To evaluate this, a magnetic field is applied at the outer surface of the N-layer. This assumes that a vortex has penetrated the SV boundary and reflects the hypothesis that only the SS but not the SV boundary is providing shielding above H_{c1} . With just one type of superconductor, ψ and **A** are continuous and differentiable at the interfaces. The systems were solved explicitly. For each domain two of the four continuity conditions were forced to be the value on the boundary of the other domain, and the other conditions were allowed to vary. Then, the solutions were iterated until they converged within a tolerance. Using thicknesses of 1000 and 1500 nm [21] for the outer and inner superconductor respectively, $H_{\rm sh}$ was obtained for the SN and SNS systems, see Fig. 3. The red line shows the depression of $H_{\rm sh}$ as a function of normal conducting layer thickness d. Mass, charge and permeability were taken to be the same between the normal conducting layer and the superconducting layer.

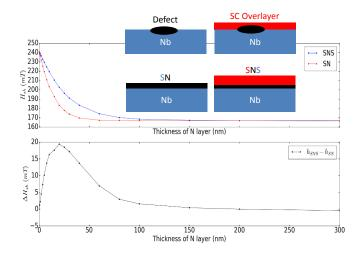


FIG. 3. On the top it is shown that for small thicknesses of normal conducting layers, an SNS system should have a higher superheating field than an SN system. For large thicknesses of normal conducting layers, there is only a depression, as there are essentially just 2 independent SN systems, as Cooper pairs do not travel across the normal conducting layer. The reason for the depressed superheating field for large N is the local depression at the interface from the normal conducting layer, as opposed to a vacuum/insulator layer. On the bottom is $\Delta H = H_{\rm SNS} - H_{\rm SN}$, as a function of the thickness of the N layer.

This corresponds to Cooper pairs in a normal conducting plane of Nb on top of superconducting Nb. The blue line shows two bulk S layers (the same superconductor with κ =1.04 for clean Nb [17]), separated by a thin N layer. In both cases, there is no change for thick N layers, which is intuitively expected, as Cooper pairs will only penetrate a distance on the order of the coherence length ξ into the N layer, so beyond that, the bulk SCs are independent.

For large d and $d \to 0$, there are no substantial differences found between SN and SNS systems. This can be intuited from an assumption that Cooper pairs penetrate a distance $\approx \xi$ into the normal layer. Then, for a thick layer $(d >> \xi)$, there should be no difference, as the SNS system effectively becomes an SN system. For a thin layer $(d \to 0)$ there should also be no difference, as both the SN and SNS systems are reduced to a bulk superconductor with no N-layer. For intermediate layers $(d \approx \xi)$, the density of the penetrating Cooper pairs in the N-layer will be greater, resulting in increased shielding.

VI. CONCLUSION

In [4] it was theoretically shown that there is a second energy barrier at the SS interface of a layered superconductor. However, no reasoning was given under what circumstances this boundary would provide shielding above $H_{c1|substrate}$ and whether this boundary is more stable than the SV boundary. The experimental results and the simulation presented here suggest that the proximity effect can recover the stability of ψ near defects and therefore increase H_{entry} up to H_{sh} at the SS boundary. However the 1D simulation model is a rather crude approximation of a bi-layer superconductor with defects. A more realistic simulation will require higher dimensions [18].

In order to be useful to SRF applications a thin overlayer thickness $d < \lambda$ is needed to avoid strong dissipation from vortices within the relevant London layer of a few nm. The results with $d \gg \lambda$ are interesting in the sense that they provide insight in the physics of layered superconductors. Considering the hypothesis that the proximity recovers the stability of ψ near defects, layers with $d \approx \xi_{\text{layer}}$ could potentially be sufficient to increase H_{entry} . This is consistent with the increased H_{entry} reported here for a 120 °C baked sample and recently reported increased E_{acc} for SRF cavities treated with modified low temperature baking recipes [19]. Furthermore, the proposed hypothesis gives an alternative explanation for recently reported magnetometry measurements

- A. Gurevich. Enhancement of RF breakdown field of superconductors by multilayer coating. *Applied Physics Letters*, 88:012511 – 012511–3, 2006.
- [2] T. Kubo, Y. Iwashita, and T. Saeki. Radio-frequency electromagnetic field and vortex penetration in multilayered superconductors. *Applied Physics Letters*, 104(3):032603, 2014.
- [3] A. Romanenko, A. Grassellino, F. Barkov, A. Suter, Z. Salman, and T. Prokscha. Strong Meissner screening change in superconducting radio frequency cavities due to mild baking. *Appl. Phys. Lett.*, 104:072601, 2014.
- [4] T. Kubo. Multilayer coating for higher accelerating fields in superconducting radio-frequency cavities: a review of theoretical aspects. *Superconductor Science and Technol*ogy, 30(2):023001, 2016.
- [5] T. Kubo. Field limit and nano-scale surface topography of superconducting radio-frequency cavity made of extreme type ii superconductor. *Progress of Theoretical* and *Experimental Physics*, 2015(6):063G01, 2015.
- [6] M. Checchin. Physics of limiting phenomena in superconducting microwave resonators: Vortex dissipation, ultimate quench and quality factor degradation mechanisms. PhD thesis, Illinois Institute of Technology, 2016.
- [7] C.P. Bean and J.D. Livingston. Surface Barrier in Type-II Superconductors. *Phys. Rev. Lett.*, 12:14–16, 1965.
- [8] T. Junginger, S.H. Abidi, R. Astley, T. Buck, M. Dehn, S. Gheidi, R. Kiefl, P. Kolb, D. Storey, E. Thoeng, W. Wasserman, and R.E Laxdal. Field of first flux entry and pinning strength of superconductors for RF application measured with muon spin rotation. *arXiv:1705.05480*, 2017.
- [9] R. S. Hayano, Y. J. Uemura, J. Imazato, N. Nishida, T. Yamazaki, and R. Kubo. Zero- and low-field spin relaxation studied by positive muons. *Phys. Rev. B*, 20(3):850, 1979.
- [10] S. Posen and D.L. Hall. Nb3Sn superconducting radiofrequency cavities: fabrication, results, properties,

on MgB₂ on Nb ellipsoidal samples [20] if pinning is also taken into account. As shown in [8] pinning is not negligible for this geometry if the samples are not annealed.

Further simulations with smaller superconducting layers in higher dimensions and further H_{entry} measurements with different layer thicknesses are necessary to further test the proposed hypothesis.

VII. ACKNOWLEDGMENT

This research was supported by a Marie Curie International Outgoing Fellowship within the EU Seventh Framework Programme for Research and Technological Development (2007-2013). The authors would like to thank T. Tan, M. Wolak, W.Withanage, X. Xi, D. Hall, S. Posen and M. Liepe for providing the samples used in this study. Thanks to B. Waraich, J. Keir, J. Wong and L. Lambert for producing the bullet samples and performing the heat treatments.

and prospects. *Superconductor Science and Technology*, 30(3):033004, 2017.

- [11] A.Kotcharov J.E.Jones X. X.Xi E.M.Lysczek J.M.Redwing S.Y.Xu Qi Li J.Lettieri D.G.Schlom W.Tian X.Q.Pan Z.K.Liu X.H.Zeng, A.V.Pogrebnyakov. In situ epitaxial MgB2 thin films for superconducting electronics. arXiv preprint cond-mat/0203563, 2002.
- [12] E.H.Helmut. Superconductors in realistic geometries: geometric edge barrier versus pinning. *Physica C: Super*conductivity, 332(1):99–107, 2000.
- [13] D.K. Finnemore, T.F. Stromberg, and C.A. Swenson. Superconducting properties of high-purity niobium. *Physi*cal Review, 149(1):231, 1966.
- [14] M.K. Transtrum, G. Catelani, and J.P. Sethna. Superheating field of superconductors within Ginzburg-Landau theory. *Phys. Rev. B*, 83(9), 2011.
- [15] S.J. Chapman, Q. Du, and M.D. Gunzburger. A Ginzburg-Landau type model of superconducting/normal junctions including Josephson junctions. *Eu*ropean Journal of Applied Mathematics, 6(02):97–114, 1995.
- [16] These layer thicknesses are used to allow a decay of the wave function to zero, so that the standard boundary conditions $d\psi/dx(x \mapsto \infty) = 0$ and $\operatorname{curl} \mathbf{A}(x \mapsto \infty) = H$ can be used in a finite domain with reasonable calculation time.
- [17] B. Wright Maxfield and W.L. McLean. Superconducting penetration depth of niobium. *Physical Review*, 139(5A):A1515, 1965.
- [18] Q. Du. Numerical approximations of the ginzburg– landau models for superconductivity. *Journal of mathematical physics*, 46(9):095109, 2005.
- [19] A. Grassellino, A. Romanenko, Y. Trenikhina, M. Checchin, M. Martinello, O.S. Melnychuk, S. Chandrasekaran, S. Sergatskov, D.A and Posen, A.C. Crawford, S. Aderhold, and D. Bice. Unprecedented quality factors at accelerating gradients up to 45 mv/m

in niobium superconducting resonators via low temperature nitrogen infusion. *arXiv preprint arXiv:1701.06077*, 2017.

[20] T. Tan, M.A. Wolak, X.X. Xi, T. Tajima, and L. Civale. Magnesium diboride coated bulk niobium: a new approach to higher acceleration gradient. *Scientific reports*, 6, 2016.

[21] These layer thicknesses are used to allow a decay of the wave function to zero, so that the standard boundary conditions $d\psi/dx(x \mapsto \infty) = 0$ and $\operatorname{curl} \mathbf{A}(x \mapsto \infty) = H$ can be used in a finite domain with reasonable calculation time.